

RESILIENCE AND PROF-ITABLE GROWTH IN CHALLENGING TIMES

The cross-industry trends toward electrification and digitization in 2021 enabled the electronics industry to move through the pandemic more successfully than some other manufacturing sectors. This is all the more remarkable because the past year was also characterized by supply shortages and impaired goods traffic.

The Cicor Group has demonstrated resilience in 2021 and continued to drive forward its announced organic and inorganic growth strategy, even in these challenging times. With the acquisition and integration of Axis Electronics Ltd. from Bedford, UK, the company has succeeded in taking an excellent first growth step. Thanks to the record-high order intake in 2021 and the high order backlog at the end of the year, Cicor is looking positively into the future, despite ongoing shortages of raw materials and components.

The letter to shareholders on pages 8-11 of the present annual report provides a detailed insight into the 2021 business year.

"For the first time in the history of the Cicor Group, a comprehensive sustainability reporting will be integrated in the annual report 2021."

CICOR – YOUR TECHNOLOGY PARTNER

The Cicor Group is a globally active provider of full-cycle electronic solutions from research and development to manufacturing and supply chain management. Cicor's approximately 2,200 employees at eleven locations in Europe and Asia are serving leaders from the medical, industrial and aerospace & defence industries. Cicor creates value to its customers through the combination of customer-specific development solutions, high-tech components, as well as electronic device manufacturing.

The shares of Cicor Technologies Ltd. are traded at the SIX Swiss Exchange (CICN).

Contact:

Cicor Management AG Gebenloostrasse 15 9552 Bronschhofen Switzerland info@cicor.com www.cicor.com

KEY FIGURES

in CHF 1 000 unless otherwise specified	2018	in %	2019	in %	2020	in %	2021	in %
Net sales	248 115	100.0	253 909	100.0	214 891	100.0	239 044	100.0
Change compared to previous year (%)	14.5		2.3		-15.4		11.2	
EBITDA	24 630	9.9	24 781	9.8	19 362	9.0	23 122	9.7
Change compared to previous year (%)	28.0		0.6		-21.9		19.4	
Operating profit (EBIT) before amortization goodwill and intangibles out of business combinations ¹⁾	15 234	6.1	14 901	5.9	8 851	4.1	12 963	5.4
Amortization on goodwill and intangibles out of business combinations	_	0.0	_	0.0	_	0.0	-759	-0.3
Operating profit (EBIT)	15 234	6.1	14 901	5.9	8 851	4.1	12 204	5.1
Earnings before taxes (EBT)	13 043	5.3	11 861	4.7	6 396	3.0	10 210	4.3
Income taxes	-3 403	-1.4	-3 447	-1.4	-2 224	-1.1	-2 728	-1.1
Net profit	9 640	3.9	8 414	3.3	4 172	1.9	7 482	3.1
Earnings per share (in CHF)	3.32		2.90		1.44		2.57	
Number of employees (FTEs at end of period)	2 029		2 036		1 901		2 181	

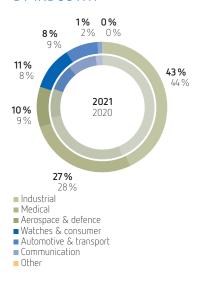
Segment results	2018	in %	2019	in %	2020	in %	2021	in %
AMS Division								
– Net sales	62 977 1	00.0	61 344	100.0	52 521	100.0	58 678	100.0
– EBITDA	12 036	19.1	10 362	16.9	7 352	14.0	10 263	17.5
ES Division		_						
– Net sales	185 176 1	00.0	192 708	100.0	163 055	100.0	181 203	100.0
– EBITDA	14 868	8.0	15 681	8.1	13 621	8.4	15 780	8.7

¹⁾ Operating profit (EBIT) before amortization goodwill and intangibles out of business combination: operating profit (EBIT) adjusted by depreciation on acquired goodwill (TCHF 420) and acquired intangible assets (TCHF 339)

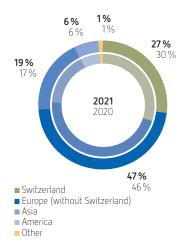
2021/2020

NET SALES

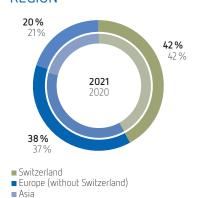
BY INDUSTRY



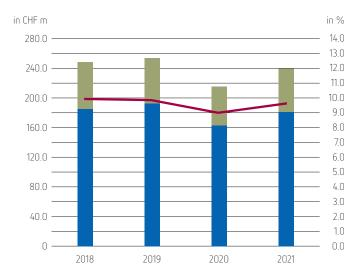
BY EXPORT REGION



BY PRODUCTION REGION



NET SALES BY DIVISION AND EBITDA MARGIN



- Net sales AMS Net sales ES EBITDA margin

in CHF 1 000 unless otherwise specified	31.12.2018	in %	31.12.2019	in %	31.12.2020	in %	31.12.2021	in %
Non-current assets	56 924	29.3	59 202	32.0	52 710	29.0	121 258	37.7
Current assets	137 282	70.7	125 744	68.0	129 340	71.0	200 631	62.3
Total assets	194 206	100.0	184 946	100.0	182 050	100.0	321 889	100.0
Equity	75 137	38.7	78 805	42.6	76 334	41.9	88 887	27.6
Financial liabilities	57 823	29.8	50 347	27.2	56 752	31.2	129 856	40.4
Cash and cash equivalents	29 843	15.4	33 660	18.2	43 135	23.7	68 797	21.4
Net debt ¹⁾	27 980	14.4	16 687	9.0	13 617	7.5	61 059	19.0
Gearing ratio (net debt in % of equity)	37.2		21.2		17.8		68.7	
Inventories –	59 213	30.5	50 632	27.4	49 875	27.4	80 109	24.9
Trade receivables	41 994	21.6	36 444	19.7	30 679	16.9	44 080	13.7
Trade payables	-32 365	-16.7	-28 065	-15.1	-22 556	-12.5	-39 691	-12.3
Net working capital	68 842	35.4	59 011	32.0	57 998	31.8	84 498	26.4
in % of sales	27.7		23.2		27.0		35.3	
Addition tangible assets	18 831		13 964		5 072		8 623	
in % of sales	7.6		5.5		2.4		3.6	

¹⁾ Net debt: financial liabilities less cash and cash equivalents

MANAGEMENT REPORT

The Cicor Group	
_etter to the shareholders	
Cicor Technologies Ltd. share	1
Agenda, communication	1:

SUSTAINABILITY REPORT 15

Sustainability strategy management	16
Maximizing economic potential	18
Minimizing environmental impact	20
Incentivizing employees and productivity	23
Creating value beyond the business	26
About this report	28
GRI Content Index	29

CORPORATE GOVERNANCE 33

Group structure and shareholders	34
Capital structure	34
Board of Directors	36
Group Management	38
Compensation, shareholdings and loans	39
Shareholders' rights	39
Changes of control and measures	40
Auditors	40
Blackout periods for trading	41
Information policy	41

REMUNERATION REPORT 43

Introduction	44
Remuneration system	44
Approval process	46
Remuneration during the year under review	47
Remuneration during the previous year	49
Payments to related parties	50
Loans	50
Report of the statutory auditor	51

FINANCIAL REPORT

53

CICOR GROUP


CONSOLIDATED FINANCIAL STATEMENTS	54
Consolidated balance sheet Consolidated income statement Consolidated cash flow statement Consolidated statement of changes in equity	54 55 56 57
NOTES 1-28	58
Report of the statutory auditor	82
CICORTECHNOLOGIES LTD.	
FINANCIAL STATEMENTS	86
Balance sheet Income statement	86 87
NOTES 1-4	88
Report of the statutory auditor	92



MANAGEMENT REPORT

The Cicor Group	
Letter to the shareholders	
Cicor Technologies Ltd. shares	1
Agenda, communication	1

PRODUCTS AND **SERVICES**









■ PRINTED CIRCUIT BOARDS

The Cicor site in Boudry (Switzerland) is a PCB manufacturer specialized in sophisticated applications and highly miniaturized circuits. The site develops and produces high-quality rigid, rigid-flexible and flexible PCBs, focusing on high- and ultrahigh-density interconnects.

■ SUBSTRATES AND HYBRID CIRCUITS

With its sites in Radeberg (Germany), Ulm (Germany) and Wangs (Switzerland), Cicor is a leading manufacturer of high-quality thinand thick-film substrates and hybrid circuits. Thick-film technology is a sophisticated technology for the production of circuit boards that has been used for decades. Thin-film technology is used where the highest levels on miniaturization, high-frequency properties and biocompatibility are required.

■ PRINTED ELECTRONICS

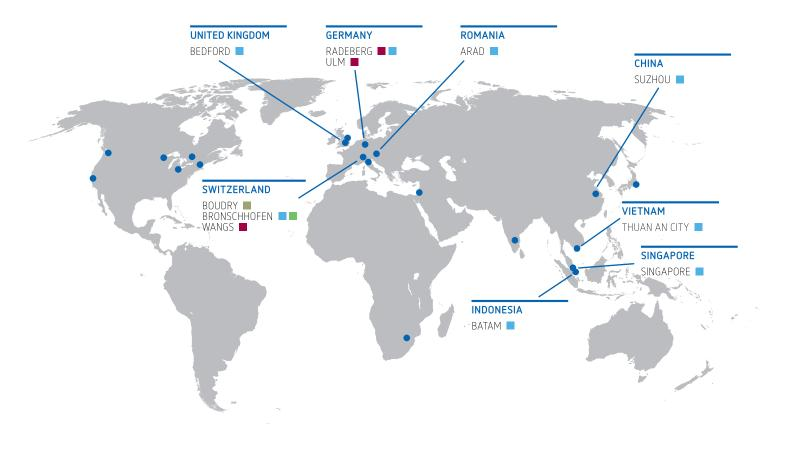
The Cicor site in Bronschhofen (Switzerland) offers printed electronics with a unique printing technology which enables a wide range of conductive, non-conductive and biocompatible materials to be printed on a large number of substrate materials and shapes. In addition, new opportunities exist for interconnect technologies that lead to performance improvements and cost optimization.

■ ELECTRONIC MANUFACTURING SERVICES

The production sites in Bronschhofen (Switzerland), Arad (Romania), Radeberg (Germany), Bedford (United Kingdom), Singapore (Singapore), Suzhou (China), Batam (Indonesia) and Thuan An City (Vietnam) are service providers in hardware and software development, as well as manufacturing of electronic components, devices and systems. With a wide range of production options in printed circuit board assembly, microelectronic assembly in box building and system assembly, control cabinet construction as well as cable assembly, tool design and fabrication and plastic injection molding, Cicor offers outsourcing solutions from the idea to the finished product.

CICOR SALES OFFICES AND REPRESENTATIVES

The keys to success for Cicor are its global positioning and proximity to its customers. Through sales offices and representatives in the target markets, Cicor ensures a consistently high level of service quality throughout the entire product life cycle.



• Cicor sales offices and representatives

Operating sites

- Substrates and hybrid circuits
- Printed circuit boards
- Electronic manufacturing services (EMS)
- Printed electronics

"The keys to success for Cicor are its global positioning and proximity to its customers."

DEAR SHAREHOLDERS

For the Cicor Group, the year 2021 was characterized by important milestones: The change in shareholders and the Board of Directors, as well as the shift towards accelerated growth with strengthened profitability, have already led to an initial result with the acquisition of Axis Electronics Ltd. at the end of November 2021. Despite massive headwinds from the COVID-19 pandemic and material bottlenecks, the operating business returned to growth already in the first half of the year, and the pace picked up even further in the course of the year. In the process, the operating margin recovered to a level already approaching the pre-crisis level. Order intake at an all-time high was the result not only of longer-term customer ordering behavior but also of the bulging new project pipeline. With this tailwind and the integration of Axis Electronics Ltd., Cicor has started strongly into 2022.



Cicor Group sales recovered in 2021 despite the ongoing COVID-19 pandemic and further increasing supply shortages of electronic components, growing by 11.2 percent year-on-year to CHF 239.0 million (2020: CHF 214.9 million). In local currencies, sales growth amounted to 11.5 percent. Order intake reached an all-time high of CHF 286.6 million (2020: CHF 216.0 million) and exceeded the previous year by 32.7%, resulting in a book-to-bill ratio of 1.20.

The operating margin at EBITDA level reached 9.7 % (2020: 9.0 %), almost at the pre-crisis level (2019: 9.8 %). The EBITDA generated thus amounted to CHF 23.1 million, 19.4% above the previous year's figure of CHF 19.4 million. Depreciation and amortization of non-current assets decreased slightly, which contributed to the 46.5% increase in EBIT before acquisition-related amortization of intangible assets presented for the first time in this annual report to CHF13.0 million (2020: CHF 8.9 million), corresponding to a margin of 5.4% (2020: 4.1%). Due to an improved financial result as well as the reduced tax rate, the Cicor Group achieved a 79.3 % year-onyear increase in net income to CHF 7.5 million (2020: CHF 4.2 million), corresponding to 3.1% of sales.

The acceleration of sales growth at the end of the year and the significant increase in inventories to ensure delivery capability led to a free cash flow from operating activities — thus before the purchase price payment for Axis Electronics Ltd. – of CHF 1.2 million (2020: CHF7.2 million). Taking into account the purchase price payment for Axis, free cash flow resulted in negative CHF 43.8 million.

"The integration of Axis will increase Cicor's EBITDA margin by more than one percentage point."

ACQUISITION OF AXIS ELECTRONICS STRENGTHENS CICOR GROUP

As of 30 November 2021, Cicor Technologies Ltd. acquired all shares in Axis Electronics Ltd. domiciled in Bedford, UK. Axis Electronics is a high-growth and sustainably highly profitable provider of EMS services in particular for leading aerospace and defence manufacturers in the UK. For the financial year ending 31 March 2022, sales of approximately CHF 36 million and an EBITDA margin of more than 22 % are expected. The integration of Axis will therefore increase Cicor Group's profitability at EBITDA level by more than 1 percentage point.

With the acquisition of Axis Electronics, the Cicor Group significantly strengthens its presence in the European aerospace and defence electronics manufacturing market, already reaching a top five position. This, together with Cicor's entry into the UK market for EMS services, lays a solid foundation for further profitable growth of Axis Electronics as an ES Division company. The Cicor Group has thus taken a step further in its strategic goal of becoming one of the leading European electronics manufacturers in the strategic target markets of medical technology, industrial electronics, and aerospace and defence.

AMS DIVISION ACHIEVES PROFITABILITY ABOVE PRE-CRISIS LEVEL

The Advanced Microelectronics and Substrates (AMS) Division recovered significantly from the pandemic-related decline in demand in 2020, with sales increasing by 11.7% to CHF 58.7 million (2020: CHF 52.5 million). Even stronger growth was prevented by the fact that certain target markets, such as civil aviation, only began to recover in the course of the year.

With an EBITDA margin of 17.5 %, not only was the previous year's result of 14.0 % significantly exceeded, the margin also exceeded the pre-crisis level. This was due to the continued excellent performance of the thin-film activities in Ulm, Germany, and Wangs, Switzerland, as well as significant improvements in the operational excellence of the printed circuit board production in Boudry, Switzerland. At CHF 10.3 million, the EBITDA generated was 39.6 % higher than the previous year's figure of CHF 7.4 million.

In the year under review, orders with a total volume of CHF 69.6 million were booked, 37.3 % more than in 2020 (CHF 50.7 million). The book-to-bill ratio thus reached a value of 1.19. The order backlog therefore increased significantly, enabling the AMS Division to start the year 2022 with strong momentum.

ES DIVISION STRATEGICALLY STRENGTHEN-ED AND WITH RECORD ORDER BACKLOG

The Electronic Solutions (ES) Division also recovered in the year under review from the pandemic-related decline in business in 2020, despite the fierce headwinds of supply restrictions on semiconductor parts and other components, interrupted transport routes, and a plant closure in Vietnam lasting several months, which was ordered by the authorities as part of a general lockdown due to the spread of the SARS-CoV-2 virus. The division's sales reached CHF 181.2 million in the year under review, an increase of 11.1 % compared to the previous year's figure of CHF 163.1 million. The result of the ES Division includes the contribution of the newly acquired Axis Electronics Ltd. for the month of December 2021.

The division's operating result at EBITDA level reached CHF 15.8 million in the year under review, 15.9 % above the previous year's figure of CHF 13.6 million. At 8.7 % of sales, profitability did not only exceed the level of 2020 at 8.4 %, it also market a continuation of the trend to higher operating margins seen since 2016, with the units in Europe and Asia contributing equally.

A highlight was the record order intake of CHF 217.9 million, the result of longer-term orders from customers and an extremely strong pipeline of new business. This exceeded the previous year's figure of CHF 166.4 million by 30.9 % and resulted in a book-to-bill ratio of 1.20. The order backlog thus exceeded the division's annual sales for the first time.

CICOR ADAPTS DIVISIONAL STRUCTURE TO BUSINESS MODEL

Cicor's divisional structure was last adjusted in 2014 by reducing from four to two divisions. In 2016, Cicor abolished the divisional management level in order to strengthen cooperation within the Group, increase speed and flexibility, and reduce fixed costs. The related targets were achieved.

"One Equity Partners (OEP) intends to support Cicor becoming a leading European high-tech electronics service provider."

Since the acquisition of RHe Microsystems (RHe) in Radeberg, Germany, the business with thick-film manufactured circuits has been significantly reduced due to technological change, although these still represent an essential preliminary product for the electronic assemblies produced in Radeberg. Today, RHe is predominantly a provider of manufacturing services for sophisticated electronic assemblies in the microelectronics sector, which is why it makes sense to reorganize RHe.

As of 1 January 2022, Cicor has therefore changed the divisional structure: Instead of the previous divisions Advanced Microelectronics and Substrates (AMS) and Electronic Solutions (ES), the Cicor Group now reports the divisions Advanced Substrates (AS) and Electronic Manufacturing Services (EMS). The EMS Division's share of total Cicor Group sales is expected to increase to $80-85\,\%$ in 2022 as a result of the organizational adjustment and the integration of Axis Electronics Ltd.

SIGNIFICANT BALANCE SHEET EXPANSION WITH STRENGTHENED FINANCIAL **FLEXIBILITY**

At the end of the year under review, Cicor Group's total assets amounted to CHF 321.9 million, which was significantly higher than at the end of the previous year (31.12.2020: CHF 182.1 million). This was mainly due to the growth-related increase in net working capital, which was necessary to ensure the ability to deliver, and the integration of Axis Electronics Ltd. At the same time, available liquidity increased to CHF 68.8 million (31.12.2020: CHF 43.1 million).

On 18 June 2021, Cicor signed a credit agreement for a new revolving credit facility of CHF 80 million as well as for an additional optional acquisition credit line of CHF75 million. Thus, the previous syndicated loan of CHF75 million was repaid and increased at an early stage at attractive conditions. Cicor's net debt increased to CHF 61.1 million as of 31 December 2021, 2.6 times EBITDA (31.12.2020: 0.7 times EBITDA), which is still considered solid by the Board of Directors and the Management.

Cicor Group's equity increased significantly to CHF 88.9 million at the end of the reporting year (31.12.2020: CHF 76.3 million). The equity ratio, however, fell to 27.6 percent from 41.9 percent at the end of the previous year due to the higher balance sheet total.

On 22 December 2021, Cicor announced the details of the planned issuance of a mandatory convertible bond in an amount of up to CHF 60 million, fully quaranteed by the anchor shareholder One Equity Partners (OEP). For this purpose, the shareholders of Cicor Technologies Ltd. had approved the creation of conditional capital at an Extraordinary General Meeting on 16 December 2021. On 14 January 2022, Cicor announced the successful closing with an initial issue volume of CHF 20 million. Further, Cicor has the option to re-open the issuance of the mandatory convertible notes up to a total issuance amount of CHF 60 million within the next twelve months, depending on the financing needs of the company. This will strengthen Cicor's balance sheet and significantly increase its flexibility to finance any further acquisitions.

WAIVER OF PROFIT DISTRIBUTION

The Board of Directors of Cicor Technologies Ltd. recommends to the Annual General Meeting 2022 to waive the payment of a dividend. This is intended to focus the company's resources on the implementation of the inorganic growth strategy, to reduce net debt and to strengthen the balance sheet.

CHANGES IN SHAREHOLDERS, BOARD OF DIRECTORS AND EXECUTIVE BOARD

The long-time anchor shareholder HEB Swiss Investment AG (HEB), Zurich, announced in March 2021 the sale of its stake of approximately 29.35 % in Cicor Technologies Ltd. in a commitment transaction to an investment company of OEP. The Board of Directors was informed in July 2021 that this transaction was completed after the regulatory requirements were met. OEP, as largest shareholder, intends to support Cicor becoming a leading European high-tech electronics service provider, for the benefit of all stakeholders.

The Annual General Meeting on 15 April 2021 elected Mr. Daniel Frutig as Chairman of the Board of Directors and Dr. Rüdiger Merz as a new member of the Board of Directors representing HEB. Robert Demuth, former CEO, member of the Board of Directors and Chairman of the Board of Directors since the death of Heinrich Essing, who had been closely associated with the company for many years, did not stand for re-election. Management and the Board of Directors thank Robert Demuth for his many years of service to the Cicor Group.

In an Extraordinary General Meeting on 16 July 2021, Ms. Norma Corio and Mr. Konstantin Ryzhkov were elected as members of the Board of Directors representing OEP. Dr. Rüdiger Merz resigned from the Board of Directors in connection with the sale of the share package of HEB. The company thanks Dr. Rüdiger Merz for his valuable contributions during the important transition period in 2021.

Furthermore, Cicor announced in June 2021 that the current CFO Patric Schoch will leave the Group at his own request at the end of June 2022 to take up a new challenge outside the company. The Board of Directors and the Executive Board would like to thank Patric Schoch for his many years of successful service to Cicor. His successor Peter Neumann (46) joined the company in November 2021 and assumed the position of CFO and member of the Executive Board as of 1 January 2022.

SUSTAINABLE CORPORATE DEVELOPMENT

With its business activities, the Cicor Group is contributing to a sustainable future in many ways. The company is making progress in sustainable development at all its sites.

 ${\rm CO}_2$ -saving programs and renewable energy initiatives on a site level paved the way for a greener future. For Cicor, social sustainability is just as important as environmental sustainability. Thus, the company not only fosters social responsibility towards its employees, but also towards partners in the supply chain. Because of the ongoing pandemic, in 2021, Cicor's primary focus was to keep its employees safe.

Cicor operates according to good governance and fair business practices. With its first-time sustainability report, Cicor is reporting comprehensively on minimizing its environmental impact, incentivizing its employees and productivity, and creating value beyond its business while implementing the standards of the Global Reporting Initiative (GRI).

SIGNIFICANT GROWTH EXPECTED FOR 2022

Cicor has full order books and is progressing well with the integration of Axis Electronics Ltd. We are therefore budgeting a significant growth despite the ongoing COVID 19 pandemic, the existing shortages and price increases in the supply of materials and an uncertain geopolitical situation. We currently refrain from providing a quantitative outlook due to the mentioned factors.

Cicor will continue to work on the implementation of its growth strategy, for which up to CHF 60 million of additional equity is available through the mandatory convertible bond. Cicor will continue to acquire in a disciplined manner those companies that operate in Cicor's core markets, are excellently managed and have good profitability. The intended acquisition of SMT Elektronik GmbH in Dresden, Germany, is expected to be another milestone in this regard, as there is significant synergy potential between SMT Elektronik and the nearby RHe Microsystems GmbH.

On behalf of the Board of Directors and the Executive Board of the Cicor Group, we would like to thank everyone who made their valuable contribution to the successes of the 2021 financial year: our employees for their great commitment, our customers for their loyalty and our shareholders and business partners for their trust.

Daniel Frutig
Chairman of the Board of Directors

Alexander Hagemann CEO

CICOR SHARES

NUMBER OF SHARES

Number of shares as at 31 December	2017	2018	2019	2020	2021
Share capital (in CHF)	29 020 920	29 020 920	29 020 920	29 020 920	30 695 420
Number of registered shares issued	2 902 092	2 902 092	2 902 092	2 902 092	3 069 542
Par value of registered shares (in CHF)	10.00	10.00	10.00	10.00	10.00
Of which treasury shares		3 000	5 500	116	116
Number of outstanding registered shares	2 902 092	2 899 092	2 896 592	2 901 976	3 069 426

KEY FIGURES PER SHARE

Key figures as at 31 December	2017	2018	2019	2020	2021
Profit/(loss) per share (in CHF)	2.29	3.32	2.90	1.44	2.57
Equity capital per share (in CHF)	23.67	25.90	27.21	26.30	28.96
Gross dividend (in CHF) ¹⁾	_	2 031 464	2 897 592	4 338 888	2 901 976

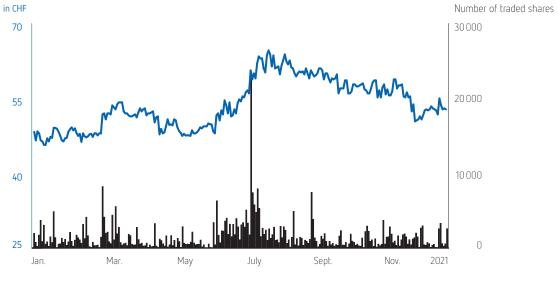
^{*} Distribution from capital contribution reserves

SHARE PRICE

Stock market price in CHF per share	2017	2018	2019	2020	2021
High	60.50	80.60	61.50	64.30	64.60
Low	27.60	35.40	37.20	28.25	45.60
Year-end	60.50	39.40	59.40	46.50	52.80
Average number of shares traded per day	4 675	4 111	2 481	2 150	1 463
Market capitalization at year-end (in CHF 1 000)	175 577	114 224	172 058	134 942	162 066

The registered shares of Cicor Technologies Ltd. are traded on the domestic segment on the SIX Swiss Exchange in Zurich. Securities symbol: CICN; sec. no.: 870 219; ISIN code: CH0008702190; Bloomberg: CICN SW; Reuters: CICN.S.

SHARE PRICE PERFORMANCE



Last price (in CHF)

─ Volume (number of traded shares)

CALENDAR AND CONTACTS

MAJOR SHAREHOLDERS

The following shareholders, known to Cicor Technologies Ltd. from its share register and from published disclosures of shareholdings in the "Swiss Official Gazette of Commerce" (SOGC), each held more than 3 % of the total outstanding shares as at 31 December 2021:

OEP 80 B.V.	27.75 %
Lock-up Group Axis Electronics Ltd. Management	5.46 %
LLB (Swiss) Investment AG	4.22 %
Escatec Holdings Ltd.	3.61%
FundPartner Solutions (Suisse) SA	3.09 %

OVERVIEW OF SHAREHOLDERS AS PER SHARE REGISTER AS AT 31 DECEMBER 2021

Shares entered in the register	2 358 676
Shareholders entered in the register	1 009
Shareholders with 1–1,000 shares	895
Shareholders with 1,001–10,000 shares	88
Shareholders with 10,001 and more shares	26

DIVIDEND POLICY

Cicor pursues a dividend policy that allows shareholders to participate in the company's success and at the same time strengthens the equity base for further growth. The Board of Directors proposes dividend payments in line with the business's long-term and sustainable development, taking into account investments to be made into growth and the further development of the Group.

AGENDA

General Assembly 2022: 12 April 2022 Half-Year Report 2022: 11 August 2022 Annual Report 2022: March 2023

COMMUNICATION

Cicor Technologies Ltd. follows an open and transparent information policy in the interests of its shareholders and the general public. In its periodic and ad hoc reporting, the company is committed to equal treatment in terms of timing and content of all shareholders and members of the public who take an interest in the company's business.

The Group informs its shareholders, the media, financial analysts and other interested parties through the following publications and communication instruments: annual report, half-year report, investor and media presentations and press releases. Price-sensitive events are published on an ad hoc basis. Additional information about Cicor Technologies Ltd. and its subsidiaries can be found on the Group's website at www.cicor.com.

The company can be contacted at any time at investor@cicor.com or media@cicor.com. Interested parties can also sign up to a mailing list on the website to receive all new press releases immediately.

Contact address

Cicor Technologies Ltd. c/o Cicor Management AG Gebenloostrasse 15 9552 Bronschhofen, Switzerland Phone +4171 91373 00 www.cicor.com investor@cicor.com



SUSTAINABILITY REPORT

1 SUSTAINABILITY STRATEGY MANAGEMENT	16
1.1 Responsibility and commitment	16
1.2 Material topics	17
1.3 Stakeholder management	18
2 MAXIMIZING ECONOMIC POTENTIAL	18
2.1 Economic performance	18
2.2 Customer Value creation	18
2.3 Product quality and compliance	19
2.4 Engineering	19
3 MINIMIZING ENVIRONMENTAL IMPACT	20
3.1 Energy and carbon management	20
3.2 Resource efficiency of production	21
3.3 Environmental management and compliance	21
4 INCENTIVIZING EMPLOYEES AND PRODUCTIVITY	22
4.1 Attractive and responsible employer	22
4.2 Employee development	23
4.3 Occupational health and safety	23
4.4 Diversity, equal opportunity and inclusion	25
5 CREATING VALUE BEYOND THE BUSINESS	25
5.1 Responsible supplier standards	25
5.2 Fair business practices	27
5.3 Local engagement	27
6 ABOUT THIS REPORT	28
7 GRI CONTENT INDEX	29

1 SUSTAINABILITY STRATEGY MANAGEMENT

1.1 RESPONSIBILITY AND COMMITMENT

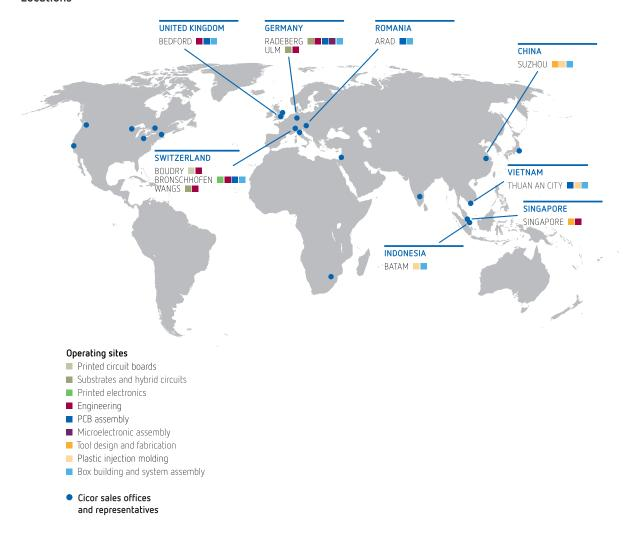
The Cicor Group is a globally active development and manufacturing partner providing innovative technology solutions for the electronics industry. Cicor offers highly complex printed circuit boards (PCB) and hybrid circuits, in addition to electronic manufacturing services (EMS) such as microelectronic assembly and plastic injection molding. With approximately 2,200 employees across eleven production sites, the Group supplies customized products and services — design to finished products — from one source.

Cicor knows that being a sustainable company is a priority for its customers. The Group recognizes that upholding strong Environmental, Social and Governance (ESG) values is paramount to its success, not only to be a responsible corporate citizen but because ESG management is a key partnership criterion for some of its cus-

tomers. The customers' perceptions of Cicor's ESG practices can impact their decision to place an order.

The guiding principles for thought and action at Cicor are meeting customer expectations, ongoing improvement and fulfilling relevant legal requirements at all times. Thus, Cicor's corporate policy incorporates all three of these commitments. Fulfilling this aim requires consistent, high-quality services that use minimal resources and uphold first-rate occupational safety. Therefore, Cicor's quality policy, environmental policy, and health and safety policy are equal components of the corporate policy. Its performance on these priorities is how the Group measures its success in meeting its corporate policy.

Locations



Cicor also expects its suppliers to mirror its commitment by executing business operations that preserve the environment, contribute to social well-being of the communities in which they are present and demonstrate accountability and transparency in sustainability performance. Furthermore, the Group seeks partnerships with suppliers dedicated to constantly improving their sustainability programs, and who share Cicor's goal of zero harm. The health and safety of the public should be safequarded at all times, while any adverse effects to the communities, environment and natural resources must be continually minimized. To this end, suppliers must adhere to appropriate environmental permits and reporting, pollution prevention and waste reduction, hazardous substance management, wastewater and solid waste controls and processes, air emissions controls and procedures, and all applicable laws and regulations regarding materials restrictions. With this shared commitment, suppliers assist Cicor in achieving its sustainable supply chain objectives by continuously delivering price-competitive and environmentally sound goods and services.

Mission statement

As an internationally active company with a strong brand, Cicor generates steadily growing value for its customers, shareholders and employees while offering innovative products and services for various technologically demanding applications within the electronics industry. Cicor uses the vast expertise within the company and cooperation between different divisions to keep developing new technologies. The Group strives to be an attractive employer that encourages an open and honest corporate culture.

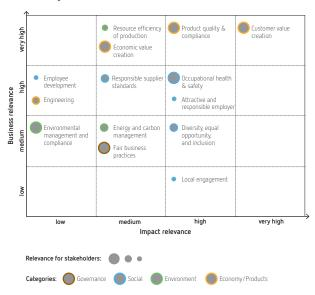
Core values

- Intense collaboration and use of synergies;
- Passionate and firm commitment to customers;
- Meticulous, fast and disciplined execution;
- Resolute in obtaining continuous improvement;
- Persistent drive to succeed.

1.2 MATERIAL TOPICS

This report has been drafted to fulfill the standards of the Global Reporting Initiative (GRI). As a basis for this sustainability report, a materiality analysis was carried out in 2021. This process started with an analysis that evaluated a wide range of internal (documents, quidelines, directives) and external (sustainability standards, industry information, peer analysis) sources. Material topics were those identified by Cicor as important from an internal company perspective and/or from the perspective of external stakeholders, and/or have a significant economic, environmental or social impact. The topics were determined and evaluated in a workshop with Cicor's management (GRI 102-46). The materiality matrix shows the results of this material topic analysis (GRI 102-47).

Materiality matrix



1.3 STAKEHOLDER MANAGEMENT

Establishing and maintaining good relationships with all stakeholders are essential for long-term business success. Cicor defines stakeholders as individuals or groups that have an economic relationship with the company and/or are affected by the company's actions. Within the divisions, stakeholders are identified and prioritized through management reviews, SWOT (strengths, weaknesses, opportunities and threats) analysis or specific stakeholder analysis as part of the certification processes (GRI 102-42). The most important stakeholders include customers, employees, suppliers and shareholders (GRI 102-40). Cicor regularly exchanges information with all stakeholders to understand the individual needs of each stakeholder group and identify new developments and market requirements in a timely manner. Depending on the group, this contact takes place in different ways and at different levels, with day-to-day communication as the paramount interaction — that is, regular contact with customers and suppliers, and personal discussions with employees to assess satisfaction and well-being. The goal of these interactions is to bring business-relevant issues to light (GRI 102-43, GRI 102-44).

2 MAXIMIZING ECO-NOMIC POTENTIAL

2.1 ECONOMIC PERFORMANCE

The Cicor Group understands that prolonged planning is only possible when the company is financially stable in the short, medium and long term. It knows that a strong financial position creates flexibility for strategic decisions. This is accomplished by providing customers with high-value materials that enable Cicor to achieve good margins on manufactured products. Furthermore, the Group recognizes that efficiency in tooling management will lead to faster setup and production and that increasing productivity will strengthen the Group's capability to produce more with no capital investment.

Cicor implements a multilevel approach to manage its economic performance. In addition to constantly reviewing prices, the Group analyses Request for Quotes (RFQ) in relation to its business segment, technology and competitive environment. Cicor also ensures all managers are aware of assets and expenses when making managerial decisions, and share information with key managers in monthly meetings. Key Performance Indicators (KPIs) are in place to monitor the Group's economic performance including measuring sales performance and Earnings Before Interest and Taxes (EBIT). Cicor also compares its actual production output against planned output.

2.2 CUSTOMER VALUE CREATION

The Cicor Group is a service provider, and as such, creating value for its customers is a prerequisite for establishing and maintaining long-term partnerships. Customer acquisition is a crucial component of Cicor's business plan – the company works hard to win customers and projects in the medicine, industrial, aerospace, and defense sectors, in both production and development phases. Long-term customer retention is then achieved through high production quality and close customer contact. Key elements in value creation for customers include having highly qualified employees, using high-quality materials with high availability at the best possible prices, and committing to technological leadership and continuous process optimization.

Currently, Cicor's reaction time is strongly affected by global issues regarding long lead times for raw materials and availability issues for electronic components. To maintain Cicor's position as a market leader, creating customer value by boosting customer satisfaction, improving customer experience, providing additional service benefits and eliminating wasteful processes are all important. Cicor will accomplish this by shortening delivery times, developing a superior supply chain and pursuing competitive costs for materials.

Cicor implements growth targets to measure and expand on its value creation for customers. To develop close relationships with its customers, the company ensures customers are listened to and their needs are clarified. The Group emphasizes delivery of goods and services at the agreed level of quality, quantity and timing, while seeking and responding accordingly to ongoing customer feedback.

Cicor maintains regular alignment with customer requirements throughout the organization by ensuring customer consulting, supplier management and operational excellence. For example, at our production site in Arad, each customer has a team in place consisting of key account manager, project manager, sourcing team, procurement and new product introduction (NPI) engineer. Materials are managed through an enterprise resource planning (ERP) system, and Cicor's production capabilities are carefully scheduled. In Ulm, an after-sales team and an export control expert have been installed to help customers with questions they may have regarding export. The site also started a fast prototyping project and executed a training program for the sales team to increase their understanding of foreign cultures which included an English course.

Cicor's services were maintained without interruption despite the raw materials shortages and supply chain problems presented by the global COVID-19 pandemic. Together with the customers and suppliers, Cicor took coordinated actions to deal with these new circumstances. In Batam, after receiving a project transfer from Singapore in 2020, raw material constraints were overcome by capitalizing on economies of scale in material purchases across the whole supply chain. Seeking to purchase an increased volume of resin enabled early bargaining, helping to fulfill the customer product request in the shortest time possible.

Cicor endeavors to solve its customers' challenges by helping the customer address issues they cannot resolve themselves or by finding more affordable solutions than the customer can access on its own. The Group increases customer satisfaction by improving efficiency, reducing costs and upgrading quality, while respecting the relevant standards and laws and ensuring compliance with regulations and rules.

Cicor pushes for stronger customer relationships with better communication and continuous technology exchanges. This can lead to a greater understanding of customer needs and allow for more foresight and flexibility. Additionally, the Group is striving to reach its full potential by improving its business selection and introducing a design-to-manufacture approach. Cicor uses customer input for its innovation and development planning, with a portion of its innovation initiatives focused on novel processes and newly available materials. In the reporting year in Boudry, quality has increased and the number of customer complaints has reduced by 20 %.

Progress on Cicor's customer goals is monitored through KPIs, including on-time delivery (OTD), customer complaints, revenue increment tracking, first pass yield and quality reporting, response time, technical competence, product quality and lead time, as well as an annual customer survey. Cicor also takes recommendations from customer audits to improve the company and its services.

2.3 PRODUCT QUALITY AND COMPLIANCE

Poor product quality not only harms the customer's reputation, it also damages Cicor's. Therefore, delivering high-quality products is a non-negotiable aspect of Cicor's competitiveness. Providing superior performance that meets its customers' expectations is crucial. The Group seeks to perpetually expand its know-how and technological capabilities and develop innovative applications with improved performance from new materials. The Group believes that quality is achieved by processes rather than inspections, and thus has implemented safe working practices as a way to maintain and improve quality control.

Cicor's customers trust the company to comply with their requirements and specifications, while ensuring that products are produced in adherence to all relevant laws and regulations. In particular, since Cicor is delivering to the aerospace, defence and medical markets, quality is an extremely high priority.

ISO 9001, 14001 and 45001 certifications also reassure customers that Cicor has a well-managed system to ensure high product quality. As part of the certified quality system, all responsibilities are defined and employees must qualify on the required skills, including retraining within a defined time interval. All Cicor's processes are documented in detail and their observance is regularly audited.

The Group has clearly defined work instructions and processes to comply with specifications, as well as an extensive quality management and approval process in the production phase. Cicor's Integrated Management System provides process descriptions, behaviors and RACI (Responsible, Accountable, Consulted and Informed). Policies and processes for the handling of chemicals and hazardous substances according to the European Union REACH (Registration, Evaluation, Authorization and Restriction of Chemicals) and RoHS (Restriction of Hazardous Substances in Electrical and Electronic Equipment) directive, conflict minerals and other regulated substances are also implemented.

Materials are purchased from authorized sources with quality guarantees. The Group fosters a strong network of material suppliers to maintain its place at the cutting edge of the latest technical trends.

The Group verifies that its product quality and compliance are managed effectively with a series of KPIs, including defect rates, such as parts per million (ppm), number of complaints, and its non-quality cost. For some product certifications there are periodic third-party audits. Moreover, suppliers are rated by key customers using a scorecard that covers all relevant business parameters, such as pricing, OTD, technical support and innovation.

Cicor holds monthly management meetings, during which KPI achievement within the ISO 9001/13485 certifications and customer audits is assessed

2.4 ENGINEERING

Engineering is fundamental to the Cicor Group. More than 150 welltrained engineers with interdisciplinary competencies work on customer projects, making the engineering department a unique selling point of the company. In many cases, engineering is the primary entry point for Cicor's customers. Cicor's engineers support the Group's customers in the areas of hardware and software engineering, printed circuit board (PCB) layout and component selection, test engineering, tool design, printed electronics, and process and quality management throughout the entire product life cycle.

Usage of green technology or energy-efficiency is largely based on the product design, which is carried out exclusively by Cicor's customers. However, Cicor's manufacturing approach with customers enables the company to positively influence the manufacturability of the products and their production efficiency. Cicor chooses technologies and production methods that use fewer valuable resources, reducing material consumption and minimizing waste, such as the miniaturization of circuits or consolidating the type of chemicals used in production, using one rather than multiple types of coating material. In addition to decreasing the use of these materials, the Group also reduces dross and reprocessing cost. The implementation of requirements such as energy efficiency and green technologies is verified at the customer project level.

The Group has interdisciplinary teams driving the implementation of new technologies. Cicor constantly evaluates new process materials and methods with continuous improvement programs to reduce scrap rates, increase yield and first pass yield rate, and decrease the amount of wasted materials. As responsibilities and processes are defined during the development phase, the requirements and standards are identified by the customer and are largely their responsibility. However, in addition to this Cicor conducts profound verification of engineering requirements.

For innovation projects, Cicor undertakes milestone planning and monitoring. In the reporting year the engineering pipeline was well filled, and thus many products were developed and improved. Cicor has noted that its customers' requirements for energy efficiency are increasing, especially in connection with the Internet of Things (IoT) and connectivity.

3	MINIMIZING E	NVI-
	RONMENTAL	IMPACT

3.1 ENERGY AND CARBON MANAGEMENT

Reducing Cicor's greenhouse carbon emissions not only fulfills customer requirements but also affects the company's reputation within the industry. Increasing the company's energy efficiency and reducing energy consumption and CO_2 emissions also leads to a reduction in costs. As a high energy consumption company, the Group acknowledges its responsibility and obligations in this regard.

Cicor has a number of policies and measures in place that contribute to its goal of becoming a greener company. The Group establishes responsibilities, provides guidance for relevant departments in reviewing energy use, and formulates standards and norms for energy consumption. Among its initiatives, the Group is replacing outdated, low-efficiency equipment, investing in modern, high-efficiency production lines and maximizing the energy efficiency of buildings by regularly maintaining lighting, ventilation and cooling systems, and using natural light optimally. In addition, Cicor will build a solar farm on the roof of the site in Wangs (currently in the planning phase), which will allow the site to produce its own energy for the climatization of the clean room. Overall responsibility of energy and carbon management lies with the maintenance and production manager (site manager). The Group tracks its energy and carbon management through specific KPIs, including the consumption of electricity and energy (such as gas and oil) and CO₂ emission levels.

2020
32 570
27 023
9%
5 547
_
2320
_
3 227
12 606
476
476
12130
11413
717

- 1 Heating consumption of Bedford, UK is excluded.
- 2 Calculations in accordance with the WRI/WBCSD Greenhouse Gas Protocol guidelines. Scope 1: GHG emissions from combustibles. Scope 2: GHG emissions stemming from the production of electricity and district heating. Sources for emission factors: Defra &e IEA
- 3 Greenhouse gas emissions associated with the production of electricity were accounted for in accordance with the 'location-based approach' according to the Greenhouse Gas Protocol Scope 2 standard.

Across its sites, the Group is making progress. In 2021, in Singapore, Batam and Arad, it has replaced fluorescent lamps with LED lighting and areas of the factory that have limited use have been fitted with presence sensors. In Arad, Cicor is planning to implement a photovoltaic installation to generate electrical power. In Batam, energy consumption was also reduced by adding injection barrel insulation to eight injection molding machines in the clean room molding (CRM), while in Radeberg, CO₂ emissions were decreased by switching electricity contractors and reducing business travel. In Boudry, an energy- and CO₂-saving program with the Federal Agency for Energy and Economy (AEnEc) is in place. After the installation of a new industrial cooling system, energy consumption dropped by 25%. In addition, replacing a heat exchanger in the acid gas exhaust allowed for better control of acid gas emissions, and generated electricity savings of 1,393 MWh and CO₂ emission savings of 236 t in 2020. In order to manage greenhouse gas emissions effectively, the Bedford site began installing its own meters on all electrical and water supplies to accurately measure electricity and water consumption. This enables accurate calculations of greenhouse gas emissions and lays the basis for decision making on significant levers. The meters will be in place by April 2022.

3.2 RESOURCE EFFICIENCY OF PRODUCTION

Besides reducing Cicor's environmental impact, resource efficiency helps minimize production costs. Cicor manages its resource efficiency of production to ensure continuous improvement, with several performance initiatives in place. The Group implements new technologies, minimizes material consumption, lessens technological scrap, optimizes stocks and strictly controls the expiration dates of received materials and chemicals. Cicor advances the circular economy by selectively collecting waste for recovery or recycling, and also recycles the electronic parts of products for its customers under contractual agreement. The Group uses recycled raw materials for injection molding (excluding automotive and medical parts) and sells waste, including unused packaging materials and scrap metal. Cicor has further implemented processes for waste reduction in accordance with ISO 14001. The effective usage rate of raw materials is greater than 98 %, while molding yield is more than 99 %.

At the production site in Boudry, reduction of waste is a benchmark for the Lean pillar of its Excellence 2022 program. Leaders are briefed and trained to understand wastage and lead improvement groups to pass the knowledge through to all employees to pursue performance excellence. In addition, a wastewater treatment plant at the Boudry site samples and monitors liquid effluents to decrease pollution. The plant has reduced internal non-conformities and scraps by 20 % and has witnessed a positive impact on raw material consumption, processes, chemistries and energy. Productivity improvement, measured by operating income compared to working hours, has risen by over 8 %.

Most of Cicor's sites manage resource efficiency of production with a monthly review of designated KPIs including water consumption, reduction of waste, recycling, amount of scrap and productivity. Goals are continually evaluated with dedicated teams and action plans.

2020
479
286
128
6
152
193
75′229

3.3 ENVIRONMENTAL MANAGEMENT AND COMPLIANCE

The Cicor Group understands the importance of effective environmental management, not only to fulfill its vision of being a more environmentally friendly company but also to comply with local laws and regulations. As a high energy consuming company, with a significant proportion of electroplating and chemical processes, Cicorrecognizes its obligation to monitor and reduce its environmental impact. From a business perspective, management of Cicor's environmental footprint saves energy, differentiates the company from its competitors and reduces costs, in addition to enabling the Group to promote greener activity.

The Group works to limit its environmental impact in line with ISO 14001. All Cicor's sites are ISO 14001 certified, enabling the Group to control and improve its environmental impact and costs. Following the guidelines, Cicor identifies its environmental impacts and controls them through its operations, in addition to pinpointing any risks and emergency situations that could arise. Cicor has instilled a culture of establishing objectives and defining roles, responsibilities, resources and competencies, as well as authorities. The Group adheres to the certification in building and maintaining policies and in its communication. Moreover, the Group heeds the ISO 14001 criteria by acting in accordance with legal requirements, assessing results with audits and improvement programs where new objectives are specified. Cicor is currently considering setting up its energy management system following ISO 50001.

The Group wants to further its environmental management and compliance beyond the improvement initiatives in its facilities and practices in order to meet increasingly stringent environmental laws and regulations. Cicor's aim is to determine and fulfill all legal and other requirements regarding the environment where applicable. For this purpose, Cicor is began to cultivate a company culture of continual communication, training and awareness raising on this topic. In 2021, there were no known environmental violations.

Some production sites have a zero environmental accidents objective. The site in Boudry, for example, is adhering to the OPAM law (Ordonnance sur les accidents majeurs) and the federal program of energy monitoring and saving, in addition to submitting an official annual report to its local environment authorities. The site in Boudry employs a health and safety and environment engineer, and two full-time equivalents (FTEs) in its wastewater treatment facility.

Cicor uses KPIs to monitor its environmental management and compliance. KPIs include the number of sanctions from local authorities for environmental infractions, compliance rate with legal obligations and waste recovery fulfillment rate. Audits are executed and their results evaluated. Further monitoring is accomplished through inspections and test results from suppliers.

4 INCENTIVIZING EMPLOYEES AND PRODUCTIVITY

4.1 ATTRACTIVE AND RESPONSIBLE EMPLOYER

The Cicor Group places significant emphasis on creating value for its employees to maintain a talented workforce and attract new employees in times of growth. This increases the Group's competitiveness, both in the labor market and at site level, and reduces employee turnover.

Cicor recruits from diverse backgrounds to ensure a constant flow of new ideas, creativity and experience, striving to cultivate a competent workforce with the ability to innovate, respond to change and build on opportunities. The Group is consistently and continuously enhancing its employer brand.

At the heart of Cicor's workforce strategy is improving the capabilities and maximizing the potential of its employees. The Batam and Singapore sites, for example, assess the merits, expertise and skills of individuals, both in the hiring process and on an ongoing basis, to ensure the best available people are being recruited and developed appropriately. At the Arad site, strong procedures are in place for recruitment and staff evaluation, with a bonus scheme to motivate employees to work toward individual and company goals. In Boudry, the Excellence 2022 program complements fair rewards schemes and competitive remuneration packages, especially for manual workers, and continuously compares wages to the industry average to increase them where necessary. Finding the right people for open roles and allowing them to grow meaningfully within the organization has increased productivity and employee retention. Sites report that staff turnover in the Group's offices is low and falls below the industry average for manual workers.

Composition of Workforce			2021
	Male	Female	Diverse
Workforce by employment contract	928	1 272	1
Permanent	774	780	1
Temporary	154	492	
Workforce by employment type	928	1 272	1
Full-time	897	1199	1
Part-time	31	73	
Workforce by category	928	1 272	1
Operations	644	1 112	1
Engineering & development	168	27	
Marketing & sales	52	23	
Purchasing	14	42	
Finance & controlling	11	32	
Administration (HR, IT, etc.)	40	 36	

	2021
Workforce by gender	2 2 0 1
Male	928
Female	1272
Diverse	1
Workforce by age	2201
<30	762
30-50	1047
>50	392

Cicor is also continuously enhancing working conditions to remain competitive and retain qualified employees. For example, in 2021 the Radeberg site improved work time flexibility, work tools, work organization and occupational safety. It also continued to offer social benefits for employees, such as profit sharing, workplace health promotion, personal accident insurance and an occupational pension scheme. (See also: Occupational Health and Safety).

The global COVID-19 pandemic has presented a challenge in fulfilling employment goals. Cicor has acted quickly to mitigate negative effects by utilizing short-term work to avoid layoffs and offering flexible working hours to enable employees to manage their family commitments. In 2021, some of Cicor's sites faced further obstacles in finding qualified personnel. One of the primary difficulties in recruitment for the Boudry site, for example, is attracting new engineers to enter the printed circuit boards (PCB) manufacturing business since PCB is a very specific field that requires special competences. The site is currently evaluating the possibility of bringing in lease workers from outside the organization to boost its workforce.

To overcome recruitment challenges and attract the best talent, Cicor sites use various recruitment channels to advertise vacancies, including social media, online recruitment and labor agencies.

Fluctuation By Gender and Age		2021
	Entries	Departures
Total by gender	233	197
Male	113	80
Female	120	117
Total by age	233	197
<30 years	105	71
30–50 years	107	94
>50 years	21	32

Cicor works on a system of flat hierarchies, with decision making in recruitment shared by team leaders, department heads, division heads, management and human resources. In Boudry, Cicor began offering a new apprenticeship in production this year to help build the future workforce internally. Cooperation with schools and universities and attendance at trade fairs is planned to increase familiarity with Cicor and promote its opportunities for this age group.

Some Cicor sites monitor KPIs such as the number of applications, interview-to-hire ratio, time-to-hire, fluctuation rate and employee turnover, and evaluate employees annually on absenteeism. Sites also ask resigning employees to answer a questionnaire that identifies areas for improvement.

4.2 EMPLOYEE DEVELOPMENT

Employee development is an underlying priority throughout the Cicor Group. The Group has aligned training with its corporate goals, enabling Cicor to keep pace with emerging trends in the field of high-tech development and production. As qualified employees are crucial to the Group's success, focusing on employee development ensures know-how is maintained and implemented across new projects. Cicor also knows that employee development increases its versatility and its ability to function as a flexible and agile company. The Group also looks to spread specific expertise more widely across the organization.

Cicor knows the demands on its employees are increasing and that regular training and broad knowledge in diverse disciplines is necessary. This is most apparent in the field of medical technology, although it is also relevant in other regulated areas. Cicor further recognizes that employee development is key to motivate its workforce – employees tend to remain with a company that values them and helps them grow. To manage its employee development, the Group offers training programs for all internal processes. Staff are retrained each year in the tasks they currently perform to ensure that all employees are up to date in their knowledge. Leadership instruction is also provided to medium and lower management levels.

The Group gives employees equitable opportunities to be considered for training and development based on their abilities and needs, helping them reach their full potential. For example, in 2021 the site in Bronschhofen implemented a validated qualification and training system. The head of department proposes courses for identified employees to improve their existing skills and learn new ones.

Seeking to generate flexibility, Cicor trains its staff on different activities by offering a limited number of cross-training courses. The exchange of individual employees between specialist areas is institutionalized in manufacturing, helping to identify talents and promote wide-ranging expertise.

Cicor's human resources and department managers create yearly employee development plans, taking into account goals identified in annual staff reviews, while also promoting overall employee development across the board. The Group financially supports external courses in the cases where new skills will reinforce employees' capabilities within their role. Furthermore, in select departments, students are trained for particular activities related to electronics production and development. Further education in the form of technical college or a postgraduate degree is also subsidized if it corresponds with the current needs of the company. In Ulm, three talents are currently being supported with further training, and over the past year the site successfully developed two high-potential employees and two long-term employees. In Wangs, internal talents are being developed to assume new positions or take on expanded roles and responsibilities – most notably, the site's Sales Manager and Head of HR. In Radeberg, there was a revival of external training in the fall of 2021 after the COVID-19 lockdown.

The Group's employee development efforts are evaluated through regular internal and external audits. Employees are asked to complete a survey and staff appraisal to determine their satisfaction with the development program. An assessment is also done at the end of each course to understand how much the employees learned and establish to what extent it helps in their daily work.

4.3 OCCUPATIONAL HEALTH AND SAFETY

Occupational health and safety is of the utmost importance to the Cicor Group. This includes the health and safety of Cicor's employees as well as visitors. The Group has created a safe working environment and recognizes that caring for the health and safety of its staff not only helps retain its workforce but also offers a more attractive option for potential employees.

Cicor's goal is to have zero working accidents or professional diseases. The Group aims to supply every necessary means and resource to ensure the health and safety of collaborators and contributors. Besides adhering to applicable government health and safety laws and regulations, Cicor's own health and labor safety policy, quality and environment standards operating procedures, health and safety programs and production safety officer support careful occupational health and safety management.

Across the Group, most sites have a safety committee and a chairman appointed by management to oversee safety aspects of the company. Moreover, at some sites, an additional health and safety task force has been set up. To further encourage employees' commitment to occupational health and safety and continued involvement on the topic, the workers' union is part of the health and safety committee. The responsibility for maintaining health and safety across the Group falls on the quality department, maintenance department and HR. However, every collaborator and contributor have a duty to support and advocate for all health and safety measures.

Risks and hazards are identified and controlled throughout operational health and safety documentation, namely, specific work instruction, training, and clarifying special personal safety equipment that should be worn.

Health and safety practices of Cicor include preventing exposure to hazardous substances, mandatory checks on air, water, noise and lighting, verification for special equipment such as pressure tanks, lifters, and cranes, as well as fire detection and fighting.

Cicor believes occupational health and safety can be maintained and improved through communication, training and awareness. The Group enlists an external safety consultant, organizes staff training, issues protective equipment where necessary, arranges regular occupational health and safety meetings and provides a medical service for its staff. Employees have the opportunity to receive free periodic medical consults from an external company contracted by Cicor. All new staff are given a safety orientation, daily safety inspections are conducted, and general awareness is imparted through yearly safety training. The Group also runs monthly health and safety campaigns. Safety incidents are noted in the "dangerous situations and hazards report," and each record is analyzed and treated as part of a continuous improvement action plan.

Emergency management is covered with an emergency response Group (GIC: Groupe d'Intervention Cicorel). Trained first aiders and/or safety managers, as well as one defibrillator, are in place on each site, and simulations are carried out to ensure emergency preparedness and response.

In Arad, internal health and safety committee meetings are held every six months, which gives employees an opportunity to report dangerous situations and involves them in the implementation and development of the health and safety management system. Employees can also use a suggestion box as needed to report hazardous circumstances. In Batam, an escalation chart is available for reference if an unsafe situation emerges. When an abnormal situation is identified, then employees can feed this information back to the Safety Officer. Furthermore, the Batam site also offers instruction on personal protective equipment (PPE). These measures helped the site achieve ISO 45001:2018 certification.

The Boudry site has a health and safety training matrix in place. This includes occupational health and safety courses, such as an introduction to health and safety for all new employees and a course on chemical handling and responses to chemical events. Additionally, the site utilizes lone worker training and firefighting training. Boudry employees also have access to an environment, health and safety (EHS) department, which has a strong focus on health at work. In addition, there are regular field campaigns on health. The site was able to record progress in 2021, adding one FTE on EHS subjects, launching a new EHS campaign program in April 2021 and installing a new fume exhaust for the laboratory.

Cicor monitors its management of occupational health and safety via internal audits and specific KPIs. Regular KPI assessments include health and safety incidents, professional disease occurrence, internal health and safety non-conformities, rate of adherence to legal requirements, occupational accidents, hazards spotted, and hazards treated. The Group tracks the number of complaints and sanctions about occupational health and safety violations and has instigated a monthly inspection report to gauge the effectiveness of Cicor's initiatives. The Group organizes a bimonthly labor incident monitoring report and works toward continuous improvement of its action plan and safety training matrix. A survey is conducted with all Cicor's employees to further evaluate its occupational health and safety.

Key occupational health and safety indicators	2021
Injuries	21
Fatalities	0
Lost workdays due to work-related injuries	311
Lost workdays due to illness	16159

4.4 DIVERSITY, EQUAL OPPORTUNITY AND INCLUSION

The Cicor Group strongly upholds the values of diversity, equality of opportunity and inclusion. According to Cicor's policy, employees must be recruited solely on the basis of merit—namely, their skills, experience and ability to perform the job, regardless of age, race, gender, religion, marital status, family responsibilities or disability. By hiring fairly and based on merit, Cicor has access to a wide pool of candidates for vacancies. The Group aims to create an inclusive culture that respects people's differences and gives everyone a chance to excel in their given role. To safeguard its employees, Cicor's Code of Conduct has been updated with new company rules and guidelines that integrate equity, respect and equality, and condemn any kind of discrimination. Some of Cicor's sites have additional local policies to promote greater workforce diversity. Cicor believes that an inclusive workplace centered on good communication leads to every employee feeling valued at work.

The responsibility for equal treatment of all employees lies with Cicor's top-level management. The Group's management seeks ideas from staff on how to improve the working culture and environment and encourages them to raise issues or make suggestions. Cicor has an open-door policy to hear and address staff concerns and open feedback is continually received from employees in the form of emails or verbal communication. In 2021, Cicor started to install whistleblower hotlines and suggestion boxes. In Boudry, for example, an external service has been subcontracted to listen anonymously to employees on any topic related to mobbing, discrimination, conflicts and stress at work. The Group is also planning to launch a process to close salary gaps between employees with the same education and experience who work at the same site.

As a result of these continued efforts, there were no incidents of discrimination based on race, color, sex, religion, political opinion, or the like, in 2021.

5 CREATING VALUE BEYOND THE BUSINESS

5.1 RESPONSIBLE SUPPLIER STANDARDS

Cicor upholds responsible supplier standards by taking appropriate precautions at the earliest stage to mitigate potential risk to stakeholders. The Group knows that maintaining the highest quality standards will require greater attention to the sustainability of its supply chain in the future, and thus actively engages its suppliers on this front. In particular, the company requires that ISO 14001 must be upheld. Supplies from authorized sources helps Cicor achieve its quality ambitions, with suppliers conducting failure analysis and taking corrective actions should a defect occur. The Group knows that on-time delivery and good-quality supplies are critical to meet customers' expectations and experience fewer product rejections. Cicor also values reliability and openness in its suppliers, with the goal of forging long-term business partnerships. Since finding new sources is a costly process, strengthening relationships with sustainable suppliers is good business.

The Group manages its commitment to responsible supplier standards with a number of measures. Cicor contractually asks its strategic suppliers to adhere to the Group's Code of Conduct, which is publicly available on the Group's website for consultation . The Code of Conduct contains environmental and social criteria for suppliers, and materials can be cross-checked to ensure a specific product complies with the relevant rules and regulations. Cicor is training its employees to raise awareness for environmental and social aspects in procurement. During evaluations for all suppliers that have a yearly turnover of more than EUR 50,000, the Group monitors adherence to ISO 14001 and ISO 45001. Cicor's supplier quality agreement, which the Group intends to sign with all important suppliers, contains provisions related to environmental management and health and safety. Furthermore, Cicor requests that its suppliers possess and follow their own Code of Conduct, which many top suppliers already have in place. There are no known cases in 2021 where suppliers violated the Code of Conduct. REACH, ROHS and conflict minerals documentations are requested with every order, which ensures that suppliers respect these standards.

In Boudry, the supplier guidebook was first implemented in 2020, creating the basis to introduce supplier standards to a potential supplier at the first point of contact. In Bronschhofen, audits are conducted to evaluate suppliers. In Radeberg, most purchases are made through distributors with no direct contact to the manufacturer, but partnerships are formed only with trustworthy suppliers who are at least ISO 9001 certified. Furthermore, the site does not grant approval of a supplier without a completed supplier self-assessment, which will include the Code of Conduct in the near future. Approval is granted by the head of purchasing and the head of qual-

ity – ensuring the four-eye principle. In the event of a discrepancy, the supplier is blocked.

Cicor undertakes yearly supplier evaluations, which result in more business for the suppliers that successfully adhere to the Group's supplier standards and termination or reduced orders for those that do not. Cicor gauges its responsible supply chain performance through indicators such as lead time and payment terms, supplier management, supplier on-time delivery, and supplier rating and ranking.

High quality production is at the core of the Cicor Group's products. Across the group's eleven sites, responsible standards are imposed on all supply chains. The following provides a breakdown of each site's supply chain:

Overview supply chains

Supply chains — and thus supply chain management approach vary greatly between Cicor's production sites.

Site	Approach	Number	Locations
Arad, Romania	The site manages around 20 000-part numbers for raw materials for electronic components, PCBs, and metal and plastic mechanical parts. Manufacturers for the electronic components are chosen by the customer from the authorized vendor lists (AVL).	~700	Based on purchase volume: Europe: 85 % Asia: 10 % North America: 5 %
Batam, Indonesia	The site purchases directly from suppliers that manufacture and sell the raw materials. All direct material purchases come from outside Indonesia.	>640	Suppliers are primarily located in Asia, Europe, North America and Australia
Bedford, United Kingdom	The site is a build-to-print manufacturer. Its procurement strongly depends on component decisions of customers who are market leaders in the defence and aerospace industry.	~250	Europe: 89 % North America: 10 % Asia: 1%
Boudry, Switzerland	The site oversees multiple subcontracting steps for surface treatments during the manufacturing process of PCBs. The supply chain consists of inbound and outbound transportation management and requires intense oversight.	>100 (including direct and indirect, subcontracted, suppliers)	Direct suppliers are primarily located in Europe and USA
Bronschhofen, Switzerland	The site functions as a contract manufacturer, and as such, buys raw materials to produce, test and deliver semi-finished and finished goods according to customers' bill of materials (BOM).	<600	Europe: 60 % (70 % CH / 30 % EU) Asia: 30 % North America: 10 %
Radeberg, Germany	The site produces electronic components for service-mount devices and chip and wire, PCBs, mechanical parts, thick film inks and ceramic substrates. The site mainly purchases through distributors. As the site focuses on special technologies, the selection of possible suppliers is limited.	>450	Europe: 85 % North America: 10 % Asia: 5 %
Singapore	The site manufactures injection molds. It mainly purchases steel for the injection molds and plastic granulate for mold tests.	<10	Singapore: 100 %
Suzhou, China	The site provides high-end precision injection parts, molds and assembly products. To ensure a stable quality of raw materials, the site purchases from globally leading plastic particle manufacturers and purchases from distinguished steel suppliers.	>25 major suppliers	Based on purchase volume: China: 90 %
Thuan An City, Vietnam	The site buys materials from the customers' bill of materials. Whenever possible, electronic components are purchased from accredited distributors offering specified brands with competitive pricing. If availability is limited or lead times are too long, the site buys from brokers upon clearance from its customers.	Number of suppliers: > 150	Asia: 60 % Switzerland: 10 %
Ulm, Germany, and Wangs, Switzerland	The sites source standard raw materials mainly from three suppliers. Other components are purchased from various suppliers.	Ulm: >300 Wangs: <400	Ulm: Europe: 80 % North America: 15 % Japan: 5 %
			Wangs: Europe: 80 % North America: 15 % Japan and Taiwan: 5 %

5.2 FAIR BUSINESS PRACTICES

The Cicor Group believes that upholding fair business practices is essential to its success. Cicor has fair, honest and transparent business principles, with processes and products that reflect exemplary levels of quality, safety and environmental impact.

The Group's employees are expected to act in accordance with the highest standards of personal and professional integrity, especially in matters of ethics and governance. Cicor has a Code of Conduct, which is deployed to all persons who could affect the Group's fair business practices and communicated to all employees by the Human Resources department of their respective site. Signing the Code of Conduct implies acknowledgement of its rules and guidelines. All employees must follow the Code of Conduct, as well as local working laws and regulations. All Cicor employee work contracts contain confidentiality and fidelity clauses to avert potential conflicts of interest. Some customer contracts contain anti-bribery clauses. The Group has a clear rule on avoiding politics or officially supporting a political party.

Legal tax requirements are also rigorously respected by Cicor and its personnel, both in terms of taxation based on the profitability of the Group and revenue at staff level. Cicor does its duty in paying the correct taxes on time and adheres to tax law in the application of company taxes and taxes paid for employees and customers. The Group furthermore complies with local regulations according to transfer pricing, with disallowing any profit sharing abroad. To ensure compliance, Cicor has established robust and effective implementation of its tax governance, control and risk management system. Processes exist within the finance and human resources departments to track and satisfy tax values and deadlines. The Group has additionally implemented a "tax-wiki", where all applicable law is explained, due dates outlined, and responsibilities defined. The tax-wiki is reviewed frequently and updated if tax regulations change or are newly put into effect. KPIs are in place to track the management of Cicor's tax obligations. These include the tax rate and tax refund rate. The internal control system is overseen by the company controller, finance manager and managing director. Advice is sought from the tax consultant on difficult topics, who is also responsible for preparing the Group's tax declaration. Accountants are regularly trained regarding changes in tax law, and Cicor ensures relevant employees are also made aware of the latest regulations through open communication.

Staff can always contact human resources in case of an incident against Cicor's fair business practices or its Code of Conduct. Additionally, all employees have access to suggestion boxes where they can submit complaints, suggestions or desired improvements. At some sites, a whistleblowing hotline has been set up. Cicor carries out internal and external audits, such as the financial audit, to monitor its management of its business practices. A customer survey and customer rating is also implemented, along with a yearly supplier evaluation and benchmarking. To encourage increased transparency and trust as well as fair and open discussion of

Cicor's business practices and possible infringements, the Group has site-specific initiatives. In Boudry, a personnel committee collects potential issues in a quarterly meeting and a half-year report is administered by an external service provider.

If the Group's business practices are violated, action is taken. In Arad, a fine was imposed for an infraction in 2020 involving a missing report sheet that should have outlined the latest changes in a work contract and had to be provided at the closing of the contract. In 2021, there were no known situations of unfair business practices or confirmed cases of corruption. There were also no reported cases of legal proceedings against anti-competitive behavior with regard to antitrust and monopoly law. Further, there were no known breaches of environmental protection, economic or social laws or regulations.

5.3 LOCAL ENGAGEMENT

The Cicor Group considers local engagement an asset to the company and aspires to be seen by local communities as a partner. The goal is to be viewed as an attractive company supporting the communities in which it is present, in turn raising its appeal as a local employer. The perception of Cicor within local populations is key to achieving this goal. Accordingly, the Group endeavors to do outreach to create awareness of the benefits of working for Cicor and the Group's contributions to the particular communities. As well, Cicor works to promote the industry in general as advantageous to the country and society at large.

Several of Cicor's sites have initiatives in place to support their local communities. In Arad, sponsorships are offered to a variety of non-governmental organizations and events for children with special needs and social events were funded. In Bronschhofen, more than CHF 10,000 are put aside each year to finance local community activities. In Suzhou, currently employees are encouraged to participate in determining how Cicor can support the surrounding population. In Thuan An City, the local flood relief program is funded, and in Radeberg, donations are made to public organizations and care institutions.

The sites receive feedback on engagement activities from local employees, customers, authorities and municipalities, among others. However, there are no structured surveys or assessments in place to evaluate Cicor's engagement or achievements.

6 ABOUT THIS REPORT

Cicor Technologies Ltd., headquartered in Boudry in Switzerland and stock-listed at the Swiss Stock Exchange, is reporting comprehensively on its sustainability efforts for the first time for the calendar year 2021. This report has been prepared in accordance with the GRI standards: Core option. Cicor commits to an annual sustainability reporting cycle. About 56 % of Cicor's employees are covered by a collective bargaining agreement (GRI 102-41). The entities included in the consolidated financial statements can be seen on page 54 of the annual report (GRI 102-45). There were no significant changes to the Group's organizational structure or the supply chains of the Group companies in the reporting year (GRI 102-48). The material topics were determined for the first time in 2021 (GRI 102-49). The content of the report has not been externally assured. Questions regarding the sustainability report can be directed to Michael Götti, Vice President Corporate Marketing and Communications, michael.goetti@cicor.com.

For the Materiality Disclosures Service, GRI Services reviewed that the GRI content index is clearly presented and the references for Disclosures 102-40 to 102-49 align with appropriate sections in the body of the report. The GRI Materiality Disclosures Service was carried out on the English version of the report.

Universal standards

GRI standard		Further information on page
GRI 101:2016	Foundation	
GRI 102:2016	General disclosures	
Organizational profile		
102-1	Name of the organization	94
102-2	Activities, brands, products, and services	16
102-3	Location of headquarters	94
102-4	Location of operations	94
102-5	Ownership and legal form	62
102-6	Markets served	16, 19
102-7	Scale of the organization	22
102-8	Information on employees and other workers	22
02-9	Supply chain	26
02-10	Significant changes to the organization and its supply chain	28
02-11	Precautionary Principle or approach	16
02-12	External initiatives	17, 20
02-13	Membership of associations	28
Strategy		
02-14	Statement from senior decision-maker	8
Ethics and integrity		
02-16	Values, principles, standards, and norms of behavior	27
Governance		
102-18	Governance structure	34
Stakeholder engagement		
02-40	List of stakeholder groups	18
02-41	Collective bargaining agreements	28
02-42	Identifying and selecting stakeholders	18
02-43	Approach to stakeholder engagement	18
02-44	Key topics and concerns raised	18
Reporting practice		
02-45	Entities included in the consolidated financial statements	28
02-46	Defining report content and topic boundaries	17
02-47	List of material topics	17
02-48	Restatements of information	28
02-49	Changes in reporting	28
02-50	Reporting period	28
02-51	Date of the most recent report	28
02-52	Reporting cycle	28
02-53	Contact for questions about the report	28
02-54	Claims of reporting in accordance with the GRI Standards	28
02-55	GRI content index	29
102-56	External assurance	28

Topic-specific Standards

-		Reason for omission	Further information on page
GRI 200 Economy			
GRI 201:2016	Economic performance		
GRI 103:2016 103-1/103-2/103-3	Management approach		18
201-1	Direct economic value generated and distributed		55
GRI 205:2016	Anti-corruption		
GRI 103:2016 103-1/103-2/103-3	Management approach		27
205-2	Communication and training about anti-corruption policies and procedures		27
GRI 206:2016	Anti-competitive behavior		
GRI 103:2016 103-1/103-2/103-3	Management approach		27
206-1	Legal actions for anti-competitive behavior, anti-trust, and monopoly practices		27
GRI 300 Environment			
GRI 302:2016	Energy		
GRI 103:2016 103-1/103-2/103-3	Management approach		20
302-1	Energy consumption within the organization		20
302-4	Reduction of energy consumption		20
GRI 305:2016	Emissions		
GRI 103:2016 103-1/103-2/103-3	Management approach		20
305-1	Direct (Scope 1) GHG emissions		20
305-2	Energy indirect (Scope 2) GHG emissions		20
305-5	Reduction of GHG emissions		20
GRI 306:2020	Waste		
GRI 103:2016 103-1/103-2/103-3	Management approach		21
306-1	Waste generation and significant waste-related impacts		21
306-2	Management of significant waste-related impacts		21
306-3	Waste generated		21
GRI 307:2016	Environmental compliance		
GRI 103:2016 103-1/103-2/103-3	Management approach		19, 25
307-1	Non-compliance with environmental laws and regulations		27
GRI 308:2016	Supplier environmental assessment		
GRI 103:2016 103-1/103-2/103-3	Management approach		25
308-1	New suppliers that were screened using environmental criteria		25
GRI 400 Social			
GRI 401:2016	Employment		
GRI 103:2016 103-1/103-2/103-3	Management approach		22
401-1	New employee hires and employee turnover		23
GRI 403:2018	Occupational health and safety		
GRI 103:2016 103-1/103-2/103-3	Management approach		23
403-1	Occupational health and safety management system		24

		Reason for omission	Further information on page
403-2	Hazard identification, risk assessment, and incident investigation		24
403-3	Occupational health services		24
403-4	Worker participation, consultation and communication on occupational health and safety		24
403-5	Worker training on occupational health and safety		24
403-6	Promotion of worker health		24
403-7	Prevention and mitigation of occupational health and safety impacts directly linked by business relationships		24
+03-9	Work-related injuries		24
GRI 404:2016	Training and education		
GRI 103:2016 103-1/103-2/103-3	Management approach		23
404-2	Programs to upgrade employee skills and transition assistance programs		23
GRI 405:2016	Diversity and equal opportunity		
GRI 103:2016 103-1/103-2/103-3	Management approach		25
+05-1	Diversity of governance bodies and employees		22
GRI 406:2016	Non-discrimination		
GRI 103:2016 103-1/103-2/103-3	Management approach		25
+06-1	Incidents of discrimination and corrective actions taken		25
GRI 413:2016	Local communities		
GRI 103:2016 103-1/103-2/103-3	Management approach		27
13-1	Operationals with local community engagement, impact assessments, and development programs		27
GRI 414:2016	Supplier social assessment		
GRI 103:2016 103-1/103-2/103-3	Management approach		25
+14-1	New suppliers that were screened using social criteria		25
GRI 419:2016	Socioeconomic compliance		
GRI 103:2016 103-1/103-2/103-3	Management approach		19
419-1	Non-compliance with laws and regulations in the social and economic area		18



CORPORATE GOVERNANCE

Group structure and shareholders	34
Capital structure	34
Board of Directors	36
Group Management	38
Compensation, shareholdings and loans	39
Shareholders' rights	39
Changes of control and measures	40
Auditors	40
Blackout periods for trading	41
Information policy	41

1 GROUP STRUCTURE AND SHAREHOLDERS

Cicor Technologies Ltd. is committed to meeting the high standards of Corporate Governance that seek to balance entrepreneurship, control and transparency whilst ensuring efficient decision-making processes.

This report explains how the management and control of the Company are organized and provides background information on the Group's executive officers and bodies, effective 31 December 2021. The report complies with the SIX Swiss Exchange Directive on Information relating to Corporate Governance. In addition, the report considers Cicor Technologies Ltd.'s Articles of Incorporation as well as the Company's organization regulation.

In the following Corporate Governance Report, the terms "Cicor" and "Company" shall be used alternatively to "Cicor Technologies Ltd." and the term "Group" for the company and its subsidiaries.

1.1 GROUP STRUCTURE

Cicor Technologies Ltd. is registered in Boudry, Switzerland, and is operationally organized into the AMS and ES Divisions. Cicor Technologies Ltd. is the parent company and is listed on the SIX Swiss Exchange.

Market capitalization as of 31 December 2021	CHF 162.1 mio.
Security symbol	CICN
Security number	870 219
ISIN	CH008702190

An overview on the Group's affiliated companies is shown on page 62.

1.2 PRINCIPAL SHAREHOLDERS

The following shareholdings correspond to the ones reported according to the regulations of the Swiss Stock Exchange (SIX Swiss Exchange) and updated as in the shares register per year-end:

	3	31.12.2021	31.12.2020		
	Shares	Total in %*	Shares	Total in %*	
OEP 80 B.V., Amsterdam, Netherlands	851 705	27.75	n/a	n/a	
Lock-up Group Axis Electronics Management, Milton Keynes, United Kingdom	167 450	5.46	n/a	n/a	
LLB (Swiss) Investment AG, Zurich, Switzerland	129 626	4.22	121 176	4.17	
Escatec Holdings Ltd. Port Vila, Vanuatu	110 840	3.61	110 840	3.82	
FundPartner Solutions (Suisse) SA, Geneva, Switzerland	94 720	3.09	95 385	3.28	
HEB Swiss Investment AG, Zurich, Switzerland	n/a	n/a	851 705	29.35	
Credit Suisse Funds AG, Zurich, Switzerland	n/a	n/a	94 732	3.26	

^{*)} in % of the total outstanding shares of the company

Cicor Technologies Ltd. has received no notice of any shareholders' agreement regarding its shares.

As of 31 December 2021, a total of 1,009 (previous year 1,064) shareholders with voting rights were registered in the share register of Cicor Technologies Ltd.

1.3 CROSS-SHAREHOLDINGS

Cicor Technologies Ltd. has no cross-shareholdings with any other company exceeding a reciprocal 3 % of capital or voting rights.

2 CAPITAL STRUCTURE

2.1 ORDINARY CAPITAL

As of 31 December 2021, the ordinary share capital of Cicor Technologies Ltd. is CHF 30 695 420 divided into 3 069 542 fully paid-in registered shares with a par value of CHF 10 each.

As of 31 December 2021, the company held 116 (previous year: 116) of its own shares as treasury shares. For a detailed overview, please refer to section 18 of the notes to the consolidated financial statements.

2.2 AUTHORIZED AND CONDITIONAL **CAPITAL**

Authorized capital

At the Annual General Meeting of Shareholders' on 16 April 2020, the shareholders decided to renew the authorization of the Board of Directors to increase the share capital by a maximum of 600 000 fully paid-in shares at a nominal value of CHF10 until 16 April 2022. 167 450 of those shares were used for the capital increase as of 30 November 2021 in connection with the purchase of Axis EMS Heights Ltd. and its subsidiaries.

Conditional capital

At the Annual General Meeting of Shareholders' on 13 May 2009, the shareholders decided to increase the conditional share capital up to 200 000 fully paid-in registered shares with a total nominal value up to CHF 2 000 000 for the exercise of stock option rights granted to officers and other key employees under an employee stock option plan established by the Board of Directors. As of 31 December 2021, 120 670 shares have not been used.

At the Extraodrinary General Meeting of Shareholders' on 16 December 2021, the shareholders decided that the share capital of the Company may be increased by an additional maximum amount of CHF 13 303 750 by issuing up to 1 330 375 fully paid-in registered shares with a nominal value of CHF 10.00 each through the exercise or compulsory exercise of conversion, exchange, option or similar subscription rights granted to shareholders or third parties, alone or in connection with bonds, loans, options, warrants or other financial market instruments or contractual obligations, subscription or similar share subscription rights, granted to shareholders or third parties, alone or in connection with bonds, loans, options, warrants or other financial market instruments or contractual obligations of the Company or one of its subsidiaries (hereinafter collectively: financial instruments).

2.3 CHANGES IN CAPITAL

In 2021, the Company increased its share capital by 167 450 registered shares at CHF10 out of authorized capital.

	31.12.2021	31.12.2020	31.12.2019
Ordinary capital			
Registered shares	3 069 542	2 902 092	2 902 092
Ordinary share capital (in CHF)	30 695 420	29 020 920	29 020 920
Authorized share capital			
Authorized shares	432 550	600 000	600 000
Authorized share capital (in CHF)	4 325 500	6 000 000	6 000 000
Conditional share capital			
Conditional shares	1 451 045	620 670	620 670
Conditional share capital (in CHF)	14 510 450	6 206 700	6 206 700

2.4 SHARES AND PARTICIPATION CERTIFICATES

With the exception of the shares held by the Company itself, each ordinary share is entitled to the same share in the Company's assets and profits and bears one voting right at the Annual General Meeting of Shareholders', provided the shareholder is registered with voting rights in the Company's share register.

Provided that a shareholder does not request the printing and delivery of share certificates for their investment, the shares of the Company are held in collective deposit at Computershare Schweiz AG rather than being issued as physical certificates. At the request of some shareholders, the Company has issued a number of physical

As of 31 December 2021, the Company has not issued any participation certificates.

2.5 PROFIT-SHARING CERTIFICATES

As of 31 December 2021, the Company has not issued any profit-sharing certificates.

2.6 LIMITATIONS ON TRANSFERABILITY AND NOMINEE REGISTRATIONS

All shares of Cicor Technologies Ltd. are registered shares and free- $Iy \, transferable \, without \, any \, limitation. \, Entry \, in \, the \, Company's \, share \,$ register with voting rights requires evidence that the shares have been transferred for ownership or beneficial interest. There are no registration provisions for nominees. The share register is kept by the Computershare Schweiz AG.

2.7 CONVERTIBLE BONDS AND WARRANTS/OPTIONS

The Company has not issued any convertible bonds or similar equity-linked debt instruments as of 31 December 2021.

There are currently no stock option plans for members of the management in place.

3. BOARD OF DIRECTORS

3.1 MEMBERS OF THE BOARD OF DIRECTORS

On 31 December 2021, the Board of Directors (Board) of the Company consisted of the following persons:

Name/Position/ Nationality	First election	Current term ends	Other significant board memberships				
Daniel Frutig Chairman Non-executive, Swiss	2021 2022		Member of the Board of Directors of Eugster/Frismag AG Member of the Board of Directors of AE Familienholding AG Member of the Board of Directors of AGRO AG Member of the Board of Directors of Lerch AG Member of the Board of Directors of BauLerch Management AG				
Andreas Dill Non-executive, Swiss	2009	2022	None				
Erich Haefeli Non-executive, Swiss	2015	2022	Owner and President of Mariposa Immobilien AG Owner and CEO of EC Executive Consulting AG				
Norma Corio 2021 Non-executive, American		2022	Member of the Board of Directors of Finance of America Member of the Board of Directors of GO Acquisition Corporation Member of the Board of Directors of Omni Environmental Solutions Member of the Board of Directors of Bibliotheca				
Konstantin Ryzhkov Non-executive, Russian	2021	2022	None				

3.2 OTHER ACTIVITIES AND VESTED INTERESTS

Information about other activities of the Board members in addition to their functions for Cicor Technologies Ltd. is listed in the table above. Unless otherwise described in the curriculum vitae, the non-executive members of the Board do not have any material business connections with the Group.

3.3 ELECTIONS AND TERMS OF OFFICE

According to the Company's Articles of Incorporation, the Board consists of one or more members. The members of the Board as well as the Chairman of the Board are elected by the Annual General Meeting of Shareholders' for a term of office of one year. There are no limits as to how many times a member can be reelected, or any upper age limit for election.

According to the Company's Articles of Incorporation, at least one member must be domiciled in Switzerland.

3.4 INTERNAL ORGANIZATIONAL STRUCTURE

The Board constitutes itself at its first meeting after the Annual General Meeting of Shareholders' except for the appointment of the Chairman of the Board and the members of the Remuneration Committee. It appoints if necessary its Vice Chairman and the Audit

Committee as well as a Secretary, who does not need to be a member of the Board. The Board meets as often as the Company's affairs require or upon the written request of one of its members.

The Board approves resolutions and holds elections with the majority of its votes.

The Board is the highest executive instance within the Group Management structure and takes responsibility of the overall governance of the Company and the Group. It oversees the management of their affairs. The basic principles regarding the definition of the areas of responsibility between the Board and the Group Management are described in section 3.5.

The Chairman of the Board of Directors

The Chairman heads the meetings of the Board and the Annual General Meeting of Shareholders'. He supervises the implementation of the resolutions passed by the Board and coordinates the work of the committees ensuring that the Board as a whole operates as an integrated, cohesive body. The current Chairman of the Board of Directors is Daniel Frutiq.

The Presidium

The Presidium has been discontinued as of 15 April 2021.



Daniel Frutig, Chairman

Daniel Frutig, studied building technologies /energy at the Lucerne University of Applied Sciences and Arts and graduated from the University of St. Gallen (HSG) with an Executive Master in Business Administration (EMBA). After starting his career with the industrial group Sulzer AG he spent many

years abroad with Accenture and Compass Group PLC developing businesses. In 2011, Daniel Frutig was appointed as CEO of Arbonia AG and 2015 of Medela Holding AG before founding EvolutionF AG in 2018. As entrepreneur and independent Board member he is an expert for international business transformation in listed and privately owned technologically driven companies, with a clear focus on value creation through growth strategies.



Andreas Dill

Born 1954, graduated as an electrical engineer (MEng) from the ETH Zürich. He started his professional career in the semiconductor industry at Zevatech AG where he took on various responsibilities from R+D engineer to general manager. From 1998 to 2015, Andreas Dill has worked in various man-

agement positions at the Oerlikon Corporation, last as CEO of the Advanced Technologies segment and a member of the Oerlikon executive committee. Andreas Dill is the owner of the consulting company Andreas Dill Strategic Business Consulting.



Erich Haefeli

Born 1950, studied law at the University of Zurich. For many years, he headed the legal and patent department of OC Oerlikon Balzers AG and was also a member of the company's executive management. In addition, he served on the Board of Directors of many firms in the Oerlikon-Bührle Group, which is

today the industrial group Oerlikon. Erich Haefeli is owner and President of Mariposa Immobilen AG, Buchs SG and owner and CEO of EC Executive Consulting AG, Vaduz.



Konstantin Ryzhkov

Konstantin Ryzhkov joined One Equity Partners (OEP), a US private equity firm, in 2017 as a managing director based out of the Amsterdam office. Mr. Ryzhkov was responsible for investments in Spartronics, Crayon and Orion Innovation's acquisition of MERA, among others. Prior to joining OEP,

Mr. Ryzhkov was Deputy CEO and a member of the investment committee of a sovereign wealth fund focused on global co-investment opportunities. Prior to that, Mr. Ryzhkov worked at VTB Group, where he was responsible for structured debt and equity products and at Bank of America in the corporate finance and project finance departments. Mr. Ryzhkov received his BA in Economics from Davidson College (NC, US).



Norma Corio

Norma Corio joined One Equity Partners (OEP), a US private equity firm, in March 2018 as a senior managing director and is a member of its Investment Committee. Additionally, Ms. Corio is a member of the Board of Directors of OEP portfolio companies Omni Environmental Solutions and Bibliotheca.

She was also a member of the Board of Directors of Intren until its recent sale by OEP. In addition, she serves on the Boards of Finance of America and GO Acquisition Corporation, both publicly traded companies. Prior to joining One Equity Partners, Ms. Corio was Chief Financial Officer of American Express Global Business Travel from June 2014 to June 2017 and Co-President of Miller Buckfire from April 2013 to May 2014. Previously, Ms. Corio spent 30 years with JPMorgan Chase, where she held various positions including treasurer and, separately, Head of Restructuring within the Investment Banking division, where she led the corporate finance practice for over twelve years. Ms. Corio has also held positions in credit and risk management and investor relations. Ms. Corio received her MBA in Banking and Finance from Pace University (NY, US) and her BA in Economics from LeMoyne College (NY, US).

Audit Committee

The Audit Committee shall consist of one or more Board members elected by the Board of Directors. The following members have been appointed:

- Andreas Dill, Chairman (as from 15 April 2021)
- Erich Haefeli
- Norma Corio (as from 16 July 2021)

The Audit Committee assists the Board in supervising the management of the Company, particularly with respect to financial and legal matters as well as in relation to compliance with internal business policies and codes of practice.

Remuneration Committee

In accordance with the Articles of Incorporation, Cicor has a Remuneration Committee that consists of one or more members of the Board of Directors, who are elected individually by the Annual General Meeting of Shareholders'. The following members have been elected:

- Daniel Frutig, Chairman (as from 15 April 2021)
- Andreas Dill (Chairman until 15 April 2021)
- Konstantin Ryzhkov (as from 16 July 2021)
- Rüdiger Merz (until 16 July 2021)

The roles and responsibilities of the Remuneration Committee are defined in detail by the Board of Directors. More information on their duties is provided in the compensation report.

Operating methods of the Board and the Committees

Between 1 January and 31 December 2021, the Board met for 22 ordinary Board meetings as well as two phone conferences. The CEO and/or the CFO of the Group attended all meetings. On a selective basis, external advisors also participated in some meetings on specific subjects. The meetings of the Board lasted on average six hours. For each Board meeting, the members were provided with adequate material in advance to prepare for the items on the agenda. At each ordinary meeting, the CEO or the CFO presented the results of Cicor Technologies Ltd. and its segments in detail. The members discussed the results comprehensively and, if required, instructed the CEO or the CFO to take necessary actions or to draw up plans for measures.

The Audit Committee held three meetings in 2021. The CFO of the Group participated in each conference. In addition, these meetings were attended by the auditor in charge. The meetings lasted on average one hour.

The Remuneration Committee held nine meetings in 2021. The meetings lasted on average one hour.

3.5 DEFINITION OF AREAS OF RESPONSIBILITY

The duties and responsibilities of the Board and the Group Management are defined as follows:

The Board holds the ultimate decision-making authority and decides on all matters which have not been reserved for or conferred

upon another governing body of the Company by law, the Articles of Incorporation or regulations regarding the delegation of Management of the Company.

The Board has the following non-transferable and indefeasible duties in particular:

- overall governance of the Company and the Group, including formulating medium- and long-term strategies, planning priorities and laying down guidelines for corporate policy;
- approving the annual Group budgets and medium- to long-term Group business and investment plans;
- establishing the basic organizational structure;
- defining the guidelines for accounting, financial controlling and financial planning systems;
- taking decisions on transactions of substantial strategic significance:
- appointing and removing those responsible for managing the Company's affairs and acting as its agent, in particular the CEO, the CFO and other members of the Group Management;
- appointing and removing the members of the committees of the Board (Remuneration Committee is elected by the Annual General Meeting of Shareholders');
- overall supervision of the bodies and officers responsible for the management of the Company;
- drawing up the annual and interim reports, preparing the Annual General Meeting of Shareholders';
- notifying the court in the event of overindebtedness;
- proposing and implementing capital increases and amending the Articles of Incorporation;
- checking the professional qualifications of the external Group auditors.

The Board conferred management functions in the manner provided by the organizational regulation to the CEO or the Group Management. Thereby, it follows the Company's general principle according to which all executive bodies and officers delegate their duties and powers to the hierarchically lowest possible body or officer that possesses the knowledge and expertise necessary to make appropriate decisions. The operational Group Management is responsible for the day-to-day operational business of the Group. Its main duties consist of:

- conducting day-to-day business of the Group in compliance with the applicable laws, Articles of Incorporation, regulations and instructions;
- implementing the Group strategy;
- preparing and executing the resolutions of the Board and ensuring their Group-wide implementation;
- reporting all matters to be dealt with by the Board and the committees;
- accounting and analyzing of the monthly results and semiannual and annual accounts on Group and divisional levels as well as implementing the required internal control measures.

3.6 INFORMATION AND CONTROL INSTRUMENTS TOWARDS THE GROUP MANAGEMENT AND RISK MANAGEMENT

The Board receives annotated key data of all segments within the framework of a Group-wide institutionalized reporting system. The format of the data is defined within a MIS (management information system).

Each month, the management information system summarizes in an aggregated format the most important key figures. Every quarter, it presents comprehensive financial statements in line with the requirements set for the year-end. These reports are available to the Group Management in full length and in a condensed format to the Board of Directors

The Board analyzes such data in detail in its meetings. At each ordinary meeting of the Board, the CEO and the CFO inform on the operational day-to-day business and all important business events. The members of the Board and the Board committees are entitled to request information on all Company-related issues. See section 3.4 for additional information on the work methods of the Board and the committees.

In addition to the above described management information system, a risk management system was introduced in 2008 and a new state-of-the-art Risk Management Tool was implemented in 2021. Risk management is a fundamental element of Cicor's business practice at all levels and encompasses different types of risks. It has been integrated into the controlling and reporting process. Material risks are identified and quantified in workshops and discussed with the executive management and the Board of Directors. The risk management process will be repeated regularly, at least once a year.

4 GROUP MANAGEMENT

4.1 MEMBERS OF THE GROUP MANAGEMENT

The members of the Group Management are appointed by the Board. The Group Management consists of the CEO and the CFO. As of 31 December 2021, the Group Management consisted of the following persons:

Name/Nationality	Position	Appointment
Alexander Hagemann German	CEO	September 2016
	CEO.	July 2012 (tendered his resigna- tion effective 30 June
Patric Schoch Swiss	CFO 	2022)

Patric Schoch was CFO of the Cicor Group until 31 December 2021. As of January 2022, Peter Neumann has taken over the position.

6. SHAREHOLDERS' **RIGHTS**

Each registered share of the company entitles the owner/beneficiary of the share to one vote at the Annual General Meeting of Shareholders', provided that he is registered in the share register of the company as a shareholder with voting rights.

Alexander Hagemann

Born 1962, Alexander Hagemann holds a degree in Mechanical Engineering from the RWTH Aachen University, Germany. Before he joined the Cicor Group as Chief Executive Officer in September 2016, he held the position as Chief Executive Officer of the Schaffner Group from 2007 to 2016. Prior to that, Alexander Hagemann held a number of management roles at Schott Group, including the position of Executive Vice President Optics for Devices. In the beginning of his professional career he held various management positions in the area of production and logistics at BMW. Alexander Hagemann is Chairman of the Board of Directors of Weidmann Holding AG.

Patric Schoch

Born 1972, Patric Schoch is a senior international CFO, with a proven international career in finance as a controller or CFO for major business units and regions of international companies. Patric Schoch has many years of experience in working in the industry, including living and working for more than ten years in Southeast Asia, Taiwan and China. He joined Cicor Group as interim CFO end of July 2012 and became permanent CFO as of 1 April 2013. From December 2012 to May 2015 Patric Schoch was also acting CEO of the Group.

4.2 OTHER ACTIVITIES AND VESTED **INTERESTS**

No member of the Group Management held a position outside the Cicor Technologies Group which could be of significance to the Company.

4.3 MANAGEMENT CONTRACTS

Cicor Technologies Ltd. delegated no management duties to legal entities or natural persons outside the Company in 2021.

5. COMPENSATION, **SHAREHOLDINGS** AND LOANS

This information is provided in the remuneration report.

6.1 VOTING RIGHTS AND REPRESENTATION RESTRICTIONS

There are no statutory restrictions on voting rights. All shareholders, provided that they are registered in the share register of the company as shareholders with voting rights, have the same right to attend the Annual General Meeting of Shareholders' or to be represented by a legal representative or, with written authorization, by another person or by the independent voting proxy.

6.2 STATUTORY QUORUM

The Annual General Meeting of Shareholders' passes its resolutions with the absolute majority of the votes allocated to the shares represented. If a second ballot is required, the relative majority of the votes allocated to the shares represented is sufficient for the adoption of an agenda item. In the event of equality of votes, the Chairman has the casting vote. According to the Articles of Incorporation, a resolution of the Annual General Meeting of Shareholders' passed by at least two thirds of the votes represented and the absolute majority of the par value of shares represented are required for:

- changing the purpose of the company;
- introducing shares with privileged voting rights;
- limiting the transferability of registered shares;
- increasing authorized or conditional share capital;
- increasing share capital out of equity, against contributions in kind or for the purpose of acquisition of assets and granting special benefits;
- limiting or withdrawing preemptive rights;
- changing the domicile of the company;
- dissolving the company.

6.3 CONVOCATION OF THE SHAREHOLDERS' MEETING

Shareholders' Meetings are convened by the Board and, if required, by the auditors at the latest 20 days before the date of the meeting. The Annual General Meeting of Shareholders' is held at the latest within six months of the close of the financial year. Shareholders registered in the share register with voting rights representing an aggregate of at least 10 % of the share capital may request in writing, setting forth the items to be discussed and the proposals to be

decided, that an Extraordinary General Meeting of Shareholders' is convened.

The Company publishes the invitation to the Shareholders' Meeting in the "SOGC," as well as in other publications as decided by the Board of Directors. Simultaneously, the written invitation is sent to the shareholders or beneficiaries who are entered in the share register of the company.

The invitation contains details of the day, time and place of the meeting as well as the agenda and the proposals of the Board and the shareholders who have requested the Extraordinary General Meeting of Shareholders' or an item to be included on the agenda.

6.4 AGENDA

Shareholders registered in the share register with voting rights, whose combined shareholdings represent an aggregate nominal value of at least CHF 1 million, may request that an item be included in the agenda of a Shareholders' Meeting. Such a request shall be made in writing at least 60 days before the meeting and shall specify the items and motions to be included in the agenda.

6.5 ENTRY INTO THE SHARE REGISTER

Computershare Schweiz AG keeps the company's share register which contains the names and addresses of shareholders and the number of shares they have registered. After dispatch of the invitation to the Shareholders' Meeting, no entries can be made in the share register until the day after the Shareholders' Meeting has taken place.

7. CHANGES OF CONTROL AND MEASURES

7.1 DUTY TO MAKE AN OFFER

The company does not have an opt-in or opt-out clause in its Articles of Incorporation, meaning that the mandatory bid obligation of the Swiss Stock Exchange Act is triggered if a shareholder or a group of shareholders acting in concert acquire more than one third of the outstanding shares of the company.

7.2 CLAUSES ON CHANGES OF CONTROL

As of 31 December 2021, there are no specific clauses included in agreements and schemes benefitting members of the Board or Group Management in the event of a change of control situation.

8. AUDITORS

8.1 DURATION OF THE MANDATE AND TERM OF OFFICE OF THE LEAD AUDITOR

The Annual General Meeting of Shareholders' elects the auditors for a term of one year. On 15 April 2021, the Annual General Meeting of Shareholders'mandated KPMG, Cicor Technologies Ltd.'s Group auditor since 2007, for an additional year. KPMG or a subsidiary of the KPMG Group audits the consolidated and statutory financial statements. The auditor in charge since 2020 of the current mandate is Kurt Stocker.

8.2 AUDITING FEES

During the year under review, KPMG charged a total of TCHF 295 (previous year: TCHF 278) for their services in connection with the auditing of consolidated and statutory financial statements.

8.3 ADDITIONAL FEES

KPMG additionally received fees of TCHF 141 (previous year: TCHF 11) for other services to the company.

8.4 SUPERVISORY AND CONTROL INSTRUMENTS PERTAINING TO THE AUDIT

The Audit Committee supervises and controls on behalf of the Board of Directors the performance and independence of the external auditors. It determines the targets of the audit and assesses the work of the external auditors and their fees. In addition, it reviews the audit result and monitors the implementation of the findings by the management.

In 2021, the Audit Committee and the external auditors met once to plan the auditing of the financial statements of the Group and its subsidiaries. In a second meeting, these financial statements, as well as the corresponding "Management Letter" formulated by external auditors, were reviewed and discussed in detail with the Audit Committee. In total, the Audit Committee had three meetings in the presence of the external auditors.

9. BLACKOUT PERIODS FOR TRADING

No members of Cicor's Board of Directors, Group Management, leadership team and employees of Cicor Management AG may make any purchase, sale or other transaction of Cicor securities during the following periods, irrespective of whether or not such relevant person is in possession of insider information:

- during the period beginning 15 days prior to half-year or year-end (i.e. 16 June inclusive and 17 December inclusive) and ending on the evening of the day of public announcement of the related semiannual or annual financial results (i.e. trading is authorized as from the morning of the day following the day of the public announcement). The day of public announcement of the semiannual or the annual financial results is published on Cicor's website under "investors". Financial results are usually published at 7:00 am CET.

The only exception to this rule is the exercise of corporate share actions for shares which are already owned.

10. INFORMATION **POLICY**

For the benefit of its shareholders and the public interested in the business activities of the company, Cicor Technologies Ltd. pursues an open and transparent information policy. In terms of periodical as well as ad hoc reporting, the company aims to quarantee equal treatment with respect to time as well as to content. The company has a clear policy to prevent insider dealings. The corresponding quidelines contain provisions regarding the handling of confidential information to which all persons concerned within and outside of the company are subject, as well as clear instructions regarding time and form of the respective publication.

From internal availability to approval of the semiannual or annual results by the Board, the company and its management refrain from communicating to the investing public any qualitative and quantitative statements and information which might give an indication as to the expected sales or results. After the Board meeting, in which the semiannual and annual reports are approved, the general public is informed in summary about the course of business by means of an ad hoc announcement.

Furthermore, the company informs its shareholders, the media, financial analysts and other interested parties by using the following publications and channels:

- annual and interim reports in accordance with Swiss GAAP FER;
- presentation of annual results;
- Shareholders' Meeting;
- press releases as well as publications of share price-sensitive facts (ad hoc publicity).

The 2022 Annual Shareholders' Meeting will be held on 12 April 2022. The interim report is planned to be published on 11 August 2022. For additional information about Cicor Technologies Ltd. and its subsidiaries, please visit the Group's website (www.cicor.com). Inter alia, previous annual reports and press releases can be found on

Responsible for investor relations is Alexander Hagemann, CEO, phone +41 71 913 73 00, investor@cicor.com.



REMUNERATION REPORT

Introduction	44
Remuneration system	44
Approval process	46
Remuneration during the year under review	47
Remuneration during the previous year	49
Payments to related parties	50
Loans	50
Report of the statutory auditor	51

INTRODUCTION

This remuneration report details Cicor's remuneration policy, covering all key elements and general principles and outlines the responsibilities with regard to planning, approval framework and implementation. It also contains detailed information on the remuneration of the Board of Directors and the Group Management for financial years 2021 and 2020.

This remuneration report meets the requirements of the Swiss Ordinance against Excessive Compensation in Listed Stock Companies (Verordnung gegen übermässige Vergütungen bei börsenkotierten Aktiengesellschaften, VegüV, which replaces Article 663bis of the Swiss Code of Obligations by the corresponding VegüV provisions) and Article 5 of the annex to the Directive on Information Relating to Corporate Governance (Corporate Governance Directive, DCG) of the SIX Swiss Exchange dated 13 December 2016, as well as the recommendations in art. 38 "Compensation report and transparency" of appendix 1 to the Swiss Code of Best Practice for Corporate Governance of economiesuisse.

2 REMUNERATION **SYSTEM**

PRINCIPLES OF REMUNERATION

The remuneration paid to members of the Group Management may comprise three components:

- fixed basic remuneration;
- variable performance-related compensation;
- individual allocation of company shares.

Members of the Board of Directors have no executive duties and receive a fixed salary, plus any compensation due to them for the performance of special duties that exceed the usual scope of their mandate.

BASIC REMUNERATION

The basic remuneration for the members of the Group Management may comprise a monthly salary, a lump sum for entertainment and car expenses, other benefits as per individual agreement and the relevant social security contributions. Other benefits as per individual agreement include contributions to professional development. The monthly salary is determined on a discretionary basis, taking into account the individual's duties, amount of responsibility, qualifications and experience required, as well as the actual external

market environment in relation to the entire remuneration system for the senior management of the Group. Cicor does not provide members of the Group Management or Board members with a company vehicle.

Members of the Board of Directors receive a fixed remuneration, which is dependent on their function and committee memberships.

SHORT-TERM INCENTIVE PLAN (STI-PLAN)

The STI-Plan is a simple and clear plan aimed at motivating managers and specialists to focus their efforts on specific financial and individual objectives. It promotes initiative and coordinated efforts and rewards the performance of individuals and the company. The STI-Plan for the Group Management consists of financial and individual objectives. Financial objectives include sales growth, EBIT and operating free cash flow and account for 85 %, and individual objectives for 15 % of the target amount. The Board of Directors approves the financial and the individual objectives of members of the Group Management and of all STI-Plan participants at their meeting at year-end for the following year. Financial targets are based on the annual budget and the payout is based on the actual financial results. A financial result on target entitles to a payout of 100 % of the target amount, at the lower threshold the payout is 50 %, below the lower threshold there is no payout. Upon achieving the financial or individual objectives, the maximum payout is capped at 150 % of the target amount. The Remuneration Committee (RC) confirms the overall STI-Plan payout based on the true performance taking into account the actual business and commercial environment. It makes a recommendation to the Board of Directors for a final decision in February. At this meeting, the RC also recommends to the Board of Directors, the aggregate maximum amount for variable performance-related compensation for the Group Management that is submitted to the Annual General Meeting of Shareholder's for approval.

For the Group Management, the weighted average payout for the STI-Plan 2021 is 114 % (2020: 17 %).

LONG-TERM INCENTIVE PLAN (LTI-PLAN)

For the Cicor Group, recruitment, motivation and long-term retention of top talent are key to achieving its goals. The Cicor longterm incentive plan (LTI-Plan) is the program designed to retain and motivate senior executives, highly skilled and other important employees by creating long-term performance incentives. The LTI-Plan is designed to reward Cicor executives and selected employees for their contribution to the company's long-term success and creation of shareholder value. The LTI-Plan thus links part of the annual performance-based remuneration of Cicor's management to the long-term development of the company.

In the context of the LTI-Plan, which rewards the relative increase in Total Shareholder Returns (TSR) of the Cicor Technologies Ltd. share compared to the TSR of selected benchmark companies, Performance Share Awards (PSAs) are allocated. TSR is a common measure used to evaluate stock performance. It is defined as the net share price change plus any dividends paid in a given period. The initial value for the measurement of the TSR corresponds to the Volume Weighted Average Price (VWAP) of the first 30 days of the first year. The end value corresponds to the VWAP of the last 30 days of the third year.

For the LTI-Plan 2021–2023, the initial value thus corresponds to the VWAP of the stock price of the trading days from 1 to 31 January 2021, and the final value of the LTI-Plan 2021–2023 thus corresponds to the VWAP of the share price of the trading days from 1 to 31 December 2023. The relative increase of the TSR of the Cicor Technologies Ltd. share compared to the TSR of corresponding peer companies is measured over a period of always three years (performance period). The right to receive a certain number of PSAs from the LTI-Plan generally arises — except in the case of change of control — only at the end of the vesting period. The performance period of the fifth LTI-Plan starts on 1 January 2021 and will end on 31 December 2023.

The vesting period, during which the plan participant merely has a non-binding entitlement to the allocated PSAs, is three years. The PSAs can also expire during the vesting period for reasons such as company affiliation, negative share price development or unsatisfactory company success. This vesting period may lapse in the event of change of control as well as personal disability or death. The vesting period of the fifth LTI-Plan starts on 1 May 2021 and will end on 1 May 2024. Each PSA represents a non-binding entitlement to Cicor Technologies Ltd. shares in dependence on the development of the Group. If the TSR of Cicor is within the top three of the benchmarked companies, a maximum of 200 % of the PSA target amount is converted into Cicor Technologies Ltd. shares. If ranked sixth within the benchmarked companies, the allocation is 100 %, if ranked eighth, the allocation is 80 % and if ranked eleventh and below, the allocation is 0 %. In between the thresholds, interpolation will be done. The peer group is reviewed every year by the Remuneration Committee and consists of: AT&S, Benchmark Electronics, Schweizer Electronic AG, Neways, Comet, ELMA, Gavazzi, LEM, Huber & Suhner, Kitron, Plexus Corp., Sanmina, Schaffner and Unimicron. The maximum payout at the end of the vesting period is limited to 200 % of the allocated PSAs. However, in justified cases, the Board of Directors may freely set this factor between 0 % and 200 %, for example, if the payout level is considered inappropriate in the light of the general development of the Group.

The allocation of the number of PSAs to the plan participants of each LTI-Plan is determined by the following criteria:

- The RC suggests the target amount for each planned participant to the Board of Directors.
- For the determination of the number of PSAs the defined target amount in Swiss Francs is divided by the VWAP of the Cicor share of the first ten trading days after publication of the year-end results of the past year.
- The number of PSAs allocated, multiplied by the weighted payout factors based on the achieved rank of Cicor's TSR at the end of the vesting period, determines the effective number of Cicor shares granted.

The assignment of the non-binding entitlement of the plan participant to the PSAs of the respective LTI-Plan takes place on 1 May of the first year of the corresponding LTI-Plan. The definitive allocation (vesting) of the PSAs of the concluded LTI-Plan takes place on 1 May after the end of the third year of the LTI-Plan vesting period.

Accordingly, the allocation of the non-binding entitlements of the LTI-Plan 2021 took place on 1 May 2021 (grant date) and the definitive allocation of the PSAs will take place on 1 May 2024 (vesting date). The vested shares carry full voting and dividend right from the moment of vesting and treasury shares can be used. The value of the allocated PSAs for the Group Management is included in the amount of the variable compensation of the Group Management approved every year by the Annual General Meeting of Shareholder's

On 1 May 2022, the vesting of the allocated PSA of the LTI-Plan 2019–2021 will take place. The relative increase in Total Shareholder Return (TSR) over the performance period was 34.71%, leading to rank ten within the peer group. The payout factor therefore is 27%, leading to a vesting of 488 shares per plan participant of the Group Management (488 in total).

EMPLOYMENT CONTRACTS AND SPECIAL BENEFITS

No member of the Group Management has an employment contract with a notice period of more than twelve months. None of these employment contracts involve any severance payments.

NUMBER OF EXTERNAL MANDATES AND FUNCTIONS

According to the Articles of Incorporation, Board members may not have or perform more than three mandates in other listed companies and not more than 15 in non-listed companies.

Members of the Group Management may not have or perform more than one mandate in another listed company and not more than three in non-listed companies.

Mandates or employment relationships with associated companies outside the Cicor Group that entail sitting on a management or administrative body or a function in executive management are deemed a single mandate under this provision.

- the total remuneration for the members of the Group Management and senior management members, including the achievement of individual targets for variable compensation for the past financial year at the beginning of the year, as well as new targets to be set for the current financial year;
- remuneration guidelines;
- the introduction of performance-related remuneration systems, including the introduction of share- and option-based remuneration systems;
- changes in pension schemes;
- additional benefits for employees;
- remuneration of the Board of Directors;
- compensation for additional duties of Board members;
- compensation for the various Board committees.

3 APPROVAL PROCESS

The remuneration system and the remuneration of the Group Management are established by the Remuneration Committee in consultation with the CEO and submitted to the Board of Directors for approval. The processes and responsibilities within Cicor are organized as follows:

CEO

The Group CEO supports the Remuneration Committee by proposing for discussion:

- the conditions of employment contracts for the Group Management and senior management members;
- the individual target achievement for the variable salary component at the beginning of the year;
- new targets to be determined for the current financial year for the Group Management and senior management.

BOARD OF DIRECTORS

The Board of Directors decides on all matters that are not, according to the law, Articles of Incorporation or organizational regulations, explicitly entrusted to another governing body of the company. In particular it approves, upon request by the Remuneration Committee:

- the conditions and remuneration set out in the employment contracts of the CEO, CFO and other members of the Group Management;
- total remuneration for members of the Group Management and the senior management, including variable compensation;
- remuneration guidelines;
- the introduction of performance-related remuneration systems, including the introduction of share- and option-based remuneration systems;
- changes in pension schemes;
- additional benefits for employees;
- remuneration of the Board of Directors;
- compensation for additional duties of Board members;
- appointment of members to the various Board committees, except the members of the Remuneration Committee, as well as their remuneration.

REMUNERATION COMMITTEE

The Remuneration Committee comprises one or more Board members.

It currently consists of:

- Daniel Frutig, Chairman (as from 15 April 2021)
- Andreas Dill (Chairman until 15 April 2021)
- Konstantin Ryzhkov (as from 16 July 2021)
- Rüdiger Merz (until 16 July 2021)

The Remuneration Committee reviews, evaluates and submits for approval to the entire Board:

 the conditions and remuneration set out in the employment contracts of the CEO, CFO and other members of the Group Management;

ANNUAL SHAREHOLDERS' MEETING

The Annual General Meeting of Shareholders' prospectively votes on the approval of the total remuneration amounts for the Board of Directors and the Group Management once a year. In addition, it can hold a consultative vote on the full remuneration report. If, after the remuneration has been prospectively approved by the Annual General Meeting of Shareholders', the Group Management is expanded or a member of the Group Management is promoted or replaced, there is, compliant to the Articles of Incorporation, an additional amount available. Such additional amount may not exceed 30 % of the previously approved total compensation amount per remuneration period and per member promoted or replaced.

4 REMUNERATION DURING 2021

Remuneration is reported in accordance with the principle of accrual.

BOARD OF DIRECTORS

Board members receive a fixed salary, paid in cash, as well as any compensation due to them for the performance of special duties that exceed the usual scope of their office.

Compensation Board of Directors 2021

in CHF 1 000	Remu- neration	STI-Plan	Pension fund	Social security contri- butions	Other	Consul- tancy fee	Total
Daniel Frutig ¹⁾							114
Andreas Dill	90		_	6			96
Erich Haefeli	84						84
Norma Corio ²⁾			_				12
Konstantin Ryzhkov ³⁾	15		_				15
Robert Demuth ⁴⁾	39		_	10			49
Rüdiger Merz ⁵⁾	13		_				13
Total current Board members	367			16			383
Total former Board members							
Total current and former Board members	367			16			383
Granted Compensation Board of Directors							
in CHF 1 000	Compensation reported in FY 2021	less compen- sation received from January 2021 to the AGM 2021	plus compen- sation accrued since January 2022 until the AGM 2022	Total compensation received in the period from the AGM 2021 to the AGM 2022	Amount approved by the AGM 2021 (for period AGM 2021 to AGM 2022)	Ratio of remuneration received (AGM to AGM) and approved remuneration	
	367	-102	106	371	400	93 %	

No other payments, services, payments in kind, premiums, guarantees or compensation were awarded.

¹⁾ Member of the Board of Directors from 15 April 2021.

²⁾ Member of the Board of Directors from 16 July 2021.

³⁾ Member of the Board of Directors from 16 July 2021.

⁴⁾ Member of the Board of Directors until 15 April 2021.

⁵⁾ Dr. Rüdiger Merz resigned from the Board of Directors of Cicor Group as of 16 July 2021.

GROUP MANAGEMENT

Compensation	Management	2021
Compensation	Management	2021

compensation rionagement 2021								
in CHF 1 000	Remu- neration	STI-Plan	LTI-Plan 2021–2023 (Effective value on grant date)	Pension fund	Social security contri- butions	Other	Consul- tancy fee	Total
Total current Management	820	423	200	127	57			1 627
Of which highest single compensation paid to:								
Alexander Hagemann	500	241	200	80	34			1 055
Total former Management								
Total current and former Management	820	423	200	127	57			1 627
Granted Compensation Management at Annual General Meeting of Share- holders' 2021								
in CHF 1 000	Remu- neration	STI-Plan	LTI-Plan (Target value)					
Total current Management	1 000	550	200					

The target STI 2021 for Alexander Hagemann is 40 % of the base salary, the target STI 2021 for all other members of the Group Management is 50 % of the base salary. The weighted average STI 2021 payout is 114 %.

No other payments, services, payments in kind, premiums, guarantees or compensation were awarded.

Allocated PSA to CEO and Group Management 2021

LTI-Plan	Participant	Date of approval by General Assembly	Date of assignment of entitlements (grant date)	Performance period	Vesting period	Number of allocated PSAs	Value at 100 % target fulfillment (excl. Social security) in CHF 1 000	Possible target fulfillment
2021-2023	Alexander Hagemann	15 April 2021	1 May 2021	1.1.2021- 31.12.2023	1.5.2021- 1.5.2024	3 746	200	0-200%
Total						3 746	200	

Vesting LTIP 2019 – 2021 for CEO and Group Management

LTI-Plan	Participant	Date of approval by General Assembly	Perfor- mance period	Vesting date	Number of allocated PSAs	Volume Weighted Average Price (VWAP) beginning	Volume Weighted Average Price (VWAP) end	Dividends during per- formance period	Share-	within benchmark companies	Payout factor based on rank	Number of allocated shares
2019 – 2021	Alexander Hagemann	16 April 2019	01.01.2019-31.12.2021	1 May 2022	1 809	41.42	52.30	3.50	34.71%	10	27 %	488
Total					1 809							488

5 REMUNERATION DURING 2020

BOARD OF DIRECTORS

Compensation	Board of	Directors	2020
--------------	----------	-----------	------

compensation board or birectors 2020							
in CHF 1 000	Remu- neration	STI-Plan	Pension fund	Social security contri- butions	Other	Consul- tancy fee	Total
Robert Demuth							70
Andreas Dill	57			2			59
Erich Haefeli	57	_	_	_	_	_	57
Total current Board members	181			5			186
Heinrich J. Essing							84
Total former Board members	84						84
Total current and former Board members	265			5			270
Granted compensation Board of Directors at Annual General Meeting of Shareholders' 2020							
in CHF 1 000	Remu- neration						
Total current Board members	300						

No other payments, services, payments in kind, premiums, guarantees or compensation were awarded.

GROUP MANAGEMENT

in CHF 1 000	Remu- neration	STI-Plan	LTI-Plan 2020 – 2022 (Effective value on grant date)	Pension fund	Social security contri- butions	Other	Consul- tancy fee	Total
Total current management	820	65	200	127	98			1 310
Of which highest single compensation paid to:								
Alexander Hagemann	500	29	100	80	55			764
Total former management								
Total current and former manage- ment	820	65	200	127	98			1 310
Granted Compensation management at Annual General Meeting of Share-holders' 2020								
in CHF 1 000	Remu- neration	STI-Plan	LTI-Plan (Target value)					
Total current management	1 000	550	200					

The target STI 2020 for Alexander Hagemann is 40 % of the base salary, the target STI 2020 for all other members of the Group Management is 50 % of the base salary. The weighted average STI 2020 payout is 17 %.

No other payments, services, payments in kind, premiums, guarantees or compensation were awarded.

Allocated PSA to CEO and Group Management 2020	

LTI-Plan			Participant	Date approv by Gener Assemb	al assignm al entitle	ent of	erformance period	Vesting period	alloca	ted target SAs (excl se	: 100 % fulfill- ment . Social ecurity) = 1 000	Possible target fulfillment
2020-2022			Alexander Hagemann		 20	2020	1.1.2020- 31.12.2022	1.5.2020- 1.5.2023)36	100	0%-200%
2020-2022			Patric Schoch	16 April 202	20 1 May	2020	1.1.2020- 31.12.2022	1.5.2020- 1.5.2023)36	100	0%-200%
Total									6 0)72	200	
Vesting LTI-F	Plan 2018–20 Participant	Date of Date of approval by General Assembly	Perfor- mance period	nagement Vesting date	Number of allocated PSAs	Volume Weighted Average Price (VWAP) beginning	Weighted Average Price (VWAP)	Dividends during per- formance period	increase in Total Share-	Rank achieved within benchmark companies	fa based	vout Number of ctor allocated d on shares ank
2018 – 2020	Alexander Hagemann	19 April 2018	1.1.218- 31.12.2020	1 May 2021	1 457	74.07	47.53	3.20	-31.51%	12)% -

6 PAYMENTS TO RELATED PARTIES

Patric

Schoch

2018 - 2020

Total

7 LOANS

47.53

No persons close to the Board of Directors or the Group Management were granted any loans of any kind, nor did they receive any remuneration.

1.1.2018-

1 May 2021

1 457

2 914

74.07

19 April 2018 31.12.2020

Cicor does not grant loans to Board members or to members of the Group Management.

3.20 -31.51%

12

0%



Report of the Statutory Auditor

To the General Meeting of Cicor Technologies Ltd., Boudry

We have audited the accompanying remuneration report of Cicor Technologies Ltd. for the year ended 31 December 2021. The audit was limited to the information according to articles 14 – 16 of the Ordinance against Excessive compensation in Stock Exchange Listed Companies contained in the sections 4 to 7 on pages 47 to 50 of the remuneration report.

Responsibility of the Board of Directors

The Board of Directors is responsible for the preparation and overall fair presentation of the remuneration report in accordance with Swiss law and the Ordinance against Excessive compensation in Stock Exchange Listed Companies (Ordinance). The Board of Directors is also responsible for designing the remuneration system and defining individual remuneration packages.

Auditor's Responsibility

Our responsibility is to express an opinion on the accompanying remuneration report. We conducted our audit in accordance with Swiss Auditing Standards. Those standards require that we comply with ethical requirements and plan and perform the audit to obtain reasonable assurance about whether the remuneration report complies with Swiss law and articles 14 – 16 of the Ordinance.

An audit involves performing procedures to obtain audit evidence on the disclosures made in the remuneration report with regard to compensation, loans and credits in accordance with articles 14 – 16 of the Ordinance. The procedures selected depend on the auditor's judgment, including the assessment of the risks of material misstatements in the remuneration report, whether due to fraud or error. This audit also includes evaluating the reasonableness of the methods applied to value components of remuneration, as well as assessing the overall presentation of the remuneration report.

We believe that the audit evidence we have obtained is sufficient and appropriate to provide a basis for our opinion.

Opinion

In our opinion, the remuneration report for the year ended 31 December 2021 of Cicor Technologies Ltd. complies with Swiss law and articles 14 – 16 of the Ordinance.

KPMG AG

Kurt Stocker Licensed Audit Expert Auditor in Charge David Grass Licensed Audit Expert

St. Gallen, 9 March 2022

KPMG AG, Bogenstrasse 7, CH-9001 St. Gallen

© 2022 KPMG AG, a Swiss corporation, is a subsidiary of KPMG Holding AG, which is a member firm of the KPMG global organization of independent member firms affiliated with KPMG International Limited, a private English company limited by guarantee. All rights reserved.



FINANCIAL REPORT

CICOR GROUP

CUNSULIDATED FINANCIAL STATEMENTS	54
Consolidated balance sheet	54
Consolidated income statement	55
Consolidated cash flow statement	56
Consolidated statement of changes in equity	57
NOTES 1-28	58
Report of the statutory auditor	82
CICOR TECHNOLOGIES LTD.	
FINANCIAL STATEMENTS	86
Balance sheet	86
Income statement	87
NOTES 1-4	88

CONSOLIDATED FINANCIAL STATEMENTS

CONSOLIDATED BALANCE SHEET

in CHF 1 000	Notes	31.12.2021	in %	31.12.2020	in %
Assets					
Property, plant and equipment	(5)	49 553	15.4	48 777	26.8
Intangible assets	(6)	68 547	21.3	920	0.5
Deferred tax assets	(11)	3 158	1.0	3 013	1.7
Non-current assets		121 258	37.7	52 710	29.0
Inventories	(7)	80 109	24.9	49 875	27.4
Trade accounts receivable	(8)	44 080	13.7	30 679	16.9
Other accounts receivable	(8)	5 924	1.8	4 520	2.5
Prepaid expenses and accruals		1 721	0.5	1 131	0.5
Cash and cash equivalents	(9)	68 797	21.4	43 135	23.7
Current assets		200 631	62.3	129 340	71.0
Total assets		321 889	100.0	182 050	100.0
Liabilities and shareholders' equity					
Share capital		30 695	9.5	29 022	15.9
Capital reserves		109 024	33.9	103 894	57.1
Treasury shares		-6	-0.0	-6	-0.0
Retained earnings		-43 156	-13.4	-50 864	- 27.9
Translation reserve		-7 670	-2.4	-5 712	-3.2
Total equity		88 887	27.6	76 334	41.9
Long-term provisions	(10)	3 596	1.1	3 471	1.9
Deferred tax liabilities	(11)	8 895	2.8	304	0.2
Long-term financial liabilities	(12)	114 502	35.6	53 436	29.4
Liabilities for post-employment benefits	(13)	1 906	0.6	1 932	1.0
Non-current liabilities		128 899	40.1	59 143	32.5
Short-term financial liabilities	(12)	15 354	4.8	3 316	1.8
Trade accounts payable		39 691	12.3	22 556	12.5
Other current liabilities	(14)	23 130	7.2	7 696	4.2
Accruals	(14)	13 355	4.1	9 378	5.2
Short-term provisions	(10)	12 067	3.7	3 178	1.7
Income tax payable		506	0.2	449	0.2
Current liabilities		104 103	32.3	46 573	25.6
Total liabilities		233 002	72.4	105 716	58.1
Total equity and liabilities		321 889	100.0	182 050	100.0

General remark to the notes of the consolidated financial statements: unless otherwise stated all amounts in CHF 1 000

CONSOLIDATED INCOME STATEMENT

in CHF 1 000	Notes	2021	in %	2020	in %
Net Sales	(4)	239 044	100.0	214 891	100.0
Other operating income		1 069	0.4	1 571	0.7
Change in inventory of finished and unfinished goods		2 517	1.1	-2 031	-0.9
Material costs		-126 323	-52.8	-110 185	-51.3
Personnel costs	(21)	-69 905	-29.2	-63 550	-29.6
Depreciation	(5)	-9 913	-4.1	-10 164	-4.7
Amortization	(6)	-1 005	-0.5	-347	-0.2
Other operating expenses	(23)	-23 280	-9.8	-21 334	-9.9
Operating profit (EBIT)		12 204	5.1	8 851	4.1
Financial income	(24)	4 287	1.8	4 703	2.2
Financial expenses	(24)	-6 281	-2.6	-7 158	-3.3
Profit before tax (EBT)		10 210	4.3	6 396	3.0
Income tax	(11)	-2 728	-1.2	-2 224	-1.1
Net profit		7 482	3.1	4 172	1.9
Earnings per share (in CHF)					
– basic and diluted	(19)	2.57		1.44	

CONSOLIDATED CASH FLOW STATEMENT

in CHF 1 000	Notes	2021	2020
Net profit		7 482	4 172
Depreciation	(5)	9 729	9 965
Impairment	(5) / (6)	184	199
Amortization	(6)	1 005	347
Interest income	(24)	-4	-32
Interest expenses	(24)	1 042	852
Tax Expenses	(11)	2 728	2 224
Increase in provisions		1 228	814
Other income that does not affect the fund		-35	-117
Subtotal before working capital changes		23 359	18 424
Increase in inventories		-20 896	-313
(Increase)/decrease in trade accounts receivable		-7 044	3 931
(Increase)/decrease in other current assets		-1445	463
Increase/(decrease) in trade accounts payable		6 281	-4 146
Increase/(decrease) in other current liabilities		12 780	-1 698
Increase in working capital		-10 324	-1 763
Income tax paid		-3 055	-2 129
Interest paid		-750	-758
Interest received		4	2
Net cash from operating activities		9 234	13 776
Purchase of property, plant and equipment		-7 790	-6 638
Proceeds from sale of property, plant and equipment		1	25
Purchase of intangible assets	(6)	-262	-11
Acquisition of subsidiaries net of cash acquired		-45 006	_
Net cash used in investing activities		-53 057	-6 624
Purchase of treasury shares	(18)		-216
Payment to shareholders from capital contribution reserves	(17)	-2 902	-4 339
Payment of finance lease liabilities		-38	_
Proceeds from borrowings short-term		502	_
Proceeds from borrowings long-term		76 534	12 306
Repayment of borrowings short-term		-3 304	-4 671
Net cash from financing activities		70 792	3 080
Currency translation effects on cash and cash equivalents		-1307	-757
Net increase in cash and cash equivalents		25 662	9 475
Cash and cash equivalents at the beginning of the period	(9)	43 135	33 660
Cash and cash equivalents at the end of the period	(9)	68 797	43 135

CONSOLIDATED STATEMENT OF CHANGES IN EQUITY

Share capital	Capital reserves	Treasury shares	Retained earnings	Translation reserve	Total equity
29 022	108 542	-299	-55 122	-3 338	78 805
			4 172		4 172
	-309	509	86		286
		-216			-216
	-4 339				-4 339
				-2 374	-2 374
29 022	103 894	-6	-50 864	-5 712	76 334
Share	Capital	Treasury	Retained	Translation	Total equity
29 022	103 894		-50 864		76 334
			7 482		7 482
1 673	8 032				9 705
			226		226
	-2 902				-2 902
				-1958	-1958
30 695	109 024	-6	-43 156	-7 670	88 887
	29 022 Share capital 29 022 1 673	capital reserves 29 022 108 542 -309 -4 339 29 022 103 894 Share capital reserves 29 022 103 894 1 673 8 032 -2 902	capital reserves shares 29 022 108 542 -299 -309 509 -216 -4 339 29 022 103 894 -6 Share capital reserves Treasury shares 29 022 103 894 -6 1 673 8 032 -2 902 -2 902	capital reserves shares earnings 29 022 108 542 -299 -55 122 4172 -309 509 86 -216 -216 -4 339 -6 -50 864 Share capital reserves shares Retained earnings 29 022 103 894 -6 -50 864 7 482 -50 864 -50 864	capital reserves shares earnings reserve 29 022 108 542 -299 -55 122 -3 338 4 172 -309 509 86 -216 -216 -216 -2 374 -2 374 -2 374 29 022 103 894 -6 -50 864 -5 712 Share capital reserves shares earnings Translation reserve 29 022 103 894 -6 -50 864 -5 712 7 482 -5 7482 -5 7482 -5 712 -2 902 -2 902 -1 958

NOTES TO THE CONSOLIDATED FINANCIAL STATEMENTS

1 CORPORATE INFORMATION

Cicor Technologies Ltd., Boudry, is a public company, the shares of which are traded on the Swiss Stock Exchange (SIX).

Cicor Group offers a seamless production and service chain for electronic components and systems — from development and engineering to large-scale manufacturing, after-sales service and product life cycle management. Mainly active in Europe, the USA and Asia, Cicor's main competences are:

- manufacture of PCBs and HDIs rigid, rigid-flexible and flexible
- hybrid manufacturing (thin-/thick-film, RF boards)
- quick-turn prototypes, small, medium and large series
- microelectronics assembly (SMD, wire bonding, flip chip, etc.)
- printed electronics
- outsourcing services for the manufacture of electronic modules, component groups and complete electronic products (EMS: Electronic Engineering and Manufacturing Services)

2 BASIS OF THE CONSOLIDATED FINANCIAL STATEMENTS

2.1 BASIS OF PREPARATION

Statement of compliance

The consolidated financial statements of Cicor Group are based on uniform accounting and valuation principles applicable to all subsidiaries of the Group. The consolidated financial statements have been prepared in accordance with Swiss GAAP FER (GAAP = Generally Accepted Accounting Principles / FER = Fachempfehlungen zur Rechnungslegung) and the requirements of the Swiss Code of Obligations.

The consolidated financial statements of Cicor Group for the year ended 31 December 2021 were authorized for issue on 9 March 2022 and are subject to approval at the Annual General Meeting of Shareholders' of 12 April 2022.

Basis of measurement

The consolidated financial statements have been prepared on an accrual basis under the historical cost convention except for derivative financial instruments which are measured at fair value.

Presentation currency

The consolidated financial statements are presented in Swiss francs (CHF)

2.2 SIGNIFICANT ACCOUNTING PRINCIPLES

Basis of consolidation

The consolidated financial statements comprise the financial statements of Cicor Technologies Ltd. and all subsidiaries which the parent company, directly or indirectly, controls either by holding more than 50 % of the voting rights or by otherwise having the power to govern their operating and financial policies. These subsidiaries are fully consolidated. The financial statements of subsidiaries are included in the consolidated financial statements from the date that control commences until the date that control ceases. A list of all subsidiaries is disclosed in note 3. Cicor does not hold any subsidiaries, investments, assets or liabilities which are not fully consolidated within the financial statements of the Cicor Group.

Upon the loss of control, the Group derecognizes the assets and liabilities of the subsidiary, any non-controlling interests and the other components of equity related to the subsidiary. Any surplus or deficit arising on the loss of control is recognized in profit or loss. Non-controlling interests in equity and profit are shown separately. Changes in the Group's interest that do not result in a loss of control are accounted for as equity transactions. The carrying amounts of the Group's interests and the non-controlling interests are adjusted to reflect the changes in their relative interests in the subsidiaries. Any difference between the amount by which the non-controlling interests are adjusted and the fair value of the consideration paid or received is recognized directly in equity and attributed to owners of the Group. Intercompany balances, transactions and profits are eliminated on consolidation.

Purchase method

Acquisitions of subsidiaries and businesses are accounted for using the purchase method. The consideration paid plus directly attributable transaction costs for each acquisition are eliminated at the date of acquisition against the fair value of the net assets acquired, determined based on uniform accounting policies. Any excess of the consideration transferred over the net assets acquired is recognized as goodwill. Goodwill is amortized over five years.

Foreign currency conversion

Transactions in foreign currencies are converted at the rate of exchange as of the transaction date. Gains and losses from foreign currency transactions and from converting year-end foreign currency balances are recognized in the income statement.

Foreign exchange differences on long-term loans to foreign operations with equity characteristics, where a repayment is neither likely nor planned, are recognized in equity.

The financial statements of subsidiaries that report in foreign currencies are translated into Swiss francs as follows:

- balance sheet items: at year-end exchange rates,
- income statement and cash flow statement items: at average exchange rates for the year,
- equity is translated at historical rates.

The translation differences resulting from the conversion of financial statements denominated in foreign currencies are directly charged to equity. At the date of sale of a foreign subsidiary, the respective cumulative foreign currency translation differences are recognized in profit or loss.

Foreign exchange rates		2021	2020
Closing	EUR	1.0365	1.0845
	USD	0.9152	0.8829
	GBP	1.2347	1.1989
	RON	0.2094	0.2226
	SGD	0.6768	0.6667
	CNY	0.1436	0.1353
Average	EUR	1.0814	1.0702
	USD	0.9140	0.9391
	GBP	1.2573	1.2045
	RON	0.2198	0.2213
	SGD	0.6803	0.6807
	CNY	0.1417	0.1361

Segment information

Segment information presented is based on the internal reporting regularly provided to the Board of Directors. This reporting includes discrete financial information for the two divisions Advanced Microelectronics and Substrates (AMS) and Electronic Solutions (ES) which were identified as the two segments of the Group.

Property, plant and equipment

Items of property, plant and equipment are individually measured at cost less accumulated depreciation and accumulated impairment losses. Depreciation is computed on a straight-line basis over the estimated useful life of the assets as follows:

Land*	
Buildings	25 – 50 years
Leasehold Improvements	max 10 years
Machinery	3–10 years
Furniture	5–15 years
Equipment	3–10 years
Vehicles	4 years

^{*} Land is not depreciated as it is deemed to have an indefinite life.

When parts of an item of property, plant and equipment have different useful lives, they are accounted for as separate items (major components) of property, plant and equipment.

Subsequent expenditure is capitalized if the market value or the value in use or the useful live of the respective item of property, plant and equipment has increased substantially.

Goodwill

Goodwill represents the excess of the consideration transferred over the Group's interest in the net of the identifiable assets acquired and the liabilities assumed measured at acquisition date fair value. Subsequently, goodwill is measured at cost less accumulated amortization and accumulated impairment losses. Goodwill is amortized over five years. Additionally, a yearly impairment test is conducted.

Other intangible assets

Other intangible assets are measured at cost less accumulated amortization and accumulated impairment losses. Amortization is computed on a straight-line basis over the estimated useful life of the asset (between one and five years, in justified cases twenty years at the most).

Impairment of assets

Property, plant and equipment as well as intangible assets are reviewed for impairment whenever events or changes in circumstances indicate that the carrying amount of the asset may not be recoverable. If such indication exists, then the asset's recoverable amount is estimated.

An impairment loss is recognized in profit or loss when the carrying amount of an asset exceeds its estimated recoverable amount. The recoverable amount of an asset or a group of assets is the greater of its value in use and its net selling price. In assessing value in use, the estimated future cash flows from continuing use of an asset or a group of assets that are largely independent of cash flows of other assets are discounted to their present value using a pretax discount rate that reflects current market assessments of the time value of money and the risks specific to the asset. The relevant cash flows are based on the most recent business plans of these cash-generating units (period of three years) and the assumptions therein concerning development of prices, markets and market shares. Impairment losses recognized in respect of cash-generating units are allocated first to reduce the carrying amount of any goodwill allocated to the units and then to reduce the carrying amounts of the other assets in the unit (group of units) on a pro rata basis. Assets for which an impairment loss was recognized are reviewed at each reporting date for any indications that the loss has decreased or no longer exists. An impairment loss is reversed only if there has been a change in the estimates used to determine the recoverable amount. The reversal is limited to the amount that would have been determined, net of depreciation or amortization, if no impairment had been recognized. Such reversal is recognized in profit or loss. Impairment losses on goodwill are not reversed.

Leasing agreements

Fixed assets acquired under leasing contracts where both the risks and rewards of ownership are substantially transferred to Cicor, are classified as finance leases. Such assets are recorded at the lower of the estimated net present value of future lease payments and the estimated fair value of the asset at the inception of the lease. Assets under finance leases are fully amortized over the shorter of the lease term and its useful life. The corresponding lease obligations, excluding finance charges, are included in either short- or long-term financial liabilities. Lease installments are divided into an interest and a redemption component.

Operating lease payments are recognized as an expense in profit or loss on a straight-line basis over the lease term.

Inventories

Inventories are valued at the lower of purchase or manufacturing costs and fair value less cost to sell. Costs for raw material are measured according to the weighted average cost method. Cost of work in progress and finished goods include materials, related manufacturing labor and related overheads. Concerning work in progress, estimated losses correspond to the negative difference between the net selling price and the estimated costs until finalization of work in progress.

Trade accounts receivable

Trade accounts receivable are measured at nominal value less necessary allowances for bad debts. The Group establishes an allowance for impairment that represents its estimate of incurred losses in respect of trade accounts receivables. The main components of this allowance are a specific loss component that relates to individually significant exposure and a collective loss component established for groups of assets with similar risk characteristics in respect of losses that have been incurred, but not yet identified. The collective loss allowance is determined based on historical data of payment statistics for similar receivables.

Cash and cash equivalents

Cash and cash equivalents are stated at amortized costs and include cash on hand, postal and bank accounts at sight and time deposits with maturities at the balance sheet date of 90 days or less.

Bank borrowings, trade and other liabilities

Non-derivative financial liabilities are initially recognized at fair value less any attributable transaction costs and are subsequently measured at amortized cost.

Provisions

Provisions are recognized when:

- the Group has a present legal or constructive obligation as a result of past events;
- it is probable that resources are needed to extinguish the obligation;
- the amount of the obligation can be estimated in a reliable way.

A provision is recognized for expected warranty claims on products based on past experience of the level of repairs and returns.

Government grants

Government grants are recognized as income over the periods matching the related costs, which they are intended to compensate on a systematic basis. Government grants are only recognized when there is reasonable assurance that the company will comply with the conditions attached to them and that the grants will be received.

Income taxes

Income tax is recognized in profit or loss except to the extent that it relates to items recognized directly in equity, in which case it is recognized in equity. Current income taxes are accrued based on taxable income of the current year. The tax rates and tax laws used to compute the amount are those that are enacted or substantially enacted at the reporting date. Deferred income tax assets and liabilities are recognized for all temporary differences between the tax and accounting bases of assets and liabilities at the reporting date using the liability method.

Deferred income taxes are measured at the tax rates that are expected to apply in the period when the asset is realized or the liability is settled.

Deferred tax assets arising from tax loss carryforwards and deductible temporary differences are capitalized only if it is probable that they can be used to be offset against future taxable profits.

Derivative financial instruments

Derivative financial instruments for hedging purposes of balance sheet items are stated at fair value upon conclusion of the contract and are shown under other accounts receivable respectively other current liabilities. Subsequently, the derivative financial instruments are valued at market value at each end of period whereas non-realized gains and losses are recognized in the financial result. The market values of the derivative financial instruments are derived from the market prices at the end of the period.

To hedge currency risks, the Group can make use of foreign exchange forwards.

Pension plans

Cicor maintains several pension plans for employees in Switzerland, Germany and the United Kingdom. A liability is recognized if a pension plan has an underfunding and there is an economic obligation for Cicor to pay additional contribution. The assessment of whether there is an obligation is made using the recognition criteria for provisions. For Swiss plans, the measurement of the liability is based on the financial statements of the pension plan prepared in accordance with FER 26 and for German plans, this is based on an actuarial calculation. Employer contribution reserves are always recognized as an asset.

Changes in the economic obligation, the employer contribution reserves and the contributions incurred for the period are recognized in personnel costs in the income statement.

Earnings per share

Basic earnings per share are calculated by dividing net profit excluding non-controlling interests by the weighted average number of shares outstanding during the reporting period. Diluted earnings per share include all potentially dilutive effects.

Treasury shares

When share capital is repurchased, the amount of the consideration paid, which includes directly attributable costs, is recognized net of any tax effects as a deduction from capital reserves. Repurchased shares are classified as treasury shares and are presented as a deduction from total equity. When treasury shares are sold or reissued subsequently the resulting gain or loss on the transaction is recognized in capital reserves.

Share-based payments

The grant date fair value of Performance Share Awards (PSAs) granted to employees is recognized as an expense, with a corresponding increase in equity, over the vesting period of the awards. The amount recognized as an expense is adjusted to reflect the number of awards for which the related service condition is expected to be met. The grant date fair value is measured to reflect non-market conditions and there is no true-up for the differences between expected and actual outcomes.

Revenue recognition

Revenue from the sale of products comprises all revenues that are derived from sales of products to third parties after deduction of price rebates and value-added tax. Revenues from the sale of products are recognized when the significant risks and rewards of ownership of the goods have passed to the buyer, usually on delivery of the products.

Revenues from engineering and consulting services are recognized in the accounting period in which the services are rendered. Bad debt losses are included in net sales.

Research and development costs

Research costs are expensed as incurred. An intangible asset arising from development expenditure on an individual project is recognized only when a future benefit is expected, costs can be measured reliably, the asset is controlled by the organization and the resources needed to complete the asset are/will be made available. Additionally, the Group has to demonstrate the technical feasibility, the availability of resources and its intention of completing the project so that it will be available for use or sale.

Capitalized development cost is measured at cost less accumulated amortization and accumulated impairment losses.

3 SCOPE OF CONSOLIDATION

in local currency 1 000	Currency	2021 Nominal share capital	Participation in %	2020 Nominal share capital	Participation in %
Cicor Technologies Ltd, Boudry/Switzerland	CHF	30 695	100	29 021	100
Holding/Finance					
Cicorel SA, Boudry/Switzerland*	CHF	8 000	100	8 000	100
Engineering/Production/Sales/Distribution					
Reinhardt Microtech AG, Wangs/Switzerland*	CHF	1 800	100	1 800	100
Engineering/Production/Sales/Distribution					
Reinhardt Microtech GmbH, Ulm/Germany	EUR	500	100	500	100
Engineering/Production/Sales/Distribution					
RHe Microsystems GmbH, Radeberg/Germany*	EUR	216	100	216	100
Engineering/Production/Sales/Distribution					
Electronicparc Holding AG, Bronschhofen (Wil)/Switzerland*	CHF	23 271	100	23 271	100
Holding/Finance					
Swisstronics Contract Manufacturing AG, Bronschhofen (Wil)/Switzerland	CHF	3 000	100	3000	100
Engineering/Production/Sales/Distribution					
Systronics SRL, Arad/Romania	RON	5 145	100	5 145	100
Production/Sales					
Systel Italia SRL, Milano/Italy	EUR	n/a	n/a	10	100
Sales/Distribution					
Axis EMS Heights Ltd., Milton Keynes / United Kingdom*	GBP	141	100	n/a	n/a
Holding/Finance					
Axis EMS Group Ltd., Milton Keynes / United Kingdom	GBP	264	100	n/a	n/a
Holding/Finance					
Axis EMS Holdings Ltd., Milton Keynes / United Kingdom	GBP	885	100	n/a	n/a
Holding/Finance					
Axis Electronics Ltd., Milton Keynes / United Kingdom	GBP	10	100	n/a	n/a
Engineering/Production/Sales/Distribution					
ESG Holding Pte Ltd., Singapore*	SGD	1 896	100	1 896	100
Holding/Finance					
Cicor Asia Pte Ltd., Singapore	SGD	2 000	100	2 000	100
Sales/Distribution					
PT Cicor Panatec, Batam/Indonesia	USD	300	100	300	100
Production					
Brant Rock Enterprises Corporation, British Virgin Islands	USD	10	100	10	100
Holding/Finance					
Cicor Anam Ltd., Anam/Vietnam	USD	1 500	100	1 500	100
Production					
Suzhou Cicor Technology Co. Ltd., China	CNY	39 432	100	39 432	100
Production					
Cicor Americas Inc., USA*	USD	10	100	10	100
Sales/Distribution					
Cicor Management AG, Bronschhofen (Wil) / Switzerland*	CHF	250	100	250	100
Management Services					

^{*} Directly held subsidiaries of Cicor Technologies Ltd.

Change in scope of consolidation

As of 30 November 2021, Cicor Technologies Ltd. acquired 100% of the shares of Axis EMS Heights Ltd. with its directly/indirectly held subsidiaries Axis EMS Group Ltd., Axis EMS Holdings Ltd. and Axis Electronics Ltd., all in Milton Keynes, United Kingdom. The most important balance sheet positions as per acquisition date are shown in the table below.

in CHF 1 000	2021
Cash paid	54 071
Direct costs related to acquisition	2 179
Purchase considerations cash	56 250
Capital increase	9 705
Earn-out	8 858
Issuance stamp tax and securities transfer tax	326
Purchase considerations non-cash	18 889
Total purchase considerations	75 139
less: Fair value of net assets acquired	
Goodwill	25 233
Cash and cash equivalents	11 244
Trade accounts receivable	7 079
Inventories	10 563
Property, plant and equipment	3 093
Intangible assets	43 617
Trade payables	-11 605
Other current liabilities	-4 535
Short-term financial liabilities	-354
Long-term financial liabilities	
Short-term provision	
Deferred Tax liabilities	-8 684
Total fair value of net assets acquired	49 906
Purchase considerations cash	56 250
less: Cash and cash equivalent acquired	-11 244
Cash outflow on acquisition during the year	45 006

The Goodwill resulting from the acquisition amounts to TCHF 25 233 and will be amortized over five years.

4 SEGMENT REPORTING

2021 in CHF 1 000	AMS Division 2021	ES Division 2021	Total reportable segments 2021	Corporate and eliminations 2021	Consolidated 2021
Income statement					
Net sales to external customers	58 428	180 616	239 044		239 044
Intersegment sales	250	587	837	-837	
Segment result before depreciation and amortization (EBITDA)	10 263	15 780	26 043	-2 921	23 122
Segment result (EBIT)	5 898	9 232	15 130	-2 926	12 204
Balance sheet	31.12.2021	31.12.2021	31.12.2021	31.12.2021	31.12.2021
Intangible segment assets		68 547	68 547		68 547
Other than intangible segment assets	54 262	172 092	226 354	26 988	253 342
Segment assets	54 262	240 639	294 901	26 988	321 889
Segment liabilities	30 161	116 982	147 143	85 859	233 002
Other segment information	2021	2021	2021	2021	2021
Depreciation and amortization	4 365	6 548	10 913		10 918
Capital expenditures for property, plant and equipment	3 313	5 310	8 623		8 623
2020 in CHF 1 000	AMS Division 2020	ES Division 2020	Total reportable segments 2020	Corporate and eliminations 2020	Consolidated 2020
Income statement					
Net sales to external customers	52 317	162 574	214 891		214 891
Intersegment sales	204	481	685	-685	
Segment result before depreciation and amortization (EBITDA)	7 352	13 621	20 973	-1 611	19 362
Segment result (EBIT)	2 795	7 677	10 472	-1 621	8 851
Balance sheet	31.12.2020	31.12.2020	31.12.2020	31.12.2020	31.12.2020
Intangible segment assets		917	917	3	920
Other than intangible segment assets	54 722	115 873	170 595	10 535	181 130
Segment assets	54 722	116 790	171 512	10 538	182 050
Segment liabilities	34 152	71 304	105 456	260	105 716
Other segment information	2020	2020	2020	2020	2020
Depreciation and amortization	4 557	5 944	10 501	10	10 511
Capital expenditures for property, plant and equipment	2 347	2 725	5 072		5 072

Cicor defines its reportable segments based on the internal reporting to its Board of Directors. They base their strategic and operational decisions on these monthly distributed reports, which include the aggregated financial data for the Group and for the divisions. The two divisions, AMS and ES, have been identified as the two reportable segments. The AMS Division supplies printed circuit boards and thin- and thick-film coating technologies as well as a wide range of microelectronic manufacturing capabilities to

different industries whereas the ES Division provides electronic manufacturing services from product development to volume production and after-sales service.

For internal reporting and therefore the segment reporting, the applied principles of accounting and valuation are the same as in the consolidated financial statements. Intersegment sales are recognized at arm's length.

in CHF 1 000	2021	2020
Reconciliation of total reportable segment result		
Total reportable segment result (EBIT)	15 130	10 472
Other corporate expenses	-2 926	-1 621
Financial income	4 287	4 703
Financial expenses	-6 281	-7 158
Consolidated profit before tax	10 210	6 396

Other corporate expenses contain stewardship costs and costs related to the listing at the Swiss Stock Exchange (SIX).

Entity-wide information

in CHF 1 000	31.12.2021	%	31.12.2020	%
Sales by export region				
Switzerland	65 798	27.5	65 587	30.5
Europe (without Switzerland)	113 705	47.6	99 620	46.4
Asia	44 558	18.6	35 894	16.7
America	13 189	5.5	11 891	5.5
Other	1 794	0.8	1 899	0.9
Total	239 044	100.0	214 891	100.0
Sales by industry				
Aerospace & defence	22 605	9.5	18 824	8.8
Communication	2 873	1.2	4 258	2.0
Industrial	103 772	43.4	93 971	43.7
Medical	64 603	27.0	60 635	28.2
Automotive & transport	18 752	7.8	19 117	8.9
Watches & consumer	25 525	10.7	17 542	8.2
Other	914	0.4	544	0.2
Total	239 044	100.0	214 891	100.0
Sales by production region				
Switzerland	99 169	41.5	89 139	41.5
Europe (without Switzerland)	91 870	38.4	79 528	37.0
Asia	48 005	20.1	46 224	21.5
Total	239 044	100.0	214 891	100.0

Major customers

Cicor Group's biggest customer contributes less than 8% (2020: less than 6%) to the Group's consolidated sales. In 2021, about 42% (2020: about 40%) of total Group net sales can be attributed to the Group's top ten clients.

5 PROPERTY, PLANT AND EQUIPMENT

2021 in CHF 1 000	Land and buildings	Machinery	Furniture and equipment	Other equipment	Assets under construction	Total
Acquisition costs						
Balance at 1 January 2021	38 842	96 531	9 254	1330	394	146 351
Additions*)	110	5 937	699	275	1 602	8 623
Disposals	-20	-9 598	-459	-11	_	-10 088
Reclassifications	13	95	19	-	-211	-84
Business combinations	10	2 175	831	77	-	3 093
Translation adjustment	-697	-868	-133	-26	-30	-1 754
Balance at 31 December 2021	38 258	94 272	10 211	1 645	1755	146 141
Accumulated depreciation						
Balance at 1 January 2021	-19 306	-70 461	-6 939	-868		-97 574
Depreciation	-2 022	-6 655	-940	-112		-9 729
Impairment	-34	-145	-4	-1		-184
Disposals	20	9 597	459	11	_	10 087
Reclassification		_		_	_	_
Translation adjustment	34	669	88	21	_	812
Balance at 31 December 2021	-21 308	-66 995	-7 336	-949	_	-96 588
Net book value						
1 January 2021	19 536	26 070	2 315	462	394	48 777
31 December 2021	16 950	27 277	2 875	696	1 755	49 553
thereof net book value of assets under financial lease		1 400		38		1438
Net book value of pledged assets		1 400		38		1 438
Addition of assets under financial lease		_	_	_	_	_

^{*}Of the additions in fixed assets, CHF 1.2 million have not been paid as at 31 December 2021.

In 2021, Cicor invested CHF 5.9 million in machinery. The most significant investments were undertaken in Bronschhofen, Arad, Thuan An City and Radeberg. The biggest investment thereof was a placement line in Bronschhofen. The assets under construction are equipment whose installation has not yet been completed.

2020 in CHF 1 000	Land and buildings	Machinery	Furniture and equipment	Other equipment	Assets under construction	Total
Acquisition costs						
Balance at 1 January 2020	38 447	94 352	8 602	1 135	2 797	145 333
Additions*)	506	3 120	923	176	347	5 072
Disposals		-1155	-245	-2	_	-1 402
Reclassifications	553	1 989	93	45	-2 680	_
Translation adjustment	-664	-1775	-119	-24	-70	-2 652
Balance at 31 December 2020	38 842	96 531	9 254	1 330	394	146 351
Accumulated depreciation						
Balance at 1 January 2020		-65 803	-6 371	-723	_	-90 406
Depreciation	-2 125	-6 750	-966	-124	_	-9 965
Impairment		-198	-1	_	_	-199
Disposals		1 155	243	2	_	1 400
Reclassification	-3	-14	53	-36	_	_
Translation adjustment	331	1 149	103	13	_	1 596
Balance at 31 December 2020	-19 306	-70 461	-6 939	-868		-97 574
Net book value		·				
1 January 2020	20 938	28 549	2 231	412	2 797	54 927
31 December 2020	19 536	26 070	2 315	462	394	48 777
thereof net book value of assets under financial lease					_	_
Net book value of pledged assets						1 586
Addition of assets under financial lease						

^{*}Of the additions in fixed assets, CHF 0.4 million have not been paid as at 31 December 2020.

In 2020, Cicor invested CHF 3.1 million in machinery. The most significant investments were undertaken in Bronschhofen, Wangs, Batam, Arad and Boudry. The biggest investment thereof was the laser trimmer in Wangs. The assets under construction are equipment whose installation has not yet been completed.

6 INTANGIBLE ASSETS

2021 in CHF 1 000	Goodwill	Brand	Technology	Clients	Other	Total
Acquisition costs						
Balance at 1 January 2021	96 136	6 711	7 419	3 176	2 871	116 313
Additions			_	_	262	262
Disposal			_		-13	-13
Reclassification		_	_	_	84	84
Business combinations	25 233	4 190		34 858	4 569	68 850
Translation adjustment	-439	-12	-42		-31	-618
Balance at 31 December 2021	120 930	10 889	7 377	37 940	7 742	184 878
Accumulated amortization						
Balance at 1 January 2021		-6 711		-3 176	-1 951	-115 393
Amortization	-420	-24	_	-197	-364	-1005
Disposal		_	_	_	13	13
Translation adjustment	-8	1	42	3	16	54
Balance at 31 December 2021	-96 564	-6 734	-7 377	-3 370	-2 286	-116 331
Net book value						
1 January 2021					920	920
31 December 2021	24 366	4 155		34 570	5 456	68 547
2020						
2020 in CHF 1 000	Goodwill	Brand	Technology	Clients	Other	Total
Acquisition costs						
Balance at 1 January 2020	96 179	6 711	7 421	3 176	2 956	116 443
Additions					11	11
Disposal						
Reclassification						
Translation adjustment					<u>-96</u>	- 141
Balance at 31 December 2020	96 136	6 711	7 419	3 176	2 871	116 313
Accumulated amortization						
Balance at 1 January 2020		-6 711	-7 296	-3 176	-1756	-115 118
Amortization		_	-123	_	-224	-347
Disposal		_	_	-	_	_
Translation adjustment	43	_	_	_	29	72
Balance at 31 December 2020	-96 136	-6 711	-7 419	-3 176	-1 951	-115 393
Net book value						
Net book value 1 January 2020			125		1 200	1 325

7 INVENTORIES

in CHF 1 000	31.12.2021	31.12.2020
Net value of raw materials	53 969	26 252
Net value of work in progress	18 348	14 819
Net value of finished goods	7 792	8 804
Total inventories	80 109	49 875
(Decrease)/increase in inventory allowance	838	-326

8 TRADE ACCOUNTS RECEIVABLE AND OTHER ACCOUNTS RECEIVABLE

in CHF 1 000	31.12.2021	31.12.2020
Trade accounts receivable (gross)	44 616	31 185
Allowance for bad debts	-536	-506
Total trade accounts receivable	44 080	30 679

Ageing of trade accounts receivable

in CHF 1 000	31.12.2021 Gross	31.12.2021 Allowance	31.12.2020 Gross	31.12.2020 Allowance
Not yet due	38 525		25 449	_
Overdue 0–45 days	5 085		4 558	_
Overdue 46–90 days	285		185	-1
Overdue 91–180 days	79		409	-43
Overdue 181 – 360 days	127	-21	225	-103
Overdue more than 360 days	515	-515	359	-359
Total trade accounts receivable	44 616	-536	31 185	-506

Movement in the allowance for impairment for trade accounts receivable

Allowance increase Utilization/consumption		
Allowance increase Utilization / consumption		
Utilization/consumption -	458	473
	51	287
Powersal of allowance	-30	-257
reservation allowance	-68	-45
Balance as of 31 December	411	458
Collective allowance		
Balance as of 1 January	48	33
Change in allowance	77	15
Balance as of 31 December	125	48

Other accounts receivable

in CHF 1 000	31.12.2021	31.12.2020
Receivables on bullion dealers' accounts	406	169
Value-added taxes	1 118	501
Other	4 400	3 850
Total other accounts receivable	5 924	4 520

9 CASH AND CASH EQUIVALENTS

in CHF 1 000	31.12.2021	31.12.2020
Bank accounts	68 797	43 135
Total cash and cash equivalents	68 797	43 135

Cicor Technologies' banking partners are first-rate Swiss, German, English and Romanian banks. Cash earns interest at floating rates of -0.75 % (CHF), -0.5 % (EUR), and 0.00 % (USD).

10 PROVISIONS

2021 in CHF 1 000	Warranties	Other	Total provisions	Deferred taxes	Total provisions and deferred taxes
Balance at 1 January 2021	3 504	3 145	6 649	304	6 953
Additional provisions	1 146	10 265	11 411	33	11 444
Unused amounts reversed	-1 214	-270	-1 484	-126	-1 610
Amount used	-94	-765	-859	_	-859
Business combinations		_	56	8 684	8 740
Translation adjustments		-45	-110		-110
Balance at 31 December 2021	3 333	12 330	15 663	8 895	24 558
thereof short-term provisions	1355	10 712	12 067		
thereof long-term provisions	1 978	1 618	3 596		
2020 in CHF 1 000	Warranties	Other	Total provisions	Deferred taxes	Total provisions and deferred taxes
Balance at 1 January 2020	2 989	2 894	5 883	385	6 268
Additional provisions	1 439	1 221	2 660	2	2 662
Unused amounts reversed	-625	- 171	-796	-83	-879
Amount used	-264	-786	-1 050		-1 050
Translation adjustments	-35	-13	-48	_	-48
Balance at 31 December 2020	3 504	3 145	6 649	304	6 953
thereof short-term provisions	1 644	1 534	3 178		
thereof long-term provisions	1 860	1 611	3 471		

Warranty provisions are recognized for warranty claims on products sold. The additional provisions in 2021 were based on several smaller cases.

As per 31 December, other provisions consist mainly of an earn-out amount in connection to the purchase of Axis EMS Heights Ltd.in the amount of TCHF 8,858, jubilee benefits (2021: TCHF 871, 2020: TCHF 840) and rebuilding costs (2021: TCHF 455, 2020: TCHF 454).

11 TAXES

Major components of tax expense

in CHF 1 000	2021	2020
Current income taxes	3 274	2 605
Income tax for prior years	-247	-151
Deferred tax	-299	-230
Total tax expense	2 728	2 224

Deferred tax assets and liabilities

in CHF 1 000	31.12.2021 Assets	31.12.2021 Liabilities	31.12.2020 Assets	31.12.2020 Liabilities
Deferred taxes on intangible assets		8 236	1	_
Deferred taxes on property, plant and equipment	141	446	80	29
Deferred taxes on inventory	766	116	699	119
Deferred taxes on other assets	434	470	70	238
Deferred taxes on accruals	237	177	230	38
Deferred taxes on other liabilities	1738	1 337	441	99
Total	3 316	10 782	1 521	523
Deferred taxes on loss carried forward	1729	_	1 711	_
Offset of assets and liabilities	-1887	-1887	-219	-219
Total deferred tax assets and liabilities	3 158	8 895	3 013	304

The Group average tax rate for the calculation of the deferred income taxes is 17.3 % (2020: 16.9 %).

Reconciliation of current income taxes and deferred taxes

in CHF 1 000	2021	2020
Profit before tax	10 210	6 396
Weighted average income tax in %	19.5 %	24.8 %
Expected income tax expense/(income)	1 991	1 586
Current year losses for which no deferred tax asset is recognized	144	219
Recognition of tax assets on previously unrecognized tax losses		-249
Derecognition of tax assets on previously recognized tax losses	168	640
Effect of non-deductible expenses	845	267
Adjustments for current tax of prior periods	-245	-151
Other adjustments	-4	-88
Effective income taxes	2 728	2 224
Effective income taxes in % of profit before tax	26.7 %	34.8 %

Tax loss carried forward for which no deferred tax assets have been capitalized

in CHF 1 000	31.12.2021	31.12.2020
Tax loss carried forward expiring in 1 to 3 years	6 320	2 289
Tax loss carried forward expiring in more than 3 years	2 379	5 662

Since the Group operates in various tax jurisdictions, its average expected tax rate is calculated as a weighted average of the tax rates in these jurisdictions. This rate changes from year to year due to changes in the mix of the Group's taxable income and changes in local tax rates.

Tax losses carried forward are capitalized where the possibility of using them is high.

12 FINANCIAL LIABILITIES

Long-term financial liabilities

in CHF 1 000	31.12.2021	31.12.2020
Financial leases	426	5
Borrowings, long-term	114 076	53 431
Total long-term financial liabilities	114 502	53 436

Short-term financial liabilities

in CHF 1 000	31.12.2021	31.12.2020
Bank borrowings, short-term	_	1 308
Short-term portion of long-term borrowings	15 000	2 000
Financial leases	354	8
Total short-term financial liabilities	15 354	3 316

Maturity of financial liabilities

in CHF 1 000	31.12.2021	31.12.2020
Within 1 year	15 354	3 316
Within 2 to 5 years	114 502	53 436
Over 5 years		_
Total financial debts	129 856	56 752

Repayments of financial liabilities

2021	Interest rate	2022*	2023*	2024*	2025*	2026*	2027 and after*
CHF 155.0 million revolving credit line and acquisition credit line	1.1%	15 000	15 000	15 000	84 076	_	_
EUR 5.0 million revolving credit line	1.0 %				_	_	
Leasing	n/a	354	276	150	_	_	
Total		15 354	15 276	15 150	84 076	_	_
2020	Interest rate	2021*	2022*	2023*	2024*	2025*	2026 and after*
CHF 69.5 million revolving credit line	0.9 %	2 000	53 431			_	_
EUR 5.0 million revolving credit line	1.0 %		_	_		_	
EUR 1.9 million revolving credit line	1.4 %	1308	_	_	_	_	_
Leasing	n/a	8	5	_	_	_	_
Total		3 316	53 436	-		_	_

^{*} in CHF 1 000

On 18 June 2021, the Group signed a new syndicated bank loan agreement on a total line of CHF 80 million plus allowance of an external basket of CHF 20 million valid for four years, beginning on 26 July 2021, with two extension options of one additional year each, therefore running for a maximum term of six years. The new credit agreement also contains an optional acquisition credit line in the amount of CHF 75 million, which, in the event of a future acquisition, is to be used to finance the purchase price and the working capital of the company to be acquired.

The covenants are net debt / EBITDA ratio of a maximum of 2.75 times at year-end and 3.00 times during the year and a minimum equity ratio of 35 %. EBITDA is calculated before restructuring costs, possible acquisitions can be added pro forma. The interest bases on SARON added by a variable margin depending on the net debt / EBITDA ratio. The revolving credit line, which was divided into CHF 73 million cash and CHF 7 million for guarantees, was utilized by CHF 55 million cash at a variable interest rate of 1.10 % on average and for guarantees of CHF 2.3 million bearing commission charges of 0.2 %.

On 29 November 2021, Cicor made use of the acquisition credit line of CHF 75 million, in context with this, the covenants were temporarily adjusted as follows: minimum equity ratio reduced to 30 % until 31 December 2023, net debt / EBITDA ratio increased to 3.25 times until 31 December 2022. The respective bank covenants were fulfilled on all reporting dates except for the equity covenant per 31 December 2021, however a waiver from the bank syndicate has been obtained as the breach of the equity ratio was healed within January 2022.

In addition to the syndicated loan, the Group has an unutilized revolving loan of EUR 5.0 million at an average variable interest rate of 1.0 %.

Collateral assets of CHF 1.4 million were pledged.

The shares of the following companies are in deposit with the lead bank, pledged as collateral for the syndicated credit line: Cicorel SA, Electronicparc Holding AG, Swisstronics Contract Manufacturing AG, Reinhardt Microtech AG, RHe Microsystems GmbH and Axis EMS Heights Ltd..

13 LIABILITIES FOR POST-EMPLOYMENT BENEFITS

Cicor maintains several pension plans for employees in Switzerland, Germany and the United Kingdom. Pension expenses totaled TCHF 2,268 (2020: TCHF 2,095). German pension funds are not legally independent in contrast to Swiss and United Kingdom pension funds. Companies therefore need to recognize a provision according to the German Commercial Code. RHe Microsystems GmbH and Reinhardt Microtech GmbH did so by recognizing TCHF 920 (2020: TCHF 954) resp. TCHF 986 (2020: TCHF 978) as liability.

In Switzerland the majority of Cicor's insured employees are covered for the risk of old age, death and disability within a collective pension scheme which is administrating pension plans of various unrelated employers. The plan is an independent pension fund.

The standard retirement age is 65. Employees qualify for early retirement on their 58th birthday at the earliest. Furthermore, the employees may choose to take their entire pension or part thereof in the form of capital payment. For retirements at the age of 65, the conversion rate is 6.4 % for the compulsory part and 5.8 % for the supplementary part. This rate is relevant to determine the pension payment in relation to the accumulated savings. These savings result from employee and employer contributions which are paid into the individual savings account of each individually insured person as well as the interest accruing on the accumulated savings.

It is a collective multiemployer pension fund organized as a foundation under Swiss law. The most senior governing body of the foundation is the Board of Trustees that consists of an equal number of employers' and employees' representatives. The people entrusted with the management of the pension fund and its assets are subject to the charter of the Swiss Pension Fund Association ASIP. All processes are audited by the internal auditors and the independent external auditors as well as the investment controller. And, finally, the supervisory authority, the Zentralschweizer BVG- und Stiftungsaufsicht (ZBSA), audits the management of the pension fund and the assets in collaboration with the auditors.

The projected funding ratio as per 30 September 2021 is 114.78 %. Whenever there is a legal obligation to cover an underfunding, this has to be remedied by various measures such as increasing employee and employer contributions, lowering the interest rate on retirement account balances, reducing prospective benefits and a suspension of the early withdrawal facility.

in CHF 1 000	Surplus/ deficit		nomical part organization	Change to prior- year period or recognized in the current result of the period, respectively	Contribu- tions concerning the business period	Pension benefi within personne	
	31.12.2021	31.12.2021	31.12.2020			2021	2020
Pension institutions without surplus/deficit		n/a	n/a		78	78	n/a
Pension institutions with surplus 1)		_			2 183	2 183	2 096
Pension institutions without own assets		1 906	1 932	-26	33	7	-1
Total		1 906	1 932	-26	2 294	2 268	2 095

¹⁾ The surplus of the collective pension fund attributable to Cicor cannot be determined.

14 OTHER CURRENT LIABILITIES AND ACCRUALS

		2442.222
in CHF 1 000	31.12.2021	31.12.2020
Value-added taxes	1 213	366
Other current liabilities	1 874	1 005
Other accounts payable	20 043	6 325
Total other currenct liabilities	23 130	7 696
Accrued personnel expenses	8 945	5 749
Other accrued expenses	4 410	3 629
Total accruals	13 355	9 378
Total other current liabilities and accruals	36 485	17 074

Other current liabilities and accrued expenses are non-interest-bearing financial liabilities. Other accounts payable also contain prepayments from customers and payables for social security.

15 LEASE COMMITMENTS

Operating leasing

in CHF 1 000	31.12.2021	31.12.2020
Within 1 year	4 415	3 922
From over 1 year to under 5 years	13 456	10 865
Due in 5 years or later	10 969	12 918
Total operating leasing	28 840	27 705

Operating leasing commitments stem mostly from mid- to long-term lease obligations for production and office premises. The leases have varying terms and renewal rights.

For financial leasings, please refer to note 12.

16 CONTINGENT LIABILITIES

There are no contingent liabilities for Cicor Group companies as at 31 December 2021.

17 ISSUED CAPITAL

Capital structure

in CHF 1 000	
Share capital at 1 January 2020	29 022
Share capital at 31 December 2020	29 022
Increase of ordinary share capital of 167,450 registered shares at CHF 10	1 673
Share capital at 31 December 2021	30 695
3,069,542 registered shares at CHF 10	

Ordinary share capital

On 30 November 2021, the ordinary share capital was increased by 167,450 registered shares at CHF10 in connection with the purchase of Axis EMS Heights Ltd. and its subsidiaries.

Cicor Technologies Ltd. is a holding company established under Swiss law. According to the provisions of law governing the appropriation of retained earnings by holding companies, the share capital and appropriations to the general legal reserve to the extent of 20 % of share capital as well as the reserve for treasury shares may not be distributed.

Dividend

Any dividend distribution must be proposed by the Board of Directors and approved by the Annual General Meeting of Shareholders'. At the Annual General Meeting of Shareholders' on 15 April 2021, the shareholders decided a withholding tax-free distribution of CHF 1.00 per share (totalling MCHF 2.9) from the capital contribution reserve. At the Annual General Meeting of Shareholders' on 12 April 2022, the Board of Directors will propose to forego a distribution of earnings.

Authorized capital

At the Annual General Meeting of Shareholders' on 16 April 2020, the shareholders decided to renew the authorization of the

(hereinafter collectively: Financial Instruments).

Board of Directors to increase the share capital by a maximum of 600,000 fully paid-in shares at a nominal value of CHF 10 until 16 April 2022. 167,450 of those shares were used for the capital increase as of 30 November 2021 in connection with the purchase of Axis EMS Heights Ltd. and its subsidiaries.

Conditional capital

At the Annual General Meeting of Shareholders' on 13 May 2009, the shareholders decided to increase the conditional share capital up to 200,000 fully paid-in registered shares with a total nominal value up to CHF 2,000,000 for the exercise of stock option rights granted to officers and other key employees under an employee stock option plan established by the Board of Directors. As of 31 December 2021, 120,670 shares have not been used.

At the Annual General Meeting of Shareholders' on 16 December 2021, the shareholders decided that the share capital of the Company may be increased by an additional maximum amount of CHF 13,303,750 by issuing up to 1,330,375 fully paid-in registered shares with a nominal value of CHF 10.00 each through the exercise or compulsory exercise of conversion, exchange, option or similar subscription rights granted to shareholders or third parties, alone or in connection with bonds, loans, options, warrants or other financial market instruments or contractual obligations, subscription or similar share subscription rights, granted to shareholders or third parties, alone or in connection with bonds, loans, options, warrants or other financial market instruments or contractual obligations of the Company or one of its subsidiaries

18 TREASURY SHARES

	Number of shares	in CHF 1 000
Balance as per 1 January 2020	5 500	299
Purchase of treasury shares	4 000	216
Share-based payments	-9 384	-509
Balance as per 31 December 2020	116	6
Balance as per 31 December 2021	116	6

19 EARNINGS PER SHARE

Basic and diluted earnings per share are calculated by dividing the net profit attributable to shareholders by the weighted average number of ordinary shares outstanding during the year.

	2021	2020
Net profit attributable to Cicor shareholders in CHF 1 000	7 482	4 172
Weighted average number of ordinary shares outstanding	2 916 657	2 898 785
Basic and diluted earnings per share in CHF	2.57	1.44

20 LONG-TERM INCENTIVE PLAN (LTI-PLAN)

Cicor Technologies Ltd. has issued LTI-Plans during the financial years 2019-2021.

	LTI-Plan 2021–2023	LTI-Plan 2020-2022	LTI-Plan 2019–2021
Initial value of Total shareholder return (TSR)	CHF 47.40	CHF 61.73	CHF 41.42
Target value total Plan participants (excl. Social Security costs)	TCHF 550	TCHF 220	TCHF 205
Number of plan participants (Group Management and others)	27	9	8
Volume Weighted Average Price (VWAP)	CHF 53.38	CHF 32.94	CHF 55.27
Number of Performance Share Awards (PSA) Total plan participants	10 300	6 676	3 706
Maximum payout	200 %	200 %	200 %
Assignment of non-binding entitlements (grant date)	1 May 2021	1 May 2020	1 May 2019
Allocation of PSA (vesting date)	1 May 2024	1 May 2023	1 May 2022

Plan participants of the LTI-Plan 2021–2023 are entitled to Cicor Technologies Ltd. shares in dependence on the relative increase of Total Shareholder Return (TSR) of the Cicor Technologies Ltd. share compared to peer companies over a period of three years (1 January 2021 to 31 December 2023).

The initial value for the measurement of the TSR is CHF 47.40 and corresponds to the Volume Weighted Average Price (VWAP) of the first 30 days of the first plan year (1 January 2021 - 31 January 2021). The assignment of the performance share awards (PSA) of the plan to the plan participants took place on 1 May 2021 (grant date). The definitive allocation of the PSAs will take place on 1 May 2024 (vesting date). The LTI-Plan is bound to a service condition of three years (1 May 2021 - 1 May 2024). The PSAs lapse if plan participants leave the company before 1 May 2024. Upon termination of the employment relationship between the plan participant and Cicor during the vesting period due to death, disability or retirement of the plan participant, all the PSAs allocated to the plan participant remain valid.

The Annual General Meeting of Shareholders' on 15 April 2021 approved a target value for the LTI-Plan 2021–2023 of TCHF 200 for the Group Management. This amount does not include any social security expenses. The performance of the LTI-Plan was estimated at grant date to be at 100 %, leading to a total potential compensation of TCHF 550 for all plan participants at vesting date.

The VWAP of the Cicor Technologies Ltd. share of the first ten trading days after publication of the 2020 year-end results (11 March 2021–25 March 2021) amounted to CHF 53.38. This leads to a total of PSAs of 10,300 (target value for each plan participant divided by the VWAP of CHF 53.38).

in CHF 1 000	2021	2020
Recognized through income statement LTI-Plan 2017—2019	n/a	21
Recognized through income statement LTI-Plan 2018 – 2020	34	98
Recognized through income statement LTI-Plan 2019 – 2021	13	98
Recognized through income statement LTI-Plan 2020—2022	52	69
Recognized through income statement LTI-Plan 2021—2023	127	n/a
Total	226	286

21 PERSONNEL COSTS

in CHF 1 000	2021	2020
Wages and salaries	58 645	53 613
Social security costs	7 392	6 760
Other personnel costs	3 868	3 177
Total	69 905	63 550

22 EMPLOYEES

Number of employees (FTE)	31.12.2021	31.12.2020
Production	1 953	1 719
Sales and marketing	83	67
Administration	145	115
Total	2 181	1 901

23 OTHER OPERATING **EXPENSES**

in CHF1000	2021	2020
Facility costs	8 580	8 052
Maintenance costs	3 308	3 618
Other production costs	5 839	5 243
Sales and marketing costs	807	861
Administration costs	4 746	3 560
Total	23 280	21 334

24 FINANCIAL INCOME AND EXPENSES

in CHF 1 000	2021	2020
Income		
Interest income	4	32
Foreign exchange gains	4 283	4 671
Total	4 287	4 703
Expense		
Interest expense	1 042	852
Other financial expenses	517	318
Foreign exchange losses	4 722	5 988
Total	6 281	7 158

25 RELATED-PARTY DISCLOSURES

The consolidated financial statements include the financial statements of Cicor Technologies Ltd., Boudry, and the subsidiaries listed in note 3.

The governing and supervisory bodies of Cicor Technologies Ltd. are the only other related parties.

As per 31 December 2021, OEP 80 B.V., the main shareholder, holds 27.75 % of total shares outstanding. Other principal shareholders are presented in the notes of the financial statements of Cicor Technologies Ltd.

Compensation of key management personnel of the Group

The remuneration of the Board of Directors and the management also include the remuneration recorded at subsidiaries. Detailed information concerning compensation is published within the remuneration report on pages 47/48.

26 FINANCIAL RISK MANAGEMENT

The Group has exposure to the following risks from its use of financial instruments:

- credit risk
- marketrisk
- liquidity risk

This note presents information about the Group's exposure to each of the above risks. Further quantitative disclosures are included throughout these consolidated financial statements. The Board of Directors has overall responsibility for the establishment and oversight of the Group's risk management framework. The following paragraphs give an overview of the extent of the above mentioned risks.

Credit risk

The credit risk is the risk of financial loss to the Group if a customer or counterparty to financial instruments fails to meet its contractual obligation. The assets mainly exposing the Group to a credit risk are: cash, cash equivalents and trade accounts receivable. The Group minimizes credit risk arising on cash and cash equivalents by investing in funds of high credit-rated banks. These investments generally have a maturity of less than three months.

The Group's exposure to credit risk arising from trade receivables is influenced mainly by the individual characteristics of each customer. The demographics of the Group's customer base, including the default risk of the industry and country in which customers operate, have less of an influence on credit risk. The danger of risk concentration is generally minimized by the large number of customer credit balances, as no single customer accounts for more than 8 % of consolidated sales 2021 (2020: no single customer ace counted for more than 6 % of consolidated sales).

The carrying value of financial assets reflects the maximum credit risk and is presented in the table below:

2021	
2021	2020
68 797	43 135
44 080	30 679
4 271	3 363
42	487
117 190	77 664
	68 797 44 080 4 271 42

Every operational unit has a credit policy under which each new customer is analyzed individually for creditworthiness. Purchase limits are established for each customer which represent the maximum open amount possible. Customer lists are reviewed in a monthly meeting with the Group Management. On a quarterly basis, the allowances made according to the Group's rules laid down in the financial manual are closely monitored.

Market risk

The market risk is the risk that changes in market prices, such as foreign exchange rates, interest rates and equity prices, and will affect the Group's income or the value of its holdings of financial instruments. The objective of risk management is to manage and control market risk exposures within acceptable limits.

Currency risk

The Cicor Technologies Group is exposed to currency risk on sales and purchases that are denominated in a currency other than the respective functional currencies of Group entities. The currencies in which these transactions are primarily denominated are Swiss francs (CHF), euros (EUR), Singapore dollars (SGD), US dollars (USD) and British pound sterling (GBP). These risks are mostly offset by cash flows from financial assets or liabilities resulting from opposite operational transactions (natural hedge). No foreign exchange forwards for the hedging of currency risks on Group loans are outstanding.

in CHF 1000	Assets		Liabilities		Purpose
	31.12.2021	31.12.2020	31.12.2021	31.12.2020	
Foreign exchange forwards	n/a	433	n/a	-	Hedging
Total		433	_	_	

Interest rate risk

The interest rate risk is the risk that there is a change in market value or future cash flow of a financial instrument if there is a change in interest rate.

The Group's exposure to market risk for changes in interest rates relates primarily to the Group's interest-bearing financial debts. The Group's policy is to manage its interest cost using a mix of fixed and variable debt. For the syndicated bank loan, the interest rate increased in 2021 from an average of 0.92 % to an average of 1.10 %. At the reporting date, the interest rate profile of the Group's interest-bearing financial instruments is presented in note 12.

Liquidity risk

The liquidity risk is the risk that Cicor Technologies Ltd. cannot meet its financial obligations when they are due.

A syndicated loan of CHF 155 million (utilized as per 31 December 2021: CHF 130 million) is available to secure short- to long-term financing requirements (see note 12). Compliance with the financial covenants defined in the syndicated loan is a central element of the Group's financial risk management. The respective bank covenants were fulfilled on all reporting dates except for the equity covenant per 31.12.2021, however a waiver from the bank syndicate has been obtained as the breach of the equity ratio was healed within January 2022. The short-term liquidity risk is reduced by the cash flow generated by operations, the trend of which is monitored continuously.

The following table shows the contractual cash flows of financial liabilities including interest payments as of 31 December:

The net carrying amount of financial assets and liabilities is a reasonable approximation of the fair value. No significant deviations between the net carrying amount and the fair value were noted. Financial liability is measured using the effective interest method. The effective interest method is a method of calculating the amortized cost of a financial liability and allocating the interest expense over the relevant period.

27 RESEARCH AND DEVELOPMENT

Cicor Group does not have any costs for research activities, but on average spends about 7 % to 8 % of sales as development costs.

2021 in CHF 1 000	Carrying amount	Contractual cash flow	2022 contractual cash flow	2023 contractual cash flow	2024 contractual cash flow	2025 contractual cash flow	2026 and after contractual cash flow
Financial liabilities	130 780	134 024	16 356	16 183	16 018	85 468	_
Trade payables	39 691	39 691	39 691	_	_	_	_
Other current liabilities and accruals	35 824	35 824	35 824	_	_	_	_
Total	206 295	209 539	91 871	16 183	16 018	85 468	
2020 in CHF 1 000	Carrying amount	Contractual cash flow	2021 contractual cash flow	2022 contractual cash flow	2023 contractual cash flow	2024 contractual cash flow	2025 and after contractual cash flow
Financial liabilities	56 752	57 574	3 823	53 751		_	_
Trade payables	22 556	22 556	22 556	_	_	_	_
Other current liabilities and accruals	17 157	17 157	17 157	_	_	_	_
Total	96 465	97 287	43 536	53 751	_	_	_

28 SUBSEQUENT EVENTS

Cicor Group on 20 January 2022 issued a five-year, interest-free mandatory convertible note (MCN) with a principal amount of CHF 20 million. The MCN is subject to a reopening clause allowing Cicor to increase the principal amount of the MCN up to a maximum principal amount of CHF 60.2 million within the twelve-months reopening period without prior consent or permission of the holders through the issue of further fungible MCNs fully allocated to its main shareholder OEP, under its agreement to provide Cicor a fully underwritten standby equity facility.

The conversion price is fixed at CHF 47.50 per share, subject to subsequent adjustments for anti-dilution events. Shares to be delivered upon conversion of a MCN will be new shares to be issued from the conditional capital of the issuer with the same entitlements as the other outstanding shares. No fractions will be delivered to, and no cash payments will be made to the holders. The MCN contains the following conversion option for holders: each holder may elect to early convert MCNs during the optional conversion period starting 730 days after issuance up to the ten days prior to maturity or following the formal announcement of a takeover bid to Cicor's shareholders during the additional offer period unless certain thresholds have not been met after the first offer period.



Statutory Auditor's Report

To the General Meeting of Cicor Technologies Ltd., Boudry

Report on the Audit of the Consolidated Financial Statements

Opinion

We have audited the consolidated financial statements of Cicor Technologies Ltd. and its subsidiaries (the Group), which comprise the consolidated balance sheet as at 31 December 2021 and the consolidated income statement, consolidated statement of changes in equity and consolidated cash flow statement for the year then ended, and notes to the consolidated financial statements, including a summary of significant accounting policies.

In our opinion the consolidated financial statements (pages 54 to 81) give a true and fair view of the consolidated financial position of the Group as at 31 December 2021, and its consolidated results of operations and its consolidated cash flows for the year then ended in accordance with Swiss GAAP FER and comply with Swiss law.

Basis for Opinion

We conducted our audit in accordance with Swiss law and Swiss Auditing Standards. Our responsibilities under those provisions and standards are further described in the Auditor's Responsibilities for the Audit of the Consolidated Financial Statements section of our report. We are independent of the Group in accordance with the provisions of Swiss law and the requirements of the Swiss audit profession and we have fulfilled our other ethical responsibilities in accordance with these requirements.

We believe that the audit evidence we have obtained is sufficient and appropriate to provide a basis for our opin-

Report on Key Audit Matters based on the circular 1/2015 of the Federal Audit Oversight Authority



VALUATION OF INVENTORY ALLOWANCES



ACQUISITION OF AXIS GROUP

Key audit matters are those matters that, in our professional judgment, were of most significance in our audit of the consolidated financial statements of the current period. These matters were addressed in the context of our audit of the consolidated financial statements as a whole, and in forming our opinion thereon, and we do not provide a separate opinion on these matters.





VALUATION OF INVENTORY ALLOWANCES

Key Audit Matter

As per 31 December 2021, the Group had inventory balances, including work-in-progress (WIP) balances, of CHF 80.1 million. The Group's business model drives a variety and complexity of products, mainly electronic components, devices and systems. Management has to apply judgment in assessing the level of allowance required to account for slow-moving, excess or obsolete inventory items.

Inventory allowances are determined using methodologies that the Group deems appropriate to the respective business.

The level of judgment involved in assessing whether an allowance should be recognized and how it should be measured, coupled with the fact that allowance movements impact operating profit/loss, results in inventory allowances being a key area that our audit was concentrated on.

Our response

Our procedures included, amongst others, the following:

- Obtaining an understanding of the Group's process for determining inventory allowances and, for specific significant entities, testing the effectiveness of key controls that mitigate the risk of over- or understatement of the inventory allowances;
- Challenging the appropriateness of the Group's methodologies and assumptions based on our understanding of the individual businesses within the Group, taking into account the nature of their inventories, information on inventory turnover and consumption rates in the past as well as expected future usage, and evidence gained from observing physical inventory counts;
- Testing the mathematical accuracy of the calculation of the inventory allowances on a random sample basis; and
- Assessing on a sample basis the recoverability of inventory through comparison of net realizable values to cost, considering where applicable the expected cost to complete. This also involved tracing recognized cost amounts back to source documents.

For further information on the valuation of inventory allowances refer to the following:

- Note 2.2 to the consolidated financial statements (significant accounting principles, inventories, page 60)
- Note 7 to the consolidated financial statements (inventories, page 69)



ACQUISITION OF AXIS GROUP

Key Audit Matter

On 30 November 2021, the Cicor Group acquired control of Axis Group (UK) for a purchase price of GBP 51.6 million.

The valuation of assets acquired and liabilities assumed is complex and requires significant judgement in applying forecasts and assumptions made by management. The principal risk relates to the estimates of the fair values of the identifiable assets and liabilities assumed in preparing the purchase price allocation.

Given the size of the transaction and the extent of the judgment in valuing these assets and obligations, we believe that the fair value calculation carries significant risk of material misstatement.

Our response

Our procedures included, amongst others, the following:

- We read the share purchase agreement, including an earn out clause, and evaluated management's accounting treatment for the acquisition;
- We traced the cash transferred to bank statements and the shares transferred to selling parties;
- We obtained a fair value assessment of intangible assets, inventories and property, plant and equipment from a third party. We assessed the third party valuation firm's qualifications, experience and expertise in the assets being valued;
- Along with our valuation specialists, we verified whether the methodologies and models used to value intangible assets, inventories and property, plant and equipment are appropriate. We challenged the main assumptions and judgements that affected the valuation by comparing these with market data and our experience of similar transactions;



- We checked the mathematical accuracy of the valuation model;
 - and
- We also considered the appropriateness of disclosures in respect of this acquisition.

For further information on the acquisition of Axis Group refer to the following:

- Note 2.2 to the consolidated financial statements (significant accounting principles, Goodwill, page 59)
- Note 3 to the consolidated financial statements (Scope of Consolidation, pages 62 to 63)

Responsibility of the Board of Directors for the Consolidated Financial Statements

The Board of Directors is responsible for the preparation of the consolidated financial statements that give a true and fair view in accordance with Swiss GAAP FER and the provisions of Swiss law, and for such internal control as the Board of Directors determines is necessary to enable the preparation of consolidated financial statements that are free from material misstatement, whether due to fraud or error.

In preparing the consolidated financial statements, the Board of Directors is responsible for assessing the Group's ability to continue as a going concern, disclosing, as applicable, matters related to going concern and using the going concern basis of accounting unless the Board of Directors either intends to liquidate the Group or to cease operations, or has no realistic alternative but to do so.

Auditor's Responsibilities for the Audit of the Consolidated Financial Statements

Our objectives are to obtain reasonable assurance about whether the consolidated financial statements as a whole are free from material misstatement, whether due to fraud or error, and to issue an auditor's report that includes our opinion. Reasonable assurance is a high level of assurance, but is not a guarantee that an audit conducted in accordance with Swiss law and Swiss Auditing Standards will always detect a material misstatement when it exists. Misstatements can arise from fraud or error and are considered material if, individually or in the aggregate, they could reasonably be expected to influence the economic decisions of users taken on the basis of these consolidated financial statements.

As part of an audit in accordance with Swiss law and Swiss Auditing Standards, we exercise professional judgment and maintain professional skepticism throughout the audit. We also:

- Identify and assess the risks of material misstatement of the consolidated financial statements, whether due to fraud or error, design and perform audit procedures responsive to those risks, and obtain audit evidence that is sufficient and appropriate to provide a basis for our opinion. The risk of not detecting a material misstatement resulting from fraud is higher than for one resulting from error, as fraud may involve collusion, forgery, intentional omissions, misrepresentations, or the override of internal control.
- Obtain an understanding of internal control relevant to the audit in order to design audit procedures that are appropriate in the circumstances, but not for the purpose of expressing an opinion on the effectiveness of the Group's internal control.
- Evaluate the appropriateness of accounting policies used and the reasonableness of accounting estimates and related disclosures made.
- Conclude on the appropriateness of the Board of Directors' use of the going concern basis of accounting and, based on the audit evidence obtained, whether a material uncertainty exists related to events or conditions that may cast significant doubt on the Group's ability to continue as a going concern. If we conclude that a material uncertainty exists, we are required to draw attention in our auditor's report to the related disclosures in the consolidated financial statements or, if such disclosures are inadequate, to modify our opinion. Our conclusions are based on the audit evidence obtained up to the date of our auditor's report. However, future events or conditions may cause the Group to cease to continue as a going concern.
- Evaluate the overall presentation, structure and content of the consolidated financial statements, including the
 disclosures, and whether the consolidated financial statements represent the underlying transactions and
 events in a manner that achieves fair presentation.



Obtain sufficient appropriate audit evidence regarding the financial information of the entities or business activities within the Group to express an opinion on the consolidated financial statements. We are responsible for the direction, supervision and performance of the Group audit. We remain solely responsible for our audit opinion.

We communicate with the Board of Directors or its relevant committee regarding, among other matters, the planned scope and timing of the audit and significant audit findings, including any significant deficiencies in internal control that we identify during our audit.

We also provide the Board of Directors or its relevant committee with a statement that we have complied with relevant ethical requirements regarding independence, and communicate with them all relationships and other matters that may reasonably be thought to bear on our independence, and where applicable, actions taken to eliminate threats or safeguards applied.

From the matters communicated with the Board of Directors or its relevant committee, we determine those matters that were of most significance in the audit of the consolidated financial statements of the current period and are therefore the key audit matters. We describe these matters in our auditor's report, unless law or regulation precludes public disclosure about the matter or when, in extremely rare circumstances, we determine that a matter should not be communicated in our report because the adverse consequences of doing so would reasonably be expected to outweigh the public interest benefits of such communication.

Report on Other Legal and Regulatory Requirements

In accordance with article 728a para. 1 item 3 CO and the Swiss Auditing Standard 890, we confirm that an internal control system exists, which has been designed for the preparation of consolidated financial statements according to the instructions of the Board of Directors.

We recommend that the consolidated financial statements submitted to you be approved.

KPMG AG

Kurt Stocker Licensed Audit Expert Auditor in Charge David Grass Licensed Audit Expert

St. Gallen, 9 March 2022

KPMG AG, Bogenstrasse 7, PO Box 1142, CH- St. Gallen

© 2022 KPMG AG, a Swiss corporation, is a subsidiary of KPMG Holding AG, which is a member firm of the KPMG global organization of independent member firms affiliated with KPMG International Limited, a private English company limited by guarantee. All rights reserved.

FINANCIAL STATEMENTS OF THE CICOR TECHNOLOGIES LTD.

BALANCE SHEET

in CHF 1 000	31.12.2021	31.12.2020
Assets		
Cash and cash equivalents	36 806	22 413
Other current receivables		
– third party	208	496
– subsidiaries	12 982	6 910
Short-term loans to Group companies	1 866	1 909
Accruals	1 454	601
Current assets	53 316	32 329
Long-term loans to Subsidiaries	38 281	45 852
Investments	142 375	67 236
Non-current assets	180 656	113 088
Total assets	233 972	145 417
Liabilities and shareholders' equity		
Financial liabilities		
– subsidiaries	10 772	13 208
– third parties	15 000	2 000
Other liabilities		
– subsidiaries	2	_
- third parties	9 146	28
Accrued expenses	1 869	350
Current liabilities	36 789	15 586
Non-current interest-bearing liabilities		
- third parties	115 000	53 500
Non-current liabilities	115 000	53 500
Share capital	30 695	29 021
Legal capital reserves		
– general reserve	1 467	1 467
– capital contribution reserve	96 183	99 085
– share premium	8 949	917
Voluntary retained earnings		
– loss brought forward	-54 153	-20 415
– net loss of the year	-952	-33 738
Treasury shares	-6	-6
Shareholders' equity	82 183	76 331
Total liabilities and shareholders' equity	233 972	145 417

INCOME STATEMENT

in CHF 1 000	2021	2020
Income		
Financial income	3 241	3 082
Interest received from Group companies	962	999
Total income	4 203	4 081
Expenses		
Financial expense	2 328	2 270
Administrative expense	2 742	1 464
Impairment		34 000
Tax	85	85
Total expenses	5 155	37 819
Net loss of the year	-952	-33 738

NOTES TO THE FINANCIAL STATEMENTS OF THE CICOR TECHNOLOGIES LTD.

1 PRINCIPLES

General aspects

These financial statements were prepared according to the provisions of the Swiss Law on Accounting and Financial Reporting (32nd title of the Swiss Code of Obligations). Where not prescribed by law, the significant accounting and valuation principles applied are described below.

Non-current assets

Non-current assets include long-term loans and investments. Loans granted in foreign currencies are translated at the rate at the balance sheet date, whereby unrealized losses are recorded, but unrealized profits are not recognized. Investments are valued at their acquisition cost adjusted for impairment losses, if any.

Treasury shares

Treasury shares are recognized at historical costs and deducted from shareholders' equity at the time of acquisition. In case of a resale, the gain or loss is recognized through the equity.

Long-term interest-bearing liabilities

Interest-bearing liabilities are recognized in the balance sheet at nominal value. Issue costs for financial debts are capitalized and amortized on a straight-line method over the financial debt maturity period.

Foregoing a cash flow statement and additional disclosures in the notes

As Cicor Technologies Ltd. has prepared its consolidated financial statements in accordance with a recognized accounting standard (Swiss GAAP FER), it has decided to forego presenting additional information on interest-bearing liabilities and audit fees in the notes as well as a cash flow statement in accordance with the law.

Derivative financial instruments

Derivative financial instruments for hedging purposes of balance sheet items are stated at fair value upon conclusion of the contract and are shown under other current receivables and financial assets 3rd respectively financial liabilities. Consequently, the derivative financial instruments are valued at market value at each end of period whereas non-realized gains and losses are recognized in the financial result. The market values of the derivative financial instruments are derived from the market prices at the end of the period. To hedge currency risks, the Group can make use of foreign exchange forwards.

2 INFORMATION ON BALANCE SHEET AND INCOME STATEMENT ITEMS

Loans to subsidiaries

Loans in the amount of TCHF 18,150 have been granted to our companies in Switzerland and Asia. Loans in the amount of TEUR 11,100 have been granted to our companies in Germany and Romania. Loans in the amount of TUSD 8,726 have been granted to our companies in Asia. A loan in the amount of TSGD 3,700 has been granted to one of our companies in Asia.

INVESTMENTS

in CHF 1,000, unless otherwise stated	Participation	Currency	31.12.2021	31.12.2020
III CHE 1,000, unless otherwise stated	in %		31.12.2021	31.12.2020
Cicorel SA, Boudry/Switzerland*	100	CHF	8 000	8 000
Engineering/Production/Sales/Distribution				
Reinhardt Microtech AG, Wangs/Switzerland*	100	CHF	1 800	1 800
Engineering/Production/Sales/Distribution				
Reinhardt Microtech GmbH, Ulm/Germany	100	EUR	500	500
Engineering/Production/Sales/Distribution				
RHe Microsystems GmbH, Radeberg/Germany*	100	EUR	216	216
Engineering/Production/Sales/Distribution				
Electronicparc Holding AG, Bronschhofen (Wil) / Switzerland*	100	CHF	23 271	23 271
Holding/Finance				
Swisstronics Contract Manufacturing AG, Bronschhofen (Wil) / Switzerland	100	CHF	3 000	3 000
Engineering/Production/Sales/Distribution				
Systronics SRL, Arad/Romania	100	RON	5 145	5 145
Production/Sales				
Systel Italia SRL, Milano/Italy	n.a	EUR	n.a	10
Sales/Distribution				
Axis EMS Heights Limited*	100	GBP	141	_
Holding/Finance				
Axis EMS Group Limited	100	GBP	264	_
Holding/Finance				
Axis EMS Holding Limited	100	GBP	885	_
Holding/Finance				
Axis Electronics Limited	100	GBP	10	_
Engineering/Production/Sales/Distribution				
ESG Holding Pte Ltd., Singapore*	100	SGD	1 896	1 896
Holding/Finance				
Cicor Asia Pte Ltd., Singapore	100	SGD	2 000	2 000
Sales/Distribution				
PT Cicor Panatec, Batam/Indonesia	100	USD	300	300
Production				
Brant Rock Enterprises Corporation, British Virgin Islands	100	USD	10	10
Holding/Finance				
Cicor Anam Ltd., Anam/Vietnam	100	USD	1 500	1 500
Production				
Suzhou Cicor Technology Co. Ltd., China	100	CNY	39 432	39 432
Production				
Cicor Americas Inc., USA*	100	USD	10	10
Sales/Distribution				
Cicor Management AG, Bronschhofen (Wil) / Switzerland*	100	CHF	250	250
Management Services				

^{*} Directly held subsidiaries

Non-current interest-bearing liabilities

Cicor signed a syndicated bank loan agreement on 18 June 2021 on a total line of CHF 80 million plus an optional acquisition credit line in the amount of CHF 75 million. As of 31 December 2021, in addition to the revolving credit line which was utilized by CHF 55

million, the optional acquisition credit line in the amount of CHF75 million was fully utilized (please refer to page 72 for further information).

Capital structure

	31.12.2021	31.12.2020
Share capital at 31 December		
3 069 542 (2020: 2 902 092) registered shares of CHF 10	30 695 420	29 020 920

Issued capital and changes in capital structure

On 30 November 2021, the ordinary share capital was increased by 167450 registered shares at CHF10 in connection with the purchase of Axis EMS Heights Ltd. and its subsidiaries.

Cicor Technologies Ltd. is a holding company established under Swiss law. According to the provisions of law governing the appropriation of retained earnings by holding companies, the share capital and appropriations to the general legal reserve to the extent of 20 % of share capital as well as the reserve for treasury shares may not be distributed.

Dividend

Any dividend distribution must be proposed by the Board of Directors and approved by the Annual General Meeting of Shareholders'. At the Annual General Meeting of Shareholders' on 15 April 2021, the shareholders decided a withholding tax-free distribution of CHF 1.00 per share (totalling MCHF 2.9) from the capital contribution reserve. At the Annual General Meeting of Shareholders' on 12 April 2022, the Board of Directors will propose to forego a distribution of earnings.

Authorized capital

At the Annual General Meeting of Shareholders' on 16 April 2020, the shareholders decided to renew the authorization of the Board of Directors to increase the share capital by a maximum of 600,000 fully paid-in shares at a nominal value of CHF 10 until 16 April 2022. 167,450 of those shares were used for the capital increase as of 30 November 2021 in connection with the purchase of Axis EMS Heights Ltd. and its subsidiaries.

Conditional capital

At the Annual General Meeting of Shareholders' on 13 May 2009, the shareholders decided to increase the conditional share capital up to 200,000 fully paid-in registered shares with a total nominal value up to CHF2,000,000 for the exercise of stock option rights granted to officers and other key employees under an employee stock option plan established by the Board of Directors. As of 31 December 2021, 120,670 shares have not been used.

At the Annual General Meeting of Shareholders' on 16 December 2021, the shareholders decided that the share capital of the Company may be increased by an additional maximum amount of CHF 13,303,750 by issuing up to 1,330,375 fully paid-in registered shares with a nominal value of CHF 10.00 each through the exercise or compulsory exercise of conversion, exchange, option or similar subscription rights granted to shareholders or third parties, alone or in connection with bonds, loans, options, warrants or other financial market instruments or contractual obligations, subscription or similar share subscription rights, granted to shareholders or third parties, alone or in connection with bonds, loans, options, warrants or other financial market instruments or contractual obligations of the Company or one of its subsidiaries (hereinafter collectively: financial instruments).

Treasury shares

Number of shares	
1 January 2020	5 500
Purchase of own shares	4 000
Share-based payments	-9 384
31 December 2020	116
Purchase of own shares	
Share-based payments	
31 December 2021	116

Financial income

The financial income mainly consists of the dividends of Electronic-parc Holding AG (TCHF 900), ESG Holding Pte Ltd. (TCHF1847 and of foreign exchange gains (TCHF 494).

Administrative expense

The administrative expense mainly consists of remuneration to the Board of Directors of TCHF 383 and stewardship costs of TCHF 2 080 (costs charged by Cicor Management AG, costs for the annual report and Shareholders' Meeting as well as consulting, investor relations and audit costs).

3 OTHER INFORMATION

Full-time equivalents

Cicor Technologies Ltd. does not have any employees.

Collateral provided for liabilities of third parties

For a lease contract between Cicorel and a Swiss insurance company, Cicor Technologies Ltd. grants a guarantee in favor of the said insurance company in the amount of TCHF7 449 (2020: TCHF7 976), which represents the discounted value of future rental payments.

Pledged assets

The shares of the following companies are in deposit with Commerzbank AG and pledged as collateral for the syndicated credit line: Cicorel SA, Electronic Holding AG, Swisstronics Contract Manufacturing AG, Reinhardt Microtech AG, RHe Microsystems GmbH and Axis EMS Heights Ltd.

Principal shareholders

The following shareholdings correspond to the ones reported according to the regulations of the Swiss Stock Exchange (SIX Swiss Exchange) and updated as in the shares register per year-end.

	31.12.2021 Number of shares	in %*)	31.12.2020 Number of shares	in %*)
OEP 80 B.V., Amsterdam, Netherlands	851 705	27.75	n/a	n/a
Lock-up Group Axis Electronics Management, Milton Keynes, United Kingdom	167 450	5.46	n/a	n/a
LLB (Swiss) Investment AG, Zurich, Switzerland	129 626	4.22	121 176	4.17
Escatec Holdings Ltd. Port Vila, Vanuatu	110 840	3.61	110 840	3.82
FundPartner Solutions (Suisse) SA, Geneva, Switzerland	94 720	3.09	95 385	3.28
HEB Swiss Investment AG, Zurich, Switzerland	n/a	n/a	851 705	29.35
Credit Suisse Funds AG, Zurich, Switzerland	n/a	n/a	94 732	3.26

¹⁾ in % of the total outstanding shares

Compensation of Board of Directors and management 2021

Please refer to pages 47 to 48.

Shareholdings of Board of Directors and management

in CHF 1 000	2021 Number of shares	2021 Number of options	2020 Number of shares	2020 Number of options
Daniel Frutig	1500	n.a	n.a	n.a
Andreas Dill	1 000	n.a	1 000	n.a
Erich Haefeli		n.a	_	n.a
Norma Corio		n.a	n.a	n.a
Konstantin Ryzhkov	_	n.a	n.a	n.a
Total current Board members	2 500	n.a	1 000	n.a
in CHF 1 000	2021 Number of shares	2021 Number of options	2020 Number of shares	2020 Number of options
Alexander Hagemann	9 650		6 892	n.a
Patric Schoch	9 403	n.a	9 403	n.a
Total current Management	19 053	n.a	16 295	n.a

Shares or options on shares for members of the Board

In 2021, no shares or options on shares were allocated to members of the Board or to employees.

Significant events after the balance sheet date

There are no significant events after the balance sheet date which could impact the book value of the assets or liabilities or which should be disclosed here.

4. PROPOSED APPROPRIATION OF AVAILABLE EARNINGS

in CHF 1 000	2021
Loss brought forward 1.1.	-54 153
Net loss of the year	-952
Loss brought forward 31.12.	-55 105

At the Annual General Meeting of Shareholders' on 12 April 2022, the Board of Directors will propose to forego a distribution of earnings.



Statutory Auditor's Report

To the General Meeting of Cicor Technologies Ltd., Boudry

Report on the Audit of the Financial Statements

Opinion

We have audited the financial statements of Cicor Technologies Ltd., which comprise the balance sheet as at 31 December 2021, and the income statement for the year then ended, and notes to the financial statements, including a summary of significant accounting policies.

In our opinion the financial statements (pages 86 to 91) for the year ended 31 December 2021 comply with Swiss law and the company's articles of incorporation.

Basis for Opinion

We conducted our audit in accordance with Swiss law and Swiss Auditing Standards. Our responsibilities under those provisions and standards are further described in the Auditor's Responsibilities for the Audit of the Financial Statements section of our report. We are independent of the entity in accordance with the provisions of Swiss law and the requirements of the Swiss audit profession and we have fulfilled our other ethical responsibilities in accordance with these requirements.

We believe that the audit evidence we have obtained is sufficient and appropriate to provide a basis for our opin-

Report on Key Audit Matters based on the circular 1/2015 of the Federal Audit Oversight Authority

Key audit matters are those matters that, in our professional judgment, were of most significance in our audit of the financial statements of the current period. We have determined that there are no key audit matters to communicate in our report.

Responsibility of the Board of Directors for the Financial Statements

The Board of Directors is responsible for the preparation of the financial statements in accordance with the provisions of Swiss law and the company's articles of incorporation, and for such internal control as the Board of Directors determines is necessary to enable the preparation of financial statements that are free from material misstatement, whether due to fraud or error.

In preparing the financial statements, the Board of Directors is responsible for assessing the entity's ability to continue as a going concern, disclosing, as applicable, matters related to going concern and using the going concern basis of accounting unless the Board of Directors either intends to liquidate the entity or to cease operations, or has no realistic alternative but to do so.

Auditor's Responsibilities for the Audit of the Financial Statements

Our objectives are to obtain reasonable assurance about whether the financial statements as a whole are free from material misstatement, whether due to fraud or error, and to issue an auditor's report that includes our opinion. Reasonable assurance is a high level of assurance, but is not a guarantee that an audit conducted in accordance with Swiss law and Swiss Auditing Standards will always detect a material misstatement when it exists. Misstatements can arise from fraud or error and are considered material if, individually or in the aggregate, they could reasonably be expected to influence the economic decisions of users taken on the basis of these financial statements.

As part of an audit in accordance with Swiss law and Swiss Auditing Standards, we exercise professional judgment and maintain professional skepticism throughout the audit. We also:

> KPMG AG St. Gallen, 9 March 2022



- Identify and assess the risks of material misstatement of the financial statements, whether due to fraud or error, design and perform audit procedures responsive to those risks, and obtain audit evidence that is sufficient and appropriate to provide a basis for our opinion. The risk of not detecting a material misstatement resulting from fraud is higher than for one resulting from error, as fraud may involve collusion, forgery, intentional omissions, misrepresentations, or the override of internal control.
- Obtain an understanding of internal control relevant to the audit in order to design audit procedures that are appropriate in the circumstances, but not for the purpose of expressing an opinion on the effectiveness of internal control.
- Evaluate the appropriateness of accounting policies used and the reasonableness of accounting estimates and related disclosures made.
- Conclude on the appropriateness of the Board of Directors' use of the going concern basis of accounting and, based on the audit evidence obtained, whether a material uncertainty exists related to events or conditions that may cast significant doubt on the entity's ability to continue as a going concern. If we conclude that a material uncertainty exists, we are required to draw attention in our auditor's report to the related disclosures in the financial statements or, if such disclosures are inadequate, to modify our opinion. Our conclusions are based on the audit evidence obtained up to the date of our auditor's report. However, future events or conditions may cause the entity to cease to continue as a going concern.

We communicate with the Board of Directors or its relevant committee regarding, among other matters, the planned scope and timing of the audit and significant audit findings, including any significant deficiencies in internal control that we identify during our audit.

We also provide the Board of Directors or its relevant committee with a statement that we have complied with relevant ethical requirements regarding independence, and communicate with them all relationships and other matters that may reasonably be thought to bear on our independence, and where applicable, actions taken to eliminate threats or safeguards applied.

From the matters communicated with the Board of Directors or its relevant committee, we determine those matters that were of most significance in the audit of the financial statements of the current period and are therefore the key audit matters. We describe these matters in our auditor's report, unless law or regulation precludes public disclosure about the matter or when, in extremely rare circumstances, we determine that a matter should not be communicated in our report because the adverse consequences of doing so would reasonably be expected to outweigh the public interest benefits of such communication.

Report on Other Legal and Regulatory Requirements

In accordance with article 728a para. 1 item 3 CO and the Swiss Auditing Standard 890, we confirm that an internal control system exists, which has been designed for the preparation of financial statements according to the instructions of the Board of Directors.

We further confirm that the proposed appropriation of available earnings complies with Swiss law and the company's articles of incorporation. We recommend that the financial statements submitted to you be approved.

KPMG AG

Kurt Stocker Licensed Audit Expert Auditor in Charge David Grass Licensed Audit Expert

St. Gallen, 9 March 2022

KPMG AG, Bogenstrasse 7, CH-9001 St. Gallen

© 2022 KPMG AG, a Swiss corporation, is a subsidiary of KPMG Holding AG, which is a member of the KPMG global organization of independent member firms affiliated with KPMG International Limited, a private English company limited by guarantee. All rights reserved.

ADDRESSES

HEAD OFFICE

Cicor Technologies Ltd. Route de l'Europe 8 2017 Boudry Switzerland info@cicor.com

CONTACT

Cicor Management AG Gebenloostrasse 15 9552 Bronschhofen Switzerland

Phone +41 71 913 73 00 info@cicor.com www.cicor.com

ELECTRONIC MANU-FACTURING SERVICES

Swisstronics Contract Manufacturing AG Gebenloostrasse 15 9552 Bronschhofen Switzerland Phone +4171 913 73 73

S.C. Systronics S.R.L. Str III — Zona Industriala Arad Vest, Nr. 14 310580 Arad Romania Phone +40 257 285 944

Axis Electronics Ltd.
Bedford Heights
Manton Lane
MK41 7NY Bedford
United Kingdom
Phone +44 1234 342932

Heidestrasse 70 01454 Radeberg Germany Phone +49 3528 4199-0

RHe Microsystems GmbH

Cicor Asia Pte Ltd. 7 North Coast Avenue, #03-66/67/68/69, Singapore 737664 Singapore Phone +65 6546 16 60

PT Cicor Panatec Batamindo Industrial Park, Lot 322–324 Jalan Beringin, Muka Kuning Batam 29433 Indonesia Phone +62 770 61 22 33

Cicor Anam Ltd. 15 VSIP Street 4 Thuan An City Binh Duong Province Vietnam Phone +84 274 375 66 23

Suzhou Cicor Technology Co. Ltd. EPZ No. 11 Building No. 666 Jianlin Road SND-EPZ Sub-industrial Park Suzhou, China 215151 Phone +86 512 6667 2013

ADVANCED SUBSTRATES

Cicorel SA Route de l'Europe 8 2017 Boudry Switzerland Phone +41 32 843 05 00

Cicor Americas Ltd. 185 Alewife Brook Parkway, Suite #210 Cambridge, MA 02138 USA Phone +1 617 576 2005

Reinhardt Microtech GmbH Sedanstrasse 14 89077 Ulm Germany Phone +49 731 9858 8413

Reinhardt Microtech AG Aeulistrasse 10 7323 Wangs Switzerland Phone +41 81 720 04 56

Published byCicor Technologies Ltd.

Realization medienwerkstatt ag, Sulgen

Sustainability Reporting Sustainserv GmbH, Zurich

Photos Cicor Technologies Ltd.

This annual report is published in German and English as a print and online version. The print and online German version are binding. © Cicor Technologies Ltd., March 2022





